





Quarterly Work Plan and Financial Update

Period Ending December 31, 2022

2nd Quarter Financial Report FY 2022/2023

(this page intentionally left blank)

Introduction

The Santa Clara Valley Open Space Authority (the Authority) is committed to being an open and transparent government agency. Transparency promotes accountability and provides information for members of the public about what the Authority is doing. The Authority also strives to utilize revenue and income in the most efficient and effective manner possible, consistent with serving the public interest and in accordance with existing law, to achieve its mission, vision, and goals laid out in the Measure Q and Measure T Expenditure Plans, the Santa Clara Valley Greenprint, and District 1 Assessment's 5 Year Plan.

To that end, the Authority releases a <u>Budget and Annual Work Plan</u> each fiscal year to serve as a guiding document to responsibly fund priority projects and initiatives. The document summarizes the budget for general operations and the projects and initiatives the Authority will pursue and dedicate funds and/or extensive staff time during the fiscal year.

The Annual Work Plan declares the milestones expected to be completed by the end of the fiscal year and the estimated budget (excluding staff costs) required to achieve stated milestones. The Work Plan Status Update Dashboard (the Dashboard) provides a snapshot of the statuses of those milestones. The dashboard summarizes the number of projects at each status stage, how much of the budget is expended for the projects, and a summary of how much progress has been made by the end of the reporting period.

The Quarterly Financial Report (the Report) provides a snapshot on the status of the Authority's financials. The Report summarizes the *Profit and Loss Statement*, which lists the revenues received and expenditures incurred year-to-date, and the *Balance Sheet*, which presents the Authority's total assets, liabilities, and fund balances at the end of the reporting period. The Report also provides: (1) a snapshot of the Authority's revenues and expenditures year-to-date; (2) a summary of new acquisitions and overall capital assets value; (3) current fund balances and projected cash flow; and (4) monthly reports for the agency's investments managed by Chandler Asset Management during the reported period.

Quarterly Highlights

The Authority's 2nd Quarter is from October 1, 2022 to December 31, 2022. In this specific period, the Authority:

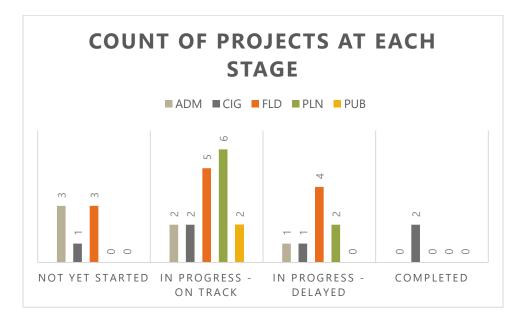
- Board of Directors voted unanimously to include a Chochenyo translation of "Coyote Ridge" alongside the current preserve name, officially renaming the preserve to Máyyan 'Ooyákma – Coyote Ridge Open Space Preserve.
- Launched the 2022-2023 Urban Grant Program.
- Celebrated the addition of 80 acres to Croy Redwoods Preserve with a generous property donation from the Bay Family.
- Invested the last tranche of the agency's idle reserve funds.

Work Plan Status Dashboard

The complete dashboard of each project's progress and milestones can be found in Attachment 1.

Project Status

The following chart summarizes each department's count of projects at each status stage.



There is a total of 36 approved projects on the Authority's Annual Work Plan for Fiscal Year 2022/2023. By the end of the second quarter, two (2) projects were cancelled; only 34 projects will be tracked for the remainder of the fiscal year.

As of December 31, 2022, initiated projects led by the Administrative Operations (ADM), Conservation Initiatives & Grants (CIG), Field Operations (FLD), Planning (PLN), and Public Affairs (PUB) departments were mostly on track. Due to a staff departure within the FLD department, most natural resources-related projects are moving slower than anticipated.

Project Budgets

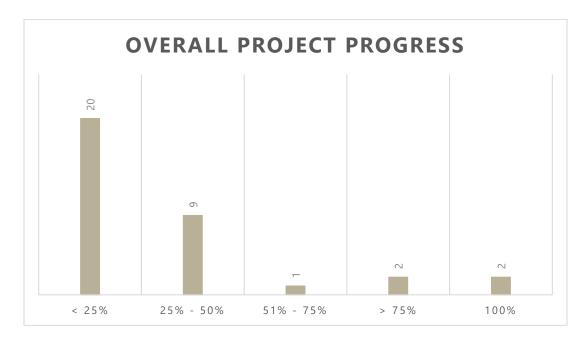
The following table summarizes each department's consumption of the project budgets (excluding staff costs) over time.

Department	QTR1	QTR2	2 QTR3			R4
ADM	\$149	\$-	\$	-	\$	-
CIG	\$6,181	\$9,894	\$	-	\$	-
FLD	\$132,711	\$130,124	\$	-	\$	-
PLN	\$196,949	\$1,321,117	\$	-	\$	-
PUB	\$-	\$2,487	\$	-	\$	-

The total project budget approved in Fiscal Year 2022/2023 is \$10,518,000. As of December 31 2022, the Authority expended \$1,799,610, or approximately 17% of the total budget for all approved projects.

Project Status

The following chart summarizes the number of projects at each progress range by the end of the reporting period.



The majority of the projects are reporting milestones less than 25% completed. By September 30, 2022, the milestones for two (2) projects were completed.

Cancelled Projects

The following project(s) have been cancelled:

Project Name	Reason				
Succession and Sustainability Plan	Scope of work is being completed across various departments' programmatic work.				
Environmental Training Center at Gavilan College	Feasibility determined; will not move forward at this time.				

Profit & Loss Budget vs Actual

A Profit & Loss Statement is a financial statement that summarizes an agency's revenues and expenses incurred year-to-date. This Profit & Loss Statement (Attachment 2) shows the total amount of revenues and expenses the Authority has received and expended from July 1, 2022 to December 31, 2022.

Revenue

The Open Space Authority has two revenue Funds: the District 1 Assessment and the Measure T Parcel Tax. Deposits are received and deposited into these two Funds in January and June of each fiscal year.

Additionally, through agreements with the other organizations and agencies, the Authority provides contract land management services on lands adjoining Authority property. Staff time and expenses are incurred and first paid for by the Authority, and invoices are later sent to other organizations and agencies on a quarterly basis for reimbursement.

District 1 Assessment – As of December 31, 2022, the Authority has not received any deposits.

TOTAL REVENUE

Revenue Category	Actual
Benefit Assessments and Parcel Taxes	-
Interest Income	1,095,470
Grant Income	105,644
Donations	285
Land Use Income	26,750
Land Management Income	32,282
Other Income	3,932
TOTAL	1,264,363

Measure T Parcel Tax – As of December 31, 2022, the Authority has not received any deposits. **Land Management Income** – As of December 31, 2022, the Authority has been reimbursed \$32,282 for land management services.

Grants and Other Income

The Authority's other sources of income come from interest income, grants received from other agencies and organizations, and other income such as donations and lease income.

Interest – The Authority's fund balances are held at the Santa Clara County Investment Pool. By the end of the 2nd Quarter, the Authority earned \$86,223 in interest income and recorded fair market value adjustments in the amount of \$1,009,247.

Grants – The Open Space Authority strives to leverage its own funds with grants and partnerships. Grant income is reported on the Profit & Loss Statement when the Authority has met the grantor's eligibility requirements, either by expending staff time or completing the milestones and/or deliverables set in the grant agreement(s) and has invoiced the grantor for reimbursement. By the 2nd Quarter, the Authority recognized \$105,644 in grant income.

Donations –The Authority accepts unsolicited donations. \$285 has been recorded year-to-date. **Leases and Permits** – The Authority also receives income from leases and permit fees for special uses of Authority property. A total of \$26,750 has been received from grazing leases, permit fees, and agricultural leases by December 31 2022.

Expenditures

As of December 31, 2022, the Authority has expended \$6,812,996. A breakdown of the expenses is shown below.

Expense Category	Actual	Budget	Percentage of Budget Spent		
Payroll	2,442,845	6,130,908	40%		
Benefits & Employee Expenses	844,527	2,116,475	40%		
Travel and Expenses	33,014	64,497	51%		
Supplies and Consumables	203,411	541,800	38%		
Outside Services	1,993,283	9,341,735	21%		
Other Services and Expenses	319,831	2,552,135	13%		
Equipment and Maintenance	411,338	794,750	52%		
Facilities and Utilities	126,624	749,364	17%		
Memberships and Library	38,770	63,924	61%		
Fee Titles and Conservation Easements	3,000	1,853,000	0%		
OSA Grant Programs	396,353	500,000	79%		
TOTAL	6,812,996	24,708,588	28%		

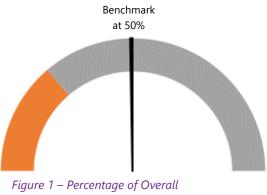
Table 1 – Summary of Actual versus Budgeted Expenses, by Category

At A Glance Benchmark

The Authority utilizes a benchmark system measuring the year in quarters to track and estimate expected average spending, and is calculated as follows:

Estimated of Budget Expended
25%, or approximately \$6,177,147
50%, or approximately \$12,354,294
75%, or approximately \$18,531,441
100%, or approximately \$24,708,588

Table 2 – Benchmark System for Estimating Budget Expended



Budget Expended to Date

It was estimated that the Authority would exhaust 50%, or \$12,354,294, of its approved budget for Fiscal Year 2022/2023 by the end of the 2nd Quarter. The benchmark for the 2nd Quarter is shown by the black tick mark.

By December 31, 2022, the Authority spent \$6,812,996, or approximately 28% of its annual budget, as shown in orange in Figure 1.

Balance Sheet

A balance sheet is a statement of an agency's total assets, liabilities, and equity from the beginning of time up to a particular point in time. The Balance Sheet (Attachment 3) for the Authority includes reporting for Total Assets, Total Liabilities, and Total Equity as of December 31 2022.

Total Assets

Total assets refer to everything the Authority owns, including cash, land, buildings, vehicles, and furniture, or has claims to, such as interest accrued but not yet deposited into the bank, land mitigation income not yet received, or deposits held by vendors.

As of December 31, 2022, the Authority's total current assets and fixed assets amount to over \$160 million.

The Authority's **current assets**, assets that can be liquidated into cash typically within a year, amount to approximately \$32.5 million.

Long-term investments are assets that the agency intends to hold for more than a year. The balance represents the agency's investments, including stocks, bonds, and cash.

Assets that are purchased for long-term use and are not

TOTAL ASSETS

Total Assets Balance as of December 31, 2022

Long Term Investments 13,707,	4,726,781 13,707,797 114,439,399 160,722,728		
Measure T Fund1,371,7Measure Q Fund14,887,3Capital Reserve Fund1,832,7Grants4,726,7	399		
Measure T Fund1,371,7Measure Q Fund14,887,5Capital Reserve Fund1,832,7	797		
Measure T Fund1,371,7Measure Q Fund14,887,5	781		
Measure T Fund 1,371,7	268		
	385		
District 1 Fund 9,757,3	719		
	379		
Current Assets 32,575,5	532		

likely to be converted quickly into cash, such as land, buildings, and equipment are considered **fixed assets**. Fixed assets are recorded in the Authority's capital assets schedule at the price at which the Authority procured the asset. Depreciation is calculated using the straight-line method, and the estimated useful life is determined based on the type of asset. Each year, an asset loses value by the accumulated depreciation.

Land is a nondepreciating asset and does not lose value. However, the Authority does not mark its land acquisitions to market value; therefore, the Authority's acquisitions also do not appreciate over time.

Total fixed assets value for the Authority as of December 31, 2022 is \$114,439,399, net of depreciation, and is summarized in Table 3.

Asset Category	Book Value	Accumulated Depreciation Net Valu				
Land	102,880,498	-	102,880,498			
Construction in Progress	2,827,208	-	2,827,208			
Land Improvements	4,716,330	(2,260,880.00)	2,455,450			
Buildings	7,145,934	(1,126,532.00)	6,019,402			
Furniture, Fixtures, and Equipment	179,447	(142,361.00)	37,086			
Vehicles	902,150	(682,395.00)	219,755			
TOTAL ASSETS	118,651,567	(4,212,168)	114,439,399			

Table 3 – Summary of Total Capital Assets

Total Liabilities

Total liabilities refer to financial commitments of the Authority. This includes bills received but not yet paid, payroll accrued since the previous payday, grant monies received, and the Authority's 20% Funding Program allocations not yet disbursed to the respective jurisdictions. The Authority does not hold any short-term or long-term debt or issue any bonds.

As of December 31, 2022, the Authority's total current and long-term liability amount slightly over \$7.6 million.

Current liabilities are bills and commitments that are due to vendors within twelve months. Examples include credit card bills, use tax payable to state, and accrued payroll.

The Authority's sole long-term liability is the District 1's 20% Funding Program.

20% Funding Program

The 5 Year Plan guidelines require a portion of capital expenditures be set aside to fund an urban open space grant program, referred to as the 20% Funding Program. The objective of the 20% Funding Program is for participating jurisdictions to acquire and develop open space lands within their own jurisdictions.

Allocations to the 20% Funding Program are calculated at the end of each fiscal year based on actual capital fund expenditures from District 1. The allocation is set aside in the liability account on the Authority's balance sheet and not made available for the agency's operating and capital expenditures.

A participating jurisdiction with an urban open space project can apply for withdrawal of funds with approval of the Authority's Governing Board of Directors. Once the Board awards the funding for the urban open space project, the amount is earmarked. The *award* is managed by the Authority's Grant Administrator.

Up to this point, no monies have left the Authority's cash accounts. Once a jurisdiction starts to incur costs for the project and submits invoices for reimbursement, cash outflow occurs when the Authority makes a *disbursement* to reimburse the jurisdiction.

Since the inception of the Program, the Authority has allocated more than \$11 million to the 20% Funding Program, and invested more than \$9.1 million in urban open space through this grant program.

As of December 31, 2022, the ending balance of \$2,023,831 is currently unawarded.

Jurisdiction	Allocations	Disbursements	Balance	
Campbell	410,371	(363,650)	46,721	
Milpitas	554,643	(356,837)	197,806	
Morgan Hill	222,443	(184,000)	38,443	
San Jose	8,206,176	(6,861,946)	1,344,230	
Santa Clara	993,299	(937,953)	55,346	
Unincorporated County of Santa Clara	791,285	(450,000)	341,285	
	11,178,217	(9,154,386)	2,023,831	

 Table 4 – Summary of District 1 20% Funding Program Balances

2nd Quarter Financial Report FY 2022/2023

Total Equity

Total equity is total assets minus total liabilities. It represents the net value of the Authority after all liabilities are resolved.

As of December 31, 2022, the Authority's total equity is over \$153 million. The Authority's equity mainly comprises of its fund balances and capital assets.

The Authority can use the fund balances, except for the Urban Grant Program balance, which is restricted, to support its own projects and initiatives.

Urban Grant Program

As outlined in the Measure Q and Measure T Expenditure Plans,

the Urban Grant Program provides grants to cities, the County, schools and non-profit organizations on a competitive basis for urban open space projects within the Authority's jurisdiction.

At the end of each fiscal year, the Authority can allocate up to 25 percent of the Measure T Parcel Tax revenue received. The allocation amount is earmarked as restricted funds and can only be made available for the competitive grant cycles.

Individual projects are subject to approval by the Authority's Governing Board of Directors. Once approved, the awarded grant is managed by the Authority's Grants Administrator.

At the end of the prior fiscal year, the Authority allocated an additional \$500,000 to the Urban Grant Program to fund future grant solicitations.

TOTAL EQUITY

153,113,313
7,609,415
160,722,728

Total Equity as of December 31, 2022

Unrestricted Cash	30,883,843
Restricted Cash	7,790,071
Capital Assets	114,439,399
TOTAL EQUITY	153,113,313

As of December 31, 2022, the Authority has disbursed over \$1.8 million to existing grantees.

Grantee	Balance Remaining
Latinos United for a New America (LUNA)	250,000.00
The Regents of the University of California / UCCE Santa Clara County	48,932.38
The Santa Clara County Food System Alliance	2,532.62
Keep Coyote Creek Beautiful	14,235.21
City of Morgan Hill P-39	100,000.00
Sacred Heart Community Service	3,990.00
Santa Clara Unified School District	31,750.00
Veggielution	91,199.38
Santa Clara Valley Audubon Society	70,337.13
Bay Area Older Adults	44,151.89
Guadalupe River Park Conservancy	112,341.44
Santa Clara County Public Health Department	91,607.76
San Jose State University Research Foundation	112,363.05
Silicon Valley Bicycle Coalition	28,770.00
San Francisco Bay Bird Observatory	37,248.49
TOTAL	1,039,459.35

Table 5 – Summary of Measure Q Urban Open Space Grant Program Balances

Cash Flow and Projected Available Cash Balances

The Authority has two major revenue sources (District 1 Assessment and Measure T Parcel Tax) and receives deposits into its investment accounts twice a year; once in January and the remainder in June of each fiscal year.

In addition to incoming revenue, the Authority has a carryover balance in the Measure Q fund.

The following graph illustrates the monthly ending balances for District 1 Assessment, Measure Q Parcel Tax and Measure T Parcel Tax investment accounts held at the Santa Clara County Investment Pool. Past account balances are shown in **gray**, and the current quarter's ending balances are highlighted in **green**. Projected account balances are estimated based on the average open balances of current contracts, non-discretionary operational expenses, and other foreseen outflows. Estimated projections are presented with translucent gray bars with dashed lines.

As shown in Figure 2, the Authority's projected ending account balances at the end of Fourth Quarter is estimated to be around \$20,801,617.

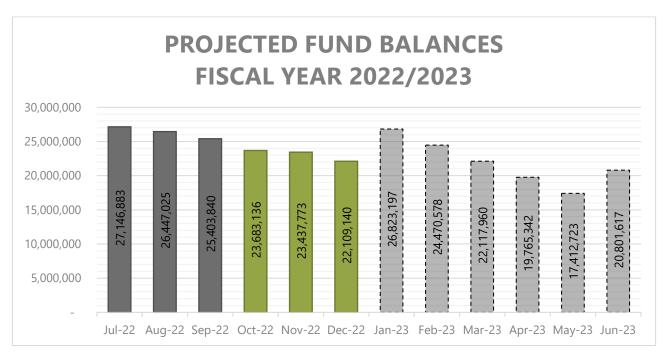


Figure 2 – Projected Monthly Ending Account Balances

Investment Portfolio Summary

In accordance with the Authority's Investment Policy, the attached monthly reports (Attachment 4) for the 2nd quarter of Fiscal Year 2022/2023 have been prepared on the agency's cash and investments managed by Chandler Asset Management (Chandler). The total market value of the investment portfolio managed by Chandler as of December 31, 2022, was \$13,707,797.

As of December 31, 2022, the Authority's investment portfolio is mainly comprised of US Treasury notes (33.6%), agency-issued notes (30.1%), and corporate notes (23.2%)

For the second quarter, Chandler charged a total of \$2,360.86 in management fees.

More details regarding the Authority's investment portfolio may be found in the monthly account statements provided by Chandler.

Portfolio Hightlights

Average Maturity

The maturity date refers to the date when an investment, such as a certificate of deposit (CD) or bond, becomes due and is repaid to the agency. At that point, the investment stops paying interest and the agency can redeem accumulated interest and the capital without penalty. Based on the guidelines outlined in the Authority's Investment Policy stating that the maximum maturity does not exceed five (5) years for most securities, Chandler manages a portfolio of securities with maturity dates hovering around the three (3) years' mark.

Average Coupon

The coupon rate is the annual amount of interest that the agency will receive as long as the Authority owns the bond. The yearly amount of interest that will be paid is calculated on the face or par value of the security. As of December 31, 2022, the average coupon rate of the agency's investment portfolio is 2.23%, up from 1.22% in the past quarter.

Average Purchase Yield to Maturity

Yield to Maturity (YTM) is the percentage rate of return for a bond assuming that the agency holds the asset until its maturity date. It is the sum of all of its remaining coupon payments. A bond's yield to maturity rises or falls depending on its market value and how many payments remain to be made. As of December 31, 2022, the Authority's investment portfolio's average purchase YTM is 3.05%, up from 1.84%. This rate is higher than the average coupon rate because the agency purchased the bonds at a discount.

Average S&P/Moody Rating

In investment, the credit rating represents the credit worthiness of corporate or government bonds. The ratings are published by credit rating agencies and used by investment professionals to assess the likelihood the debt will be repaid. According to the guidelines outlined in the Authority's Investment Policy stating that most of the types of securities purchased are rated in a rating category of "A" or its equivalent or better, the current portfolio's average S&P/Moody rating is AA/Aa2. This rating is described as a high grade investment-grade security in which an obligor has very strong capacity to meet its financial commitments. It differs from the highest-rated obligors only to a small degree.

Market Value

A bond's market value is the price at which the Authority could sell the bond to another investor in the market prior to the bond's maturity date. The market value price is mainly determined by current interest rates, and in a normally functioning market, the bond will be worth a little bit less or a little bit more than par value prior to maturity.

In theory, if an investment-grade bond from an issuer was purchased at par value in a low interest rate environment and rates are rising, the bond will be worth less than par to any potential buyer. This is because anyone buying it would need the agency to lower the price to make up for the higher interest rate they could now get on a newly issued bond. If the Authority held the bond until maturity, the agency will get the par value, but if the agency needed to liquidate the securities today, the Authority would have to take less than par value. The opposite is also true.

Therefore, while the agency's portfolio shows an average YTM as high as 3.05%, the market value of the portfolio shows an unrealized loss of \$113,036 due to increasing rates.

Priority	Dept Lead	Project Manager	Project ID	Project Name	Project Description	Proj Target Proj Target Start Date End Date	Multi-Year Project?	Fiscal Year Scope of Work	APPROVED FY22/23 Project Budget		Vilestone Status	FY Sco	pe Completion	Comments
3	FLD	A Hebert	P-000014	Fuels Management Plan	Develop a wildlands fuel management policy and plan that will define fuel management goals and objectives, identify and prioritize fuel reduction treatments, and describe methods that reduce wildfire risk and achieve natural resource goals across Authority lands.		~	Finalize darft fuel treatment plan Initiate public outreach Create web story map and web page Seek Board adoption of policy and plan Finalize environmental review	80,000	• • •	In Progress - Delayed Not Yet Started Not Yet Started Not Yet Started Not Yet Started	10%		
3	CIG	L Kwong	P-000019	Priority Land Acquisitions	Work under this project includes protection of land in the Conservation Focus Areas as outlined in the Santa Clara Valley Greenprint through purchase of fee title, conservation easement, or other real property interest. Prior to pursuing protection of a property, scope of work includes conducting preliminary due diligence, engaging with willing sellers, and performing early analysis of site/local resources and internal evaluation to determine if a potential acquisition meets the Authority's criteria for purchase. Due to the confidential nature of ongoing negotiations, property names, property owner(s) information, and other details are withheld.		~	Initiate transfer of Laguna Seca parcels from POST to AuthoritySeek funding to facilitate the future transfer of North and Mid-Coyote Valley properties from POST to the AuthorityContinue to engage landowners and collaborate with partners on critically important acquisitionsContinue to follow up with landowners who are interested in selling their propertiesSubmit application to Sustainable Agricultural Lands Conservation Program in September 2022	1,915,000*	• • • • • • • • •	In Progress - On Track In Progress - On Track In Progress - On Track In Progress - On Track Completed	25%		Transfer of Laguna Seca and seeking funding for Coyote Valley Properties is now under P- 249 - Coyote Valley Acquisitions
5	CIG	M Freeman	P-00026	Santa Clara Valley Agricultural Plan	The Santa Clara Valley Agricultural Plan is a regional conservation effort led by Santa Clara County and the Santa Clara Valley Open Space Authority to protect Southern Santa Clara County's important farms and rangelands to mitigate future effects of climate change and support economic viability of agriculture. Funded in part by a Sustainable Agricultural Lands Conservation planning grant, this phase of the project will result in a report outlining strategy, funding, and administrative structure recommendations to advance agricultural conservation in the Santa Clara Valley.		~	Develop a strategy for prioritizing lands to target for preservation Develop a funding strategy for an effective agricultural preservation program by evaluating potential program funding mechanisms and estimating potential fund generation Develop an administrative structure for implementing an Agricultural Conservation Easement program and other preservation tools	10,000	 ✓ ✓ 	Completed Completed Completed	100%		Completed. County has submitted SALC-funded report to the Department of Conservation. The Authority will pivot this project towards continuing to refine our Agricultural Program.
4	PLN	L Shellhammer	P-000028	Coyote Ridge Open Space Preserve Public Access	Planning, permitting, environmental compliance and design for public access improvements to include a parking area at Malech Road, interpretive and education stations and opening of the first segment of the Bay Area Ridge Trail for guided access. Anticipated to be complete for for public use by 2022.	4/1/23	1	Complete interpretive planning and design Issue Request for Bids for project construction Board approval of general construction contract for project Complete Malech Road staging area project construction	3,470,000*	✓ ✓ ✓	Completed Completed Completed In Progress - On Track	75%		Preserve construction underway with anticipated completion in Spring 2023. Planning for preserve opening and operations commenced.
4	PLN	L Shellhammer	P-000032	Coyote Valley Oper Space Preserve Improved North Meadow Public Access	Provide an ADA accessible trail and public amenity areas along the Heart's Delight Trail in the North Meadow. Anticipated to be complete for public use by 2021.	4/1/24	1	Complete project permitting Complete CEQA Complete construction documents	350,000*	•	Not Yet Started In Progress - On Track In Progress - On Track	15%		Phase 2 archeological suveys complete. CEQA Initial Study underway.
4	PLN	L Shellhammer	P-000035	Coyote Valley Oper Space Preserve Equestrian Lot Improvements	Resolve seasonal drainage issues at Coyote Valley Open Space Preserve's equestrian parking lot surfacing to ensure year-round access for visitors.			Submit CEQA Contract for equipment work Purchase materials Remove and replace the top 12" of material within the equestrian lot footprint	50,000	•	In Progress - Delayed In Progress - Delayed In Progress - Delayed In Progress - Delayed	5%		Project delayed due to materials price increases.
4	PLN	L Shellhammer	P-000036	Rancho Cañada del Oro Llagas Creek Bridge and Day Use Area	day-use-area accessed via a pedestrian bridge crossing over	11/1/23	~	Finalize construction documents Complete project permitting Issue Request for Bids for project construction Board approval of general construction contract for project	900,000*	•	In Progress - On Track In Progress - On Track Not Yet Started Not Yet Started	50%		City of San Jose permitting complete. RWQCB and CDFW permitting underway. CEQA Initial Study to be released for public review early 2023.
4	PUB	C Graham	P-000052	Language Access Plan	Develop a plan to translate key digital and print materials and obtain translation services. Materials may include maps, interpretation materials, signage, job descriptions and similar materials. Scoping would include identifying opportunities for supporting the community beyond one-time translation projects (I.e. responding to inquiries in other languages) and what software or other services might be needed.		~	Contract with consultant to assist with a needs assessment and provide recommendations/suggestions for coordination and training, policies and procedures Compile summary and recommendations for obtaining language services providers Provide recommendations for ongoing assessment and accountability Prioritize document translations	40,000	• • • •	In Progress - On Track Completed In Progress - On Track Not Yet Started	10%		
3	PLN	L Shellhammer	P-000121	Capital Improvement Projects Plan	The 5-Year CIP Plan will identify significant priority projects that will be implemented by phases in annual work plans and budgets; the Plan identified project funding source and amounts; and the Plan will be updated annually to reflect new priorities and funding opportunities		~	Complete list of natural resources, operations, and public access capital improvement projects Develop prioritization and ranking system for capital improvement projects Develop list of capital project priroities as well as associated timelines and budgets	50,000	•	In Progress - On Track In Progress - On Track In Progress - On Track	25%		

Priority	Dept Lead Project Manager	Project ID	Project Name	Project Description		lti-Year oject?	Fiscal Year Scope of Work	APPROVED FY22/23 Project Budget		Milestone Status	FY Sco	pe Completion	Comments
			Coyote Ridge Oper Space Preserve	and maintaining habitat for native grassiand species and other			Drill new well(s)		~	Completed			
3	FLD A Hebert	P-000158	Grazing and Habita Improvements	threatened species such as the Bay checkerspot butterfly. This project is funded by the Central Valley Project Conservation Program and Central Valley Project Improvement Act Habitat Restoration Program, the Valley Habitat Agency (VHA), VTA, and SCVWD, and is being implemented in partnership with the VHA. This project will support grazing efforts and enhance 45 acres of wetlands, riparian corridors, and adjacent upland habitat by installing exclusion fencing, replacement of aging pasture and boundary fences, and installing/replacing springs and troughs.		v -	Submit final project report	175,000*	•	In Progress - On Track	95%		
				To expand Coyote Ridge Open Space Preserve by purchasing 1,526 acres of the former United Technologies Corporation			Develop conceptual public access plan for conservation easement			Not Yet Started			
				property, now known as "East Coyote Ridge" from the Santa Clara Valley Habitat Agency (VHA), subject to a conservation easement (CE) held by the Habitat Agency for enrollment into		-	Negotiate and draft CE; submit to Wildlife agencies for review		•	Not Yet Started			Staff will begin working on
3	CIG L Kwong	P-000199	East Coyote Ridge Acquisition				Resource management to develop a light version of a management plan to determine roles, responsibilities, and management goals to inform a funding agreement while CE is under review	10,000	•	Not Yet Started			transferring East Coyote Ridge after completing the transfer of Tilton Ranch.
				by the Authority and a conservation easement retained by the Habitat Agency.			Prepare documents for transfer to the Authority, including transfer of leases, developing necessary agreements, opening escrow	•		Not Yet Started			
				Tilton Ranch totals ~1,861 acres and spans from Coyote Valley Open Space Preserve to just north of the Morgan Hill city limits. After many years of negotiations between the former owner and the Authority in partnership with the Valley Habitat Agency, the			Conservation easement will be under review by Wildlife agencies at the beginning of FY22/23. Work with the Habitat Agency and Wildlife agencies to get to approval of CE			In Progress - Delayed			
3	CIG L Kwong	P-000203	Tilton Ranch Acquisition	Valley Habitat Agency purchased Tilton Ranch in October 2020. Through a funding agreement, the Authority contributed \$1,379,090, plus \$1,000,000 in grant funds from the Metropolitan Transportation Commission's Priority Conservation Area Program towards the acquisition of the main Tilton Ranch.		✓	Prepare property documents for transfer to the Authority, including transfer of leases, determining the cost of grazing infrastructure, developing necessary agreements, opening escrow	125,000	•	Not Yet Started	25%		Negotiation of the conservation easement took longer than anticipated and was still in progress as of the end of Q1.
				The aim of this project is to transfer fee title of Tilton Ranch to the Authority with a conservation easement to be retained by the Habitat Agency so that it can be enrolled into the Santa Clara Valley Habitat Conservation Plan's Reserve system.			Resource management to develop a light version of a management plan to determine roles, responsibilities, and management goals to inform a funding agreement	•	Not Yet Started				
			Blair Ranch Pond	Enhance and restore at-risk breeding pond habitats to protect		-	Award of contract for contractor		•	In Progress - Delayed			
3	FLD A Hebert	P-000227	Habitat Enhancement	California red-legged frogs and enhance climate resiliency at Rancho Cañada del Oro Open Space Preserve		\checkmark	Complete first year of monitoring and reporting Receive permits	470,000*		In Progress - Delayed In Progress - Delayed	5%	1	
			Lindicement				Start construction/restoration of three ponds			In Progress - Delayed			Elements of Phase 2 are in
							Complete key components of the Site Inventory and Assessment phase of the project (Phase 2)			In Progress - Delayed			progress (wildlife surveys, groundwater data collection).
							Initiate and substantially complete "Preliminary Visioning" phase of the project (Phase 3); including working drafts of graphic representations of potential restoration/use scenarios		•	Not Yet Started			The scope/budget for the majority of Phase 2 is currently being refined by consultant team and work will be authorized early
			Coyote Valley	A master vision plan for Authority and partner-owned conservation lands in Coyote Valley as implementation to the			Initiate work order development (including scope/schedule/budget) for Vision Refinement and Concept Alternatives phase of the project (Phase 4)			Not Yet Started		_	in 2023. Preliminary visioning (phase 3) is now scheduled to take place from spring 2023 through fall 2023. Work order
4	PLN N Perry	P-000250	Conservation Areas Master Plan	s 2017 Coyote Valley Landscape Linkage Report. The plan will set forth landscape scale strategies and site-specific implementation actions for integrating multi-benefit values and features with the			Coordinate with POST on scoping feasibility study and conceptual design of wildlife crossing infrastructure	2,025,000*		In Progress - On Track	25%		development for phase 4 will take place in the same time frame. Staff is coordinating with
			goal of long-term conservation and ecological restoration.			Coordinate with City of San Jose on scoping and identifying potential funding sources for land use/economic development study of Monterey Road corridor			In Progress - On Track			POST on the wildlife crossing feasability study and City of San Jose on its Monterey Road land	
							Building off initial engagement work and in keeping with DEI goals, conduct TBD community engagement outlined in the project's Community Enagement Plan, either in-person or virtually, as conditions allow		•	In Progress - On Track			use study. Public engagement related working is on-going. Technical Advisory Group
							Convene, manage, and coordinate with CVCAMP Technical Advisory Groups, as needed			In Progress - Delayed			formation is still in progress to allow more time to refine the group's roster composition

Priority	Dept Lead	Project Manager	Project ID	Project Name	Project Description	Proj Target Start Date	Proj Target Multi-Year End Date Project?	Fiscal Year Scope of Work	APPROVED FY22/23 Project Budget	Milestone Status	FY Sco	pe Completion	Comments				
					Restore stream habitat by reshaping stream bank, removing			Receive permits		In Progress - On Track							
			D 000054	Pajaro River	invasive species, and planting climate-smart riparian species along .75-mile of the Pajaro River on the Pajaro River Agricultural Preserve South Property to benefit wildlife habitat and water			Implement community-based restoration plantings		In Progress - On Track	50/						
3	FLD	D Mauk	P-000251	Riparian Restoration Projec	t quality. Partner with Point Blue Conservation Science's Students and Teachers Restoring a Watershed (STRAW) program to provide outdoor environmental education opportunities for		V	Complete construction of bank improvements	- 37,000	In Progress - Delayed	5%						
					school kids.			Record conservation easement over the property		In Progress - Delayed							
								Procure EV chargers to replace failed chargers		Completed							
1	ADM	E Loretto	P-000257	33 Las Colinas Facilities Maintenance and	Maintain the integrity, ensure the life span, and improve the environmental impact of the Authority's headquarters facilities at 33 Las Colinas through regular assessments, maintenance,			Install EV chargers in area accessible to Authority fleet vehicles, staff commuters, and Authority visitors	40,000	In Progress - On Track	80%		Chargers have been purchased and electrical prep work has been completed. Next action is				
				Improvements	repairs and replacements as needed.			Produce and publish written documentation to educate staff and charger users		In Progress - On Track			completion of installation.				
					The Fisher Creek Riparian Habitat Restoration Project will expand a narrow riparian patch along 3,100 feet of Fisher Creek to a 50-			Submit final grant report		In Progress - On Track							
				Fisher Creek	foot riparian corridor, resulting in a 3.5-acre restoration project.			Conduct maintenance and monitoring		In Progress - On Track							
3	FLD	D Mauk	P-000269	Riparian Habitat Restoration (SEP-	Areas along the creek bank would be restored to willow- cottonwood habitat followed by upland species such as large seed grasses or berry bushes. The new 50-foot buffer would		√	Complete sign development	60,000*	In Progress - On Track	25%	-					
				funded)	provide water quality benefits to Fisher Creek by increasing the separation between active farmland and Fisher Creek, therefore			Install signage		In Progress - On Track							
					reducing sediment and pollutants from entering Fisher Creek.			Complete docent training		In Progress - On Track							
								Complete accessibility assessments of Authority facilities, programs, services,		In Progress - On Track							
				Americans with	Develop an ADA Transition Plan for Authority facilities, programs, and public outreach. Report will provide			and communications Complete Self-Evaluation surveys	-	In Progress - On Track							
4	PLN	J Hooper	P-000280	Disabilities Act	recommendations for phasing and implementation including		1	Develop outreach plan	90,000		15%						
				(ADA) Transition Plan	compliance with Architectural Barriers Act Accessibility			Conduct community outreach meetings	_	Not Yet Started							
					Guidelines.			Develop draft ADA Transition Plan	_	Not Yet Started							
					Maximize the available office workspaces and systems for future			Assess feasibility of outfitting crows nest in warehouse as workspace. If feasible move forward and make necessary modifications to support occupancy.		Not Yet Started							
1	1 ADM E Loretto	E Loretto	P-000281	Office Space and Resource Planning	Office Space and Office Space and Resource Planning evaluate best use of office space and ensure that workspaces meet the needs of staff.	k	✓	Engage consultants to complete planning, design, procurement, and installation of new furniture to make new workstations/workspaces	150,000	Not Yet Started	0%		Not scheduled to start yet.				
													Evaluate options for remote reporting locations for field-based staff and storing equipment. Recommend plan to ensure sufficient space, resources, and technology are available		Not Yet Started		
			5.000202	Grant Software	The Urban Grant Program uses grant management software to manage grant application submission, application review, and post-award payments and reporting. Due to a number of bugs			Create an application, review process, reimbursement, reporting, and other processes in the Wizehive system		Completed	1000/						
1	CIG	M Dreger	P-000282	Replacement	that have surfaced over time, as well as the need for increased capacity to accommodate a larger number of grants, the Authority is seeking an alternate software solution for the administration of the grant program.			Migrate Zoomgrants data into Wizehive	0	Completed	100%						
								Develop Scope of Work		In Progress - Delayed							
								Contract with Parking Reservation Company	_	In Progress - Delayed							
				Parking Reservatio	n Deploy a parking reservation system for the Open Space			Survey and data gathering	_	Not Yet Started							
3	FLD	D Neumann	P-000283	System	Authority's staging areas to reduce congestion and provide a quality experience for Preserve Visitors			Determine types of reservation systems for each preserve	25,000		5%						
					quality experience for Preserve visitors			Design reservation system	_	Not Yet Started							
								Beta testing Implementation	-	Not Yet Started Not Yet Started							
					The goal of the Spreckles Wetland Cleanup and Enhancement												
				Spreckles Wetland	Project is to enhance habitat within Spreckles Wetland through the removal of trash, debris and invasive plant species; to			Receive regulatory permits	_	In Progress - On Track	-						
3	FLD	D Mauk	P-000307	Enhancement Project	enhance habitat through modification of the culvert to allow for water to spread out more extensively and increase the size of, and variability in water depth within, the wetland; and to		1	Install weir	40,000*	In Progress - Delayed	5%	•					
			and variability in water depth within, the wetland; and to monitor the results of these enhancements on native flora and fauna.			Install fence		In Progress - Delayed	ed								
				Fisher Creek	Install a wildlife-friendly fence around a half-mile section of Fisher Creek to exclude cattle on both sides of the creek and			Initiate riparian plantings with school kids and community members		In Progress - On Track							
3	FLD	D Mauk	P-000308	Riparian Habitat Restoration (BEF- funded)	create a 50-foot wide protected riparian zone around Fisher Creek. Plant acron and willow cuttings along the creek to enhance habitat, provide cover for wildlife, and protect water		1	Construct riparian fencing	100,000*	Completed	25%						
				Tunueu)	quality. Conduct maintenance and monitoring. Include school and volunteer groups for environmental education.			Initiate maintenance and monitoring		Not Yet Started							

Priority	Dept Lead	Project Manager	Project ID	Project Name	Project Description	 Proj Target End Date	Multi-Year Project?	Fiscal Year Scope of Work	APPROVED FY22/23 Project Budget		Milestone Status	FY Sco	pe Completion	Comments
					Research new platform to act as a central hub of information and activity for the next 5 years of volunteer program growth and development. The current Volunteer Portal lacks the			Execute contract, manage the buildout of portal, train staff on use and upkeep. Staff to be trained include select field team members, field supervisors, resource technicians.	Duuger	•	In Progress - Delayed			Project is delayed at this time. Contract is ready for signing, per latest response from contract/legal team. Project is
1	FLD	G Comstock	P-000311	Volunteer Portal	functionalities to meet agency needs. The goal of the new platform is to provide a tool that houses resources, schedules events and allows signups, makes the coordination of programs			Execute rollout to volunteers as part of 2022 Volunteer Appreciation. Support Volunteer Education & Training Squad staff from public rollout through remainder of Year 1.	6,000		Not Yet Started	5%		delayed pending identification of technical expertise to ensure software connectivity to agency
					and volunteers easier, and has the capacity to help us tell the story of our work through custom metrics we determine and track.			Continue use, adoption, support for portal through spring 2023 events season Begin engagement with different departments around use of portal for their	_		Not Yet Started			CRM. Delay of project til summer 23 is possible. Solutions are being sought and status is
								own volunteer use			Not Yet Started			subject to update ASAP. 9/26/22
								Define key metrics for implementation of JEDIA intentions	-		In Progress - On Track			
								Create JEDIA training plan for staff, Board, and CAC	-		In Progress - On Track			
1	ADM	E Loretto	P-000313	Justice Equity Diversity Inclusior Access (JEDIA)	Implementation plan for the Authority's Justice, Equity, Diversity, Inclusion, and Access (JEDIA) commitments and intentions		√	Hold training sessions Create messaging, including website landing page, to share the Authority's JEDIA commitments with the public and talking points for staff, Board, and CAC	40,000	•	In Progress - On Track	5%	•	The 2022/2023 JEDIA Staff Working group has convened to begin making progress on these milestones.
								Develop an approach and process for incorporating DEI considerations into the agency's everyday work and projects			In Progress - On Track			
					The purpose of this project is to research, procure, and implement an asset management software to assist with			Determine whether the agency would need a computerized maintenance management system (CMMS) or an enterprise asset management (EAM) solution			Not Yet Started			
1	ADM	J Tien	P-000315	Asset Managemer and Maintenance Software	It maintaining public access facility work orders, tracking		✓	Produce an analysis summarizing the advantages and disadvantages of adopting an automated maintenance solution and a recommendation for AGM review	0	•	Not Yet Started			Not scheduled to start yet.
					increasing communication between office and field staff.			Release RFP			Not Yet Started			
								Award contract			Not Yet Started			
					The purpose of this project is to form a Team that will plan and then implement activities that will engage the Board with the			Form the Team with cross departmental representation Explore opportunities to promote dialogue between Directors and District CAC	_	•	In Progress - On Track			
				Deepening Public	public. This might be considered a pilot program that could be replicated to include improving the Citizens' Advisory Committee public engagement in a future fiscal year. Initial ideas for			Representatives Determine at least two activities that would support the purpose of the project, determine if outside training would be beneficial to incorporate	-	•	In Progress - On Track			This project feeds into the 30th
1	1 ADM K Guerra P-000316 Engagement with the Board of Directors engaging Directors include Town Hall meetings, "Take a Preserve Hike" with a District Director, and/or public 1 ADM K Guerra P-000316 Hike" with a District Director, and/or public 1 Board of Directors Board of Birectors Board of Birectors Hike" with a District Director, and/or public			Finalize planning of at least two activities, including the dates and exact logistics, secure any proposed training sources and/or contracts	10,000 -		In Progress - Delayed	10%	•	anniversary project and may be combined.				
					tie this project's expected outcomes with some of the Governance Foundations training already completed, in order to			Complete at least two activities	_		Not Yet Started			
					support the concepts of a Director's responsibility to their public, as presented in the CSDA good governance training.			Complete a summary of the project, including what worked, what challenges were met, and strategies for any ideas for improvements or expansion, etc.		•	Not Yet Started			
					This project aims to restructure the Authority's file server to make data more accessible to users and facilitate the overall organization. The current file server structure isolates			Determine the scope of work for a consultant, evaluate and select vendor		•	Not Yet Started			
				File Management	department folders onto their own drives which creates barriers when it comes to cross-departmental collaboration. Information is currently spread out making it difficult to locate data			Design file structure		•	Not Yet Started			
1	ADM	J Tien	P-000319	Restructuring	intuitively and forcing users to create large amounts of bookmarks within their file explorer to keep track of information. Access permissions will also be refined to keep the Authority's data integrity intact. An Authority file server guide will be created for onboarding and current staff for the purpose of			Document file structure guidelines	50,000 -	•	Not Yet Started			Not scheduled to start yet.
					training users on file management best practices and file naming conventions.			Establish document file naming guidelines and document them		•	Not Yet Started			
4	PLN	J Hooper	P-000324	Rancho Cañada de Oro Open Space Preserve	Public access feasibility study for area of Rancho Cañada del Oro		1	Complete inventory and analysis of existing ranch roads	75,000 -		In Progress - Delayed	5%		Contract secured for design/engineering consultant.
			. 000324	Backcountry Trail Planning	Open Space Preserve, formerly known as Blair Ranch.			Conduct preliminary site analyses and assessments to inform alternative alignments	, 5,000		Not Yet Started	570		Project on hold due to staff capacity.
5	CIG	M Freeman	P-000327	Environmental Credits Program	that that will build off of the proof of concept the (if v is			Participate in project team meetings and provide technical support and feedback on consultant team's draft products	10,000 -	✓	Completed	25%		The City is planning to share the final report with Council and the public in October, 2022; and the
				with City of San Jose	currently evaluating to create a funding stream for land conservation and restoration in Coyote Valley.			Draft Credits program framework for consideration by City of San Jose	10,000		In Progress - On Track			Authority will help widely share the report to promote the climate benefits of natural and
					Plan and implement a community-based restoration project to			Prepare planting plan			In Progress - On Track			
2	FLD	D Mauk	P-000336	Monarch	plant native species that benefit the monarch butterfly and			Remove invasive species	0* -		In Progress - On Track	40%		
5			1-000330	Restoration	other pollinating invertebrates, and compile educational resources to increase polinator awareness in Coyote Valley.			Plant plants with community members	U		In Progress - On Track	4070		
								Initiate monitoring			Not Yet Started			

Priority	Dept Lead	Project Manager	Project ID	Project Name	Project Description	Proj Target Start Date	Proj Target End Date	Multi-Year Project?	Fiscal Year Scope of Work	APPROVED FY22/23 Project Budget		Milestone Status	FY Sco	pe Completion	Comments
				Environmental	Develop MOU and partnership with Gavilan College and Conservation Corps to utilize Coyote Valley campus for climate- related education and training to benefit Authority's land and				Determine feasibility for multi-agency MOU		8	Cancelled			
5	ADM	A Mackenzie	P-000342	Training Center at Gavilan College	resources management. Assess potential for developing programming and public access opportunities from the Campus adjoining Coyote Valley conserved lands.				Conduct site assessment for potential conservation easement and public access	0	⊗	Cancelled			
3	FLD	A Hebert	P-000343	Fisher Creek Riparian Habitat	Phase II of this project would build on the success of Phase I and target two additional locations along the bank of Fisher Creek for restoration, which includes removal of invasive plants, planting				Removal of invasive species	- 30,000*		Not Yet Started			
5		A nebert	F-000343	Restoration Phase I (NWFW-funded)	native species and angeging with youth and community			, v	Site preparation	30,000	•	Not Yet Started			
					The Project will plan and design an implementation project to enhance habitat conditions along lower Llagas Creek and the Pajaro River in collaboration with regional species conservation, land use, water quality, and flood protection priorities. The goals				Complete a wetland delineation		•	Not Yet Started			
3	FLD	A Hebert	P-000344	Llagas Creek and Pajaro River Confluence Restoration Project	of hte Project are to plan and design a project that will: (1) improve aquatic habitat and water quality along a mile of two major waterways; (2) create up to approx 30 acres of floodplain t and riparian wetland habitat; (3) maintain floodplain-compatible				Initiate hydrologic assessment	20,000	•	Not Yet Started			
					and regionally valuable agricultural land uses; (4) engage partners and the community in restoration; and (5) contribute to downstream water quality improvement and flood risk reduction.				Complete conceptual plans		•	Not Yet Started			
									Procure outreach supplies			In Progress - On Track			
					2023 is the Santa Clara Valley Open Space Authority's 30th				Design 30th Anniversary logo		\checkmark	Completed			
Δ	PUB	C Graham	P-000345	30th Anniversary	Anniversary. As such, the community engagement team will put				Procure staff uniforms and apparel	55,000		In Progress - On Track	10%		
4	FUB	CGranam	r-000343	Celebration	together a plan and budget outlining and organizing the agency's				Produce communications and social media campaign	55,000		In Progress - On Track	1070		
					resources to implement the celebration of this milestone				Advertise anniversary events			Not Yet Started			
									Produce 30th anniversary events year-round			In Progress - On Track			
									Define the opportunities and challenges that impact operations and staffing needs through 2030		\otimes	Cancelled			
			By the end of 2023, Executive Team and Leadership Team in				In partnership with the Board, determine what the agency will look like in response to the opportunities and challenges in terms of acquisitions, capital improvements, operations and key factors		8	Cancelled			After an evaluation, staff concluded that the work		
1	ADM	E Loretto	P-000348	Succession and Sustainability Plan	partnership with Human Resources Officer have developed recommendations and metrics to ensure the agency's continued sustainability (organizational structure, staffing needs, finances and funding for ongoing operations)			✓	Identify what roles and skillsets will be needed, what training opportunities exist to groom staff for development and advancement, and an organizational structure that will support efficient and innovative operations	35,000	8	Cancelled			declared are actually being incorporated and completed throught various programmatic work.
									Create a future staffing plan, including planning for succession and future operations		⊗	Cancelled			WOR.
									Create a cost model for future operations, capital improvements and staffing plan to support them		8	Cancelled			

	Actua	Budget	%
Revenue	0.00	12,808,187.00	
Transfer In/Out Allocations	0.00	0.00	
Interest Income	1,152,002.09	350,000.00	329%
Investment Income	56,504.25	0.00	
Unrealized Gain/(Loss)	-113,036.38	0.00	
Grant Income	105,643.74	4,260,000.00	2%
Donations	285.00	0.00	
Land Sales	0.00	0.00	
Lease Income	9,900.00	131,450.00	8%
Grazing Lease Income	16,349.48	18,000.00	91%
Use Permit Income	500.00	0.00	
Total Land Use Income	26,749.48	149,450.00	18%
VTA	18,327.10	16,240.00	113%
SCVWD	10,471.30	45,000.00	23%
Waste Management	0.00	0.00	
Valley Habitat Agency	3,483.63	150,000.00	2%
Total Land Management Income	32,282.03	211,240.00	15%
Other Income	3,932.05	0.00	
Fotal Income Sources	1,264,362.26	17,778,877.00	7%

General Manager	106,973.65	229,863.00	47%
Manager(s)	461,292.78	1,068,106.00	43%
Staff	1,766,202.32	4,602,831.00	38%
Overtime	6,077.46	54,950.00	11%
Seasonals	95,548.83	162,258.00	59%
Stipends	6,750.00	12,900.00	52%
Total Payroll	2,442,845.04	6,130,908.00	40%
Total Benefits and Employee Expenses	844,526.99	2,116,475.00	40%
Mileage Reimbursement	1,321.53	4,207.00	31%
Travel Airfare	6,774.57	49,600.00	14%
Travel Lodging	11,126.24	6,780.00	164%
Travel Meals	9,108.86	1,760.00	518%
Travel Transportation	4,682.67	2,150.00	218%
Total Travel and Expenses	33,013.87	64,497.00	51%
Meals and Catering	3,726.42	8,500.00	44%
Office Supplies	3,848.82	25,200.00	15%
Kitchen Supplies	3,240.86	9,200.00	35%
Outreach Supplies	4,322.76	24,700.00	18%
Postage & Courier	938.12	9,900.00	9%
Printing Expenses	8,016.65	31,000.00	26%
Health & Safety Supplies	12,825.97	28,800.00	45%
Uniforms and Apparel	3,726.03	28,000.00	13%

	Actua	Budge	%
Fuel and Consumables	28,311.43	60,000.00	47%
Waste & Hazmat Disposable	27,189.17	12,000.00	227%
Fire Management	5,765.80	25,000.00	23%
Vegetation Management	6,182.99	29,000.00	21%
Roads and Trails	0.00	95,000.00	
Wildlife Management & Pest Control	2,212.72	12,500.00	18%
Signs and Fencing	35,379.61	38,000.00	93%
Grazing Supplies	57,723.70	105,000.00	55%
Misc Land Mgmt Supplies	0.00	0.00	
Total Land Management	162,765.42	376,500.00	43%
otal Supplies and Consumables	203,411.05	541,800.00	38%
Bookkeeping	0.00	0.00	
Audit	12,700.00	13,000.00	98%
Financial Advisory	4,501.27	18,500.00	24%
Grant Preparation	0.00	15,000.00	
Total Actg & Fin Services	17,201.27	46,500.00	37%
Government Relations	45,999.98	132,000.00	35%
Redistricting	0.00	0.00	0070
Strategic Planning	0.00	0.00	
Risk Management	0.00	0.00	
Engineering Services	14,920.90	32,160.00	46%
Total Mgmt & Org Services	60,920.88	164,160.00	37%
Legal Counsel - Redistricting	645.00	0.00	
Legal Counsel - Special Counsel	0.00	0.00	
Legal Counsel - General	61,308.00	300,000.00	20%
Legal Counsel - Litigation	0.00	100,000.00	
Legal Counsel - Employment Law	0.00	7,500.00	
Total Legal Services	61,953.00	407,500.00	15%
Recruitment Svcs & Support	0.00	1,875.00	
Workforce Optimization & Dev	29,721.38	132,900.00	22%
Exec Support & Dev	0.00	0.00	
Policy Dev & Support	0.00	10,000.00	
Temp Services	51,535.00	7,200.00	716%
HR Support Services	0.00	0.00	
Total Staff Dev Services	81,256.38	151,975.00	53%
IT Services	0.00	55,000.00	0070
Website & Domain	25,000.00	58,300.00	43%
ERP	14,400.00	16,000.00	90%
Records Management	2,264.23	4,000.00	57%
CRM	0.00	0.00	0.70
Minutes Transcription	0.00	0.00	
Telecom & Phone Maintenance	6,428.25	16,800.00	38%
Governance	0.00	0.00	0070
Total Comp and IT Services	48,092.48	150,100.00	32%
Design and Content Services	5,746.86	164,000.00	32 /8 4%
Media Services	0.00	30,000.00	470
Photography & Video	5,823.90	25,000.00	23%
Community Relations	875.00	84,000.00	23 <i>%</i> 1%
Transportation Services	0.00	27,000.00	1 /0
Env Edu Partnerships	14,776.54	12,000.00	123%
Total Community Eng Services	27,222.30	342,000.00	8%
	LI, LLL.JU	342,000.00	0%
Site Monitoring	135,763.12	30,000.00	453%

	Actua	Budge	%
Vegetation Management	5,068.43	25,500.00	20%
Resource Assess/Env Review	4,985.00	60,000.00	8%
Public Access/Facilities Maint	2,920.49	233,000.00	1%
Fire Management	0.00	100,000.00	
IPM/Pest Control	2,066.46	5,000.00	41%
Agricultural Improvements	0.00	15,000.00	
Grazing Programs	38,023.00	75,000.00	51%
Total Resource Mgmt Services	192,272.09	551,000.00	35%
General/Other Plan Services	26,720.00	120,000.00	22%
Conservation Planning	1,900.00	45,000.00	4%
Mapping & GIS Services	11,786.25	20,000.00	59%
Long-Range Planning	175,869.68	1,888,000.00	9%
Env Planning/CEQA	7,786.04	71,500.00	11%
Env Site Assessments	16,470.79	25,000.00	66%
Prime Design	129,565.85	310,000.00	42%
Prime Engineering	44,705.84	30,000.00	149%
Other Design/Engineering	0.00	0.00	
Total Planning Services	414,804.45	2,509,500.00	17%
Surveys & Investigations	2,890.49	260,000.00	1%
Brokerage/Transactions	0.00	0.00	17
Appraisals	7,500.00	80,000.00	9%
Proj/Construct Mgmt/Consult	0.00	190,000.00	37
Site Clean-up/Remediation/Demo	2,232.00	20,000.00	11%
Restoration/Habitat Enhancement	0.00	184,000.00	117
Testing & Inspections	0.00	0.00	
Construction			27%
	1,076,937.83	4,010,000.00	
Total Acquisition and CIP Services	1,089,560.32	4,744,000.00	23%
Misc Outside Services	0.00	275,000.00	0.4.0/
al Outside Services	1,993,283.17	9,341,735.00	21%
Risk Management	216,770.61	412,384.00	53%
Payroll and Accounting Fees	3,412.30	15,000.00	23%
Bank Wire Fees	270.13	2,200.00	12%
Special Assessment Taxes	514.59	10,000.00	5%
Permit Fees	42,637.18	670,750.00	6%
Escrow Fees	5,609.14	37,000.00	15%
Other Fees	4,175.63	6,000.00	70%
Election and Ballot Costs	0.00	1,000,000.00	
Public Notices	1,815.60	1,500.00	121%
1% County Collector Fees	0.00	128,082.00	
CA Use Tax	210.92	0.00	
Advertising and Promotion	394.90	60,500.00	19
Interp & Edu Prog Expenses	13,023.38	25,000.00	52%
Event Production Expenses		55,000.00	
	$O_{-}OO$	00,000.00	12%
-	0.00 6 737 44	57 500 00	
Volunteer Prog Expenses	6,737.44	57,500.00 16,410,00	
Volunteer Prog Expenses Meetings and Conferences	6,737.44 1,087.96	16,410.00	7%
Volunteer Prog Expenses Meetings and Conferences Training and Seminars	6,737.44 1,087.96 6,827.66	16,410.00 28,779.00	7% 24%
Volunteer Prog Expenses Meetings and Conferences Training and Seminars Recruiting	6,737.44 1,087.96 6,827.66 16,343.90	16,410.00 28,779.00 26,030.00	7% 24% 63%
Volunteer Prog Expenses Meetings and Conferences Training and Seminars Recruiting tal Other Svcs and Exp	6,737.44 1,087.96 6,827.66 16,343.90 319,831.34	16,410.00 28,779.00 26,030.00 2,552,135.00	7% 24% 63%
Volunteer Prog Expenses Meetings and Conferences Training and Seminars Recruiting tal Other Svcs and Exp Shop Equipment	6,737.44 1,087.96 6,827.66 16,343.90 319,831.34 0.00	16,410.00 28,779.00 26,030.00 2,552,135.00 9,000.00	7% 24% 63% 13%
Volunteer Prog Expenses Meetings and Conferences Training and Seminars Recruiting tal Other Svcs and Exp Shop Equipment Field Equipment	6,737.44 1,087.96 6,827.66 16,343.90 319,831.34 0.00 28,411.88	16,410.00 28,779.00 26,030.00 2,552,135.00 9,000.00 21,000.00	7% 24% 63% 13% 135%
Volunteer Prog Expenses Meetings and Conferences Training and Seminars Recruiting otal Other Svcs and Exp Shop Equipment	6,737.44 1,087.96 6,827.66 16,343.90 319,831.34 0.00	16,410.00 28,779.00 26,030.00 2,552,135.00 9,000.00	12 % 7% 24% 63% 13% 135% 135% 19% 11%

	Actua	Budget	%
Computer Equipment	20,291.22	32,000.00	63%
Software (Boxed)	0.00	0.00	
Software (Subscription)	98,377.58	167,100.00	59%
Data Backup	4,273.73	6,850.00	62%
Total Computer Equipment	122,942.53	205,950.00	60%
Office Furniture	2,638.46	0.00	
Vehicles	216,075.43	350,000.00	62%
Fleet Maintenance	34,831.49	125,000.00	28%
Equipment Maintenance	0.00	30,000.00	
Total Equipment and Maintenance	411,337.96	794,750.00	52%
Rent	0.00	0.00	
Moving Expenses	0.00	0.00	
Building Maintenance and Repair	26,117.45	125,000.00	21%
Landscaping and Plantscaping	3,750.00	13,220.00	28%
Janitorial Services	33,026.00	66,152.00	50%
Alarm Services	1,026.00	2,124.00	48%
Internet and Phone	6,909.99	33,600.00	21%
Radio and Cellular	19,556.47	428,268.00	5%
Garbage, Water, Electricity	36,238.47	81,000.00	45%
Total Facilities and Utilties	126,624.38	749,364.00	17%
Sponsorships	6,545.00	29,500.00	22%
Library (Books and other Media)	52.70	400.00	13%
Memberships and Dues	31,720.00	33,724.00	94%
Subscriptions	452.03	300.00	151%
Total Memberships and Library	38,769.73	63,924.00	61%
Fee Title	3,000.00	1,603,000.00	0%
Conservation Easements	0.00	250,000.00	
Total Fee Title and Easements	3,000.00	1,853,000.00	0%
District 1 20% Funding	0.00	0.00	
MQ UOS Grants	396,353.26	0.00	
MQ UOS Allocation		500,000.00	
Total OSA Grant Programs	396,353.26	500,000.00	79%
Total Expenses	6,812,996.79	24,708,588.00	28%
·	• •		

Open Space Authority Balance Sheet

As of December 31, 2022

ASSETS

Current Assets	
Checking/Savings	
Checking	748,187.50
Wells Fargo Petty Cash Account	603.09
Payroll Account	46,752.07
District 1 Investments	8,482,675.65
Reserve Fund Investments	1,831,166.27
Measure Q Investments	14,109,007.49
Measure T Investments	3,872,000.51
Petty Cash	189.33
Total Checking/Savings	29,090,581.91
Receivables	
Accounts Receivable	863,059.23
Lease Receivable	240,350.21
Grants Receivable	0.00
Interest Receivable	0.00
Due To/Due From	0.00
Total Receivables	1,103,409.44
Other Current Assets	
Prepaid Expenses	0.00
Deposits	2,381,090.00
Undeposited Funds	450.00
Total Other Current Assets	2,381,540.00
Total Current Assets	32,575,531.35
Long Term Investments	13,707,796.86
Fixed Assets	
Fee Title	102,880,497.71
Conservation Easements	0.00
Buildings	7,145,933.76
Accum Deprec - Buildings	(1,126,531.68)
	4,716,329.77
Accum Deprec - Land Improvements	(2,260,879.77)
Construction in Progress	2,827,208.00
Vehicles	902,149.94
Accum Deprec - Vehicles	(682,395.25)
Furniture and Fixtures	179,447.17
Accum Deprec - FFE	(142,360.60)
Total Fixed Assets	114,439,399.05
TOTAL ASSETS	160,722,727.26

LIABILITIES

Current Liabilities	
Payables	
Accounts Payable	693,739.98
CA Use Tax Payable	1,203.61
Total Payables	694,943.59
Credit Cards	
Lowe's	(9,221.00)
Shell	(40,724.53)
CalCard	(77,844.94)
Staples	(1,125.52)
CSDA	(111,804.60)
Total Credit Cards	(240,720.59)
Other Current Liabilities	
Unrecognized Revenue	110,096.66
Deferred Inflow - Leases	279,732.85
Grant Prepayments	4,358,426.13
Accrued Payroll	0.00
Accrued Time Off	383,105.83
Payroll Clearing	0.00
Suspense	0.00
Accrued Purchases	0.00
Total Other Current Liabilities	5,131,361.47
Total Current Liabilities	5,585,584.47
Long-Term Liabilities	
Urban Open Space Program 20% Funding	2,023,830.68
Total Long-Term Liabilities	2,023,830.68
TOTAL LIABILITIES	7,609,415.15
TOTAL LIABILITIES	7,009,415.15
EQUITY	
Retained Earnings	19,492,307.20
YTD Net Income	(5,548,634.53)
Fund Balance - Unrestricted	3,708,324.50
Assigned 20% Funding Program	0.00
Fund Balance - Cap Reserve Fund	18,626,179.00
Fund Balance - Encumbrances	2,778,842.92
Fund Balance - Contingency	0.00
Restricted - Permanent Endowment	0.00
Investment in Property, Plant	114,439,398.85
Compensated Absences Contra Acct	(383,105.83)
Contra Account NPL	0.00
TOTAL EQUITY	153,113,312.11
TOTAL LIABILITIES & EQUITY	160,722,727.26



Santa Clara Valley Open Space Authority - Account #10709

MONTHLY ACCOUNT STATEMENT

OCTOBER 1, 2022 THROUGH OCTOBER 31, 2022

Chandler Team:

For questions about your account, please call (800) 317-4747,

or contact operations@chandlerasset.com

Custodian

US Bank

Alexander Bazan

(503) 402-5305

CHANDLER ASSET MANAGEMENT chandlerasset.com

Information contained herein is confidential. We urge you to compare this statement to the one you receive from your qualified custodian. Please see Important Disclosures.

Exhibit G Portfolio Summary

As of October 31, 2022



46.9%

6.9%

6.4%

3.3%

2.5%

2.0%

1.9%

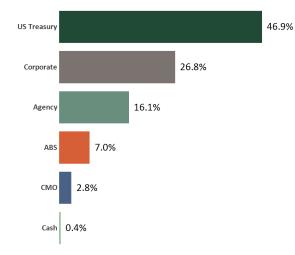
1.8%

71.4%

Account #10709

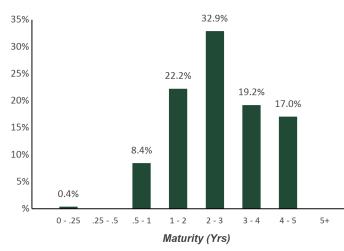
PORTFOLIO CHARACTERISTICS	
Average Modified Duration	2.31
Average Coupon	1.22%
Average Purchase YTM	1.84%
Average Market YTM	4.76%
Average S&P/Moody Rating	AA/Aa2
Average Final Maturity	2.56 yrs
Average Life	2.43 yrs

SECTOR ALLOCATION



ACCOUNT SUMMARY End Values Beg. Values as of 9/30/22 as of 10/31/22 Market Value 7,588,603 7,568,333 Accrued Interest 25,971 24,046 Total Market Value 7,592,378 7,614,574 11,986 Income Earned 12,304 Cont/WD -703 8,173,453 Par 8,183,031 Book Value 8,042,579 8,056,105 Cost Value 8,016,080 8,025,602

MATURITY DISTRIBUTION



CREDIT QUALITY (S&P)

TOP ISSUERS

Government of United States

Federal Home Loan Mortgage Corp

Federal National Mortgage Assoc

Federal Farm Credit Bank

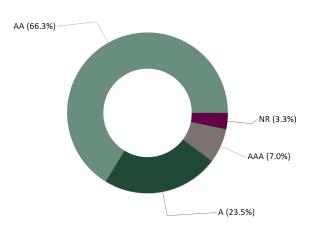
Federal Home Loan Bank

Charles Schwab Corp/The

Amazon.com Inc

Caterpillar Inc

Total



PERFORMANCE REVIEW

							Annualized		
TOTAL RATE OF RETURN	1M	3M	YTD	1YR	2YRS	3YRS	5YRS	10YRS	12/31/2021
Santa Clara Valley Open Space Authority	-0.28%	-2.97%	-5.90%	N/A	N/A	N/A	N/A	N/A	N/A
ICE BofA 1-5 Yr US Treasury & Agency Index	-0.20%	-3.11%	-6.32%	N/A	N/A	N/A	N/A	N/A	N/A

Chandler Asset Management - CONFIDENTIAL

Exhibit G Reconciliation Summary

Account #10709

As of October 31, 2022



BEGINNING BOOK VALUE		60 042 570 04
		\$8,042,579.01
Acquisition		
+ Security Purchases	\$0.00	
+ Money Market Fund Purchases	\$16,408.53	
+ Money Market Contributions	\$0.00	
+ Security Contributions	\$0.00	
+ Security Transfers	\$0.00	
Total Acquisitions		\$16,408.53
Dispositions		
- Security Sales	\$0.00	
- Money Market Fund Sales	\$0.00	
- MMF Withdrawals	\$703.04	
- Security Withdrawals	\$0.00	
- Security Transfers	\$0.00	
- Other Dispositions	\$0.00	
- Maturites	\$0.00	
- Calls	\$0.00	
- Principal Paydowns	\$6,127.44	
Total Dispositions		\$6,830.48
Amortization/Accretion		
+/- Net Accretion	\$3,947.97	
		\$3,947.97
Gain/Loss on Dispositions		
+/- Realized Gain/Loss	\$0.00	
		\$0.00
ENDING BOOK VALUE		\$8,056,105.03

CASH TRANSACTION SUMMARY										
	\$11,585.04									
\$0.00										
\$0.00										
\$0.00										
\$10,281.09										
\$0.00										
\$0.00										
\$0.00										
\$0.00										
\$0.00										
\$6,127.44										
\$16,408.53										
\$703.04										
\$0.00										
\$0.00										
Total Dispositions \$703.04										
	\$27,290.53									
	\$0.00 \$0.00 \$10,281.09 \$0.00 \$0.00 \$0.00 \$0.00 \$6,127.44 \$16,408.53 \$703.04 \$0.00 \$0.00									

Account #10709

Exhibit G Holdings Report



CUSIP	Security Description	Par Value/Units	Purchase Date Book Yield	Cost Value Book Value	Mkt Price Mkt YTM	Market Value Accrued Int.	% of Port. Gain/Loss	Moody/S&P Fitch	Maturity Duration
ABS									
58769KAD6	Mercedes-Benz Auto Lease Trust 2021- B A3 0.4% Due 11/15/2024	55,000.00	03/22/2022 2.37%	53,614.26 54,078.96	96.29 5.51%	52,959.45 9.78	0.70% (1,119.51)	NR / AAA AAA	2.04 0.73
05601XAC3	BMW Vehicle Lease Trust 2022-1 A3 1.1% Due 3/25/2025	100,000.00	03/29/2022 2.70%	97,562.50 98,285.34	95.87 5.52%	95,865.00 18.33	1.26% (2,420.34)	NR / AAA AAA	2.40 0.94
36266FAC3	GM Financial Auto Lease Trust 2022-2 A3 3.42% Due 6/20/2025	40,000.00	05/03/2022 3.45%	39,995.83 39,996.74	97.33 5.39%	38,931.96 41.80	0.51% (1,064.78)	NR / AAA AAA	2.64 1.38
43815EAC8	Honda Auto Receivables 2021-3 A3 0.41% Due 11/18/2025	100,000.00	Various 2.52%	96,304.49 97,132.84	94.56 5.60%	94,563.40 14.80	1.25% (2,569.44)	NR / AAA AAA	3.05 1.06
89238FAD5	Toyota Auto Receivables OT 2022-B A3 2.93% Due 9/15/2026	30,000.00	04/07/2022 2.95%	29,999.30 29,999.42	96.01 5.82%	28,804.26 39.07	0.38% (1,195.16)	Aaa / AAA NR	3.88 1.40
362554AC1	GM Financial Securitized Term 2021-4 A3 0.68% Due 9/16/2026	45,000.00	03/22/2022 2.80%	43,038.28 43,438.56	93.59 5.62%	42,115.23 12.75	0.55% (1,323.33)	Aaa / AAA NR	3.88 1.32
362585AC5	GM Financial Securitized ART 2022-2 A3 3.1% Due 2/16/2027	25,000.00	04/05/2022 3.13%	24,994.78 24,995.62	96.09 5.44%	24,022.15 32.29	0.32% (973.47)	Aaa / AAA NR	4.30 1.70
47800AAC4	John Deere Owner Trust 2022-B A3 3.74% Due 2/16/2027	35,000.00	07/12/2022 3.77%	34,996.66 34,996.93	97.17 4.99%	34,010.62 58.18	0.45% (986.31)	Aaa / NR AAA	4.30 2.34
02589BAA8	American Express Credit Accoun 22-1 A 2.21% Due 3/15/2027	100,000.00	03/21/2022 2.69%	98,664.06 98,937.88	93.53 5.17%	93,529.70 98.22	1.23% (5,408.18)	Aaa / NR AAA	4.37 2.25
92348KAV5	Verizon Master Trust 2022-5 A1A 3.72% Due 7/20/2027	30,000.00	08/02/2022 3.75%	29,998.68 29,998.79	98.06 5.12%	29,419.02 34.10	0.39% (579.77)	NR / AAA AAA	4.72 1.71
Total ABS		560,000.00	2.86%	549,168.84 551,861.08	5.43%	534,220.79 359.32	7.04% (17,640.29)	Aaa / AAA AAA	3.37 1.42
AGENCY									
3137EAEY1	FHLMC Note 0.125% Due 10/16/2023	280,000.00	12/03/2021 0.63%	277,393.20 278,660.13	95.67 4.80%	267,885.24 14.58	3.53% (10,774.89)	Aaa / AA+ AAA	0.96 0.94
3130ASDS5	FHLB Note 2.75% Due 6/28/2024	95,000.00	06/09/2022 2.87%	94,779.60 94,821.97	96.79 4.78%	91,954.40 1,023.23	1.22% (2,867.57)	Aaa / AA+ NR	1.66 1.58
3130APQ81	FHLB Callable Note Mnthly 12/8/2021 1% Due 11/8/2024	100,000.00	08/01/2022 3.11%	95,422.00 95,924.53	92.81 4.78%	92,809.40 480.56	1.23% (3,115.13)	Aaa / AA+ NR	2.02 1.95

Exhibit G Holdings Report

As of October 31, 2022



Account #10709

			Dural a second	0				NA	
CUSIP	Security Description	Par Value/Units	Purchase Date Book Yield	Cost Value Book Value	Mkt Price Mkt YTM	Market Value Accrued Int.	% of Port. Gain/Loss	Moody/S&P Fitch	Maturity Duration
AGENCY									
3133ENEJ5	FFCB Note	560,000.00	Various	559,210.40	92.62	518,692.72	6.86%	Aaa / AA+	2.05
	0.875% Due 11/18/2024		0.92%	559,458.16	4.70%	2,218.62	(40,765.44)	AAA	1.98
3135G06G3	FNMA Note	280,000.00	11/19/2021	273,271.60	88.82	248,697.12	3.28%	Aaa / AA+	3.02
	0.5% Due 11/7/2025		1.12%	274,872.27	4.50%	676.67	(26,175.15)	AAA	2.92
Total Agency		1,315,000.00	1.20%	1,300,076.80 1,303,737.06	4.69%	1,220,038.88 4,413.66	16.13% (83,698.18)	Aaa / AA+ AAA	1.98 1.91
CASH									
90USBAN\$0	US Bank General Cash	27,290.53	Various	27,290.53	1.00	27,290.53	0.36%	NR / NR	0.00
			0.00%	27,290.53	0.00%	0.00	0.00	NR	0.00
				27,290.53		27,290.53	0.36%	NR / NR	0.00
Total Cash		27,290.53	N/A	27,290.53	0.00%	0.00	0.00	NR	0.00
СМО									
3137BWWD2	FHLMC K725 A2	39,150.56	03/22/2022	39,462.54	97.56	38,196.46	0.50%	NR / AAA	1.24
	3.002% Due 1/25/2024		2.42%	39,355.97	5.06%	97.94	(1,159.51)	AAA	1.10
3137FARE0	FHLMC K727 A2	86,590.20	03/24/2022	87,385.07	96.83	83,846.94	1.11%	NR / AAA	1.73
	2.946% Due 7/25/2024		2.26%	87,176.00	5.02%	212.58	(3,329.06)	NR	1.46
3137FBBX3	FHLMC K068 A2 3.244% Due 8/25/2027	100,000.00	08/29/2022 3.62%	98,257.81 98,317.95	93.35	93,350.60	1.23%	Aaa / NR NR	4.82 4.29
	3.244% Due 8/25/2027		3.02%		4.81%	270.33	(4,967.35)		
Total CMO		225,740.76	2.88%	225,105.42 224,849.92	4.94%	215,394.00 580.85	2.84% (9,455.92)	Aaa / AAA AAA	2.98 2.62
CORPORATE									
037833AK6	Apple Inc Note	100,000.00	03/21/2022	100,626.00	98.89	98,885.60	1.32%	Aaa / AA+	0.50
	2.4% Due 5/3/2023		1.83%	100,282.16	4.66%	1,186.67	(1,396.56)	NR	0.49
808513BN4	Charles Schwab Corp Callable Note	150,000.00	12/02/2021	149,250.00	94.33	141,490.80	1.87%	A2 / A	1.38
	Cont 2/18/2024 0.75% Due 3/18/2024		0.97%	149,547.12	5.06%	134.38	(8,056.32)	A	1.34
023135BW5	Amazon.com Inc Note	140,000.00	12/03/2021	138,321.40	93.76	131,258.82	1.73%	A1 / AA	1.53
	0.45% Due 5/12/2024		0.95%	138,944.01	4.73%	295.75	(7,685.19)	AA-	1.49

Account #10709

Exhibit G Holdings Report



CUSIP	Security Description	Par Value/Units	Purchase Date Book Yield	Cost Value Book Value	Mkt Price Mkt YTM	Market Value Accrued Int.	% of Port. Gain/Loss	Moody/S&P Fitch	Maturity Duration
CORPORATE									
79466LAG9	Salesforce.com Inc Callable Note Cont 7/15/2022 0.625% Due 7/15/2024	140,000.00	12/03/2021 1.03%	138,528.60 139,037.63	93.12 4.88%	130,365.48 257.64	1.72% (8,672.15)	A2 / A+ NR	1.71 1.66
24422EVU0	John Deere Capital Corp Note 0.625% Due 9/10/2024	140,000.00	12/03/2021 1.00%	138,570.60 139,037.14	92.67 4.79%	129,742.76 123.96	1.71% (9,294.38)	A2 / A A	1.86 1.81
14913Q3B3	Caterpillar Finl Service Note 2.15% Due 11/8/2024	140,000.00	12/02/2021 1.16%	143,957.80 142,734.88	94.71 4.93%	132,598.90 1,446.47	1.77% (10,135.98)	A2 / A A	2.02 1.92
69371RR73	Paccar Financial Corp Note 2.85% Due 4/7/2025	75,000.00	03/31/2022 2.86%	74,980.50 74,984.20	95.25 4.95%	71,437.20 142.50	0.94% (3,547.00)	A1 / A+ NR	2.44 2.31
023135CE4	Amazon.com Inc Note 3% Due 4/13/2025	20,000.00	04/11/2022 3.06%	19,968.20 19,974.06	96.20 4.66%	19,239.56 30.00	0.25% (734.50)	A1 / AA AA-	2.45 2.32
437076CM2	Home Depot Callable Note Cont 3/15/2025 2.7% Due 4/15/2025	70,000.00	03/24/2022 2.76%	69,877.50 69,901.47	95.07 4.85%	66,547.95 84.00	0.88% (3,353.52)	A2 / A A	2.46 2.33
438516CB0	Honeywell Intl Callable Note Cont 5/1/2025 1.35% Due 6/1/2025	100,000.00	03/21/2022 2.60%	96,200.00 96,926.76	91.69 4.81%	91,694.80 562.50	1.22% (5,231.96)	A2 / A A	2.59 2.47
06406RBF3	Bank of NY Mellon Corp Callable Note Cont 6/13/2024 3.43% Due 6/13/2025	95,000.00	06/08/2022 3.43%	95,000.00 95,000.00	96.98 4.73%	92,134.33 1,249.09	1.23% (2,865.67)	A1 / A AA-	2.62 2.43
02665WDL2	American Honda Finance Note 1.2% Due 7/8/2025	100,000.00	03/23/2022 3.02%	94,355.00 95,393.76	90.12 5.19%	90,120.60 376.67	1.19% (5,273.16)	A3 / A- A	2.69 2.57
89788MAA0	Truist Financial Corp Callable Note Cont 07/03/2025 1.2% Due 8/5/2025	100,000.00	03/21/2022 3.00%	94,267.00 95,305.55	89.04 5.53%	89,042.30 286.67	1.18% (6,263.25)	A3 / A- A	2.76 2.64
46647PBK1	JP Morgan Chase & Co Callable Note Cont 4/22/2025 2.083% Due 4/22/2026	135,000.00	11/19/2021 1.48%	137,704.05 136,959.68	91.02 5.73%	122,877.27 70.30	1.62% (14,082.41)	A1 / A- AA-	3.48 3.26
91324PEC2	United Health Group Inc Callable Note Cont 4/15/2026 1.15% Due 5/15/2026	140,000.00	11/19/2021 1.46%	138,125.40 138,518.91	88.00 4.88%	123,193.00 742.39	1.63% (15,325.91)	A3 / A+ A	3.54 3.37
06051GJD2	Bank of America Corp Callable Note Cont 6/19/2025 1.319% Due 6/19/2026	140,000.00	11/19/2021 2.14%	138,769.40 139,022.30	88.26 5.68%	123,561.62 677.09	1.64% (15,460.68)	A2 / A- AA-	3.64 3.43

Exhibit G Holdings Report

Account #10709



CUSIP	Security Description	Par Value/Units	Purchase Date Book Yield	Cost Value Book Value	Mkt Price Mkt YTM	Market Value Accrued Int.	% of Port. Gain/Loss	Moody/S&P Fitch	Maturity Duration
CORPORATE									
61747YET8	Morgan Stanley Callable Note Cont 7/17/2025 4.679% Due 7/17/2026	100,000.00	07/25/2022 4.29%	101,074.00 100,978.07	97.04 5.58%	97,042.80 1,312.72	1.30% (3,935.27)	A1 / A- A	3.71 3.31
74340XBK6	Prologis LP Callable Note Cont 7/1/2026 3.25% Due 10/1/2026	85,000.00	03/24/2022 2.98%	85,900.15 85,774.04	92.69 5.34%	78,784.80 230.21	1.04% (6,989.24)	A3 / A NR	3.92 3.59
756109AS3	Realty Income Corp Callable Note Cont 10/15/2026 3% Due 1/15/2027	110,000.00	09/20/2022 4.73%	102,639.90 102,826.70	89.86 5.75%	98,850.84 971.67	1.31% (3,975.86)	A3 / A- NR	4.21 3.82
89236TJZ9	Toyota Motor Credit Corp Note 3.05% Due 3/22/2027	65,000.00	03/17/2022 3.05%	64,994.15 64,994.87	91.51 5.24%	59,481.11 214.77	0.79% (5,513.76)	A1 / A+ A+	4.39 4.01
665859AW4	Northern Trust Company Callable Note Cont 4/10/2027 4% Due 5/10/2027	35,000.00	05/05/2022 4.04%	34,943.30 34,948.73	95.68 5.08%	33,487.16 665.00	0.45% (1,461.57)	A2 / A+ A+	4.53 3.99
Total Corporate		2,180,000.00	2.20%	2,158,052.95 2,161,092.04	5.11%	2,021,837.70 11,060.45	26.78% (139,254.34)	A2 / A A+	2.64 2.48
US TREASURY									
91282CCU3	US Treasury Note 0.125% Due 8/31/2023	280,000.00	03/18/2022 1.75%	273,546.88 276,296.79	96.26 4.76%	269,532.76 59.94	3.55% (6,764.03)	Aaa / AA+ AAA	0.83 0.81
91282CCU3 91282CBA8	,	280,000.00 210,000.00		,				,	
	0.125% Due 8/31/2023 US Treasury Note	,	1.75% 12/02/2021	276,296.79 207,875.39	4.76% 95.11	59.94 199,737.93	(6,764.03)	AAA Aaa / AA+	0.81
91282CBA8	0.125% Due 8/31/2023 US Treasury Note 0.125% Due 12/15/2023 US Treasury Note	210,000.00	1.75% 12/02/2021 0.63% 12/02/2021	276,296.79 207,875.39 208,828.89 222,328.12	4.76% 95.11 4.64% 94.37	59.94 199,737.93 99.69 212,334.98	(6,764.03) 2.63% (9,090.96) 2.80%	AAA Aaa / AA+ AAA Aaa / AA+	0.81 1.12 1.10 1.29
91282CBA8 91282CBM2	0.125% Due 8/31/2023 US Treasury Note 0.125% Due 12/15/2023 US Treasury Note 0.125% Due 2/15/2024 US Treasury Note	210,000.00	1.75% 12/02/2021 0.63% 12/02/2021 0.67% 11/19/2021	276,296.79 207,875.39 208,828.89 222,328.12 223,434.76 277,320.31	4.76% 95.11 4.64% 94.37 4.67% 94.18	59.94 199,737.93 99.69 212,334.98 59.61 263,714.08	(6,764.03) 2.63% (9,090.96) 2.80% (11,099.78) 3.47%	AAA Aaa / AA+ AAA Aaa / AA+ AAA Aaa / AA+	0.81 1.12 1.10 1.29 1.26 1.37
91282CBA8 91282CBM2 91282CBR1	0.125% Due 8/31/2023 US Treasury Note 0.125% Due 12/15/2023 US Treasury Note 0.125% Due 2/15/2024 US Treasury Note 0.25% Due 3/15/2024 US Treasury Note 0.25% Due 3/15/2024	210,000.00 225,000.00 280,000.00	1.75% 12/02/2021 0.63% 12/02/2021 0.67% 11/19/2021 0.67% 12/17/2021	276,296.79 207,875.39 208,828.89 222,328.12 223,434.76 277,320.31 278,412.51 276,620.31	4.76% 95.11 4.64% 94.37 4.67% 94.18 4.67% 92.78	59.94 199,737.93 99.69 212,334.98 59.61 263,714.08 90.88 259,776.44	(6,764.03) 2.63% (9,090.96) 2.80% (11,099.78) 3.47% (14,698.43) 3.42%	AAA Aaa / AA+ AAA Aaa / AA+ AAA Aaa / AA+ AAA Aaa / AA+	0.81 1.12 1.10 1.29 1.26 1.37 1.34 1.79
91282CBA8 91282CBM2 91282CBR1 91282CCT6	0.125% Due 8/31/2023 US Treasury Note 0.125% Due 12/15/2023 US Treasury Note 0.125% Due 2/15/2024 US Treasury Note 0.25% Due 3/15/2024 US Treasury Note 0.375% Due 8/15/2024 US Treasury Note 0.375% Due 8/15/2024	210,000.00 225,000.00 280,000.00 280,000.00	1.75% 12/02/2021 0.63% 12/02/2021 0.67% 11/19/2021 0.67% 12/17/2021 0.84% 03/18/2022	276,296.79 207,875.39 208,828.89 222,328.12 223,434.76 277,320.31 278,412.51 276,620.31 277,722.46 280,929.69	4.76% 95.11 4.64% 94.37 4.67% 94.18 4.67% 92.78 4.62% 95.70	59.94 199,737.93 99.69 212,334.98 59.61 263,714.08 90.88 259,776.44 222.55 267,946.84	(6,764.03) 2.63% (9,090.96) 2.80% (11,099.78) 3.47% (14,698.43) 3.42% (17,946.02) 3.53%	AAA Aaa / AA+ AAA Aaa / AA+ AAA Aaa / AA+ AAA Aaa / AA+ AAA Aaa / AA+	0.81 1.12 1.10 1.29 1.26 1.37 1.34 1.79 1.74 2.00

Exhibit G Holdings Report

Account #10709



CUSIP	Security Description	Par Value/Units	Purchase Date Book Yield	Cost Value Book Value	Mkt Price Mkt YTM	Market Value Accrued Int.	% of Port. Gain/Loss	Moody/S&P Fitch	Maturity Duration
US TREASURY									
91282CAB7	US Treasury Note 0.25% Due 7/31/2025	280,000.00	11/19/2021 1.04%	272,004.69 274,046.55	89.26 4.44%	249,932.76 176.90	3.29% (24,113.79)	Aaa / AA+ AAA	2.75 2.68
91282CAT8	US Treasury Note 0.25% Due 10/31/2025	280,000.00	11/19/2021 1.09%	270,910.94 273,083.72	88.33 4.45%	247,318.68 1.93	3.26% (25,765.04)	Aaa / AA+ AAA	3.00 2.92
91282CCW9	US Treasury Note 0.75% Due 8/31/2026	280,000.00	03/18/2022 2.18%	263,178.13 265,508.75	87.29 4.39%	244,398.56 359.67	3.22% (21,110.19)	Aaa / AA+ AAA	3.84 3.69
912828U24	US Treasury Note 2% Due 11/15/2026	280,000.00	03/18/2022 2.17%	277,900.00 278,177.94	91.30 4.37%	255,642.24 2,586.96	3.40% (22,535.70)	Aaa / AA+ AAA	4.04 3.77
91282CDQ1	US Treasury Note 1.25% Due 12/31/2026	280,000.00	03/18/2022 2.16%	268,471.88 269,957.46	88.32 4.34%	247,307.76 1,179.35	3.27% (22,649.70)	Aaa / AA+ AAA	4.17 3.96
912828ZE3	US Treasury Note 0.625% Due 3/31/2027	210,000.00	03/30/2022 2.52%	191,436.33 193,622.09	85.32 4.31%	179,172.63 115.38	2.36% (14,449.46)	Aaa / AA+ AAA	4.42 4.26
9128282R0	US Treasury Note 2.25% Due 8/15/2027	150,000.00	08/29/2022 3.30%	142,875.00 143,119.06	91.24 4.29%	136,857.45 715.35	1.81% (6,261.61)	Aaa / AA+ AAA	4.79 4.44
Total US Treas	sury	3,875,000.00	1.65%	3,765,907.04 3,787,274.40	4.50%	3,549,550.99 7,631.24	46.85% (237,723.41)	Aaa / AA+ AAA	2.59 2.49
TOTAL PORTF	OLIO	8,183,031.29	1.84%	8,025,601.58 8,056,105.03	4.76%	7,568,332.89 24,045.52	100.00% (487,772.14)	Aa2 / AA AAA	2.56 2.31
TOTAL MARKE	T VALUE PLUS ACCRUED					7,592,378.41			

Exhibit G Transaction Ledger

Account #10709



Transaction Type	Settlement Date	CUSIP	Quantity	Security Description	Price	/Disp Amount Yield	Interest Pur/Sold	Total Amount	Gain/Loss
ACQUISITIONS									
Purchase	10/01/2022	90USBAN\$0	1,381.25	US Bank General Cash	1.000	1,381.25	0.00	1,381.25	0.00
Purchase	10/07/2022	90USBAN\$0	1,068.75	US Bank General Cash	1.000	1,068.75	0.00	1,068.75	0.00
Purchase	10/13/2022	90USBAN\$0	300.00	US Bank General Cash	1.000	300.00	0.00	300.00	0.00
Purchase	10/15/2022	90USBAN\$0	1,034.25	US Bank General Cash	1.000	1,034.25	0.00	1,034.25	0.00
Purchase	10/16/2022	90USBAN\$0	175.00	US Bank General Cash	1.000	175.00	0.00	175.00	0.00
Purchase	10/17/2022	90USBAN\$0	184.17	US Bank General Cash	1.000	184.17	0.00	184.17	0.00
Purchase	10/17/2022	90USBAN\$0	109.08	US Bank General Cash	1.000	109.08	0.00	109.08	0.00
Purchase	10/17/2022	90USBAN\$0	64.58	US Bank General Cash	1.000	64.58	0.00	64.58	0.00
Purchase	10/17/2022	90USBAN\$0	25.50	US Bank General Cash	1.000	25.50	0.00	25.50	0.00
Purchase	10/17/2022	90USBAN\$0	18.33	US Bank General Cash	1.000	18.33	0.00	18.33	0.00
Purchase	10/17/2022	90USBAN\$0	73.25	US Bank General Cash	1.000	73.25	0.00	73.25	0.00
Purchase	10/18/2022	90USBAN\$0	34.17	US Bank General Cash	1.000	34.17	0.00	34.17	0.00
Purchase	10/20/2022	90USBAN\$0	114.00	US Bank General Cash	1.000	114.00	0.00	114.00	0.00
Purchase	10/20/2022	90USBAN\$0	93.00	US Bank General Cash	1.000	93.00	0.00	93.00	0.00
Purchase	10/22/2022	90USBAN\$0	1,406.03	US Bank General Cash	1.000	1,406.03	0.00	1,406.03	0.00
Purchase	10/25/2022	90USBAN\$0	91.67	US Bank General Cash	1.000	91.67	0.00	91.67	0.00
Purchase	10/25/2022	90USBAN\$0	270.33	US Bank General Cash	1.000	270.33	0.00	270.33	0.00
Purchase	10/25/2022	90USBAN\$0	153.63	US Bank General Cash	1.000	153.63	0.00	153.63	0.00
Purchase	10/25/2022	90USBAN\$0	6,311.54	US Bank General Cash	1.000	6,311.54	0.00	6,311.54	0.00
Purchase	10/31/2022	90USBAN\$0	3,500.00	US Bank General Cash	1.000	3,500.00	0.00	3,500.00	0.00
Subtotal			16,408.53			16,408.53	0.00	16,408.53	0.00
TOTAL ACQUIS	ITIONS		16,408.53			16,408.53	0.00	16,408.53	0.00
DISPOSITIONS									
Paydown	10/17/2022	02589BAA8	0.00	American Express Credit Accoun 22-1 A 2.21% Due 3/15/2027	100.000	0.00	184.17	184.17	0.00

Exhibit G Transaction Ledger

Account #10709



Transaction Type	Settlement Date	CUSIP	Quantity	Security Description	Price	Acq/Disp Am Yield	ount	Interest Pur/Sold	Total Amount	Gain/Loss
DISPOSITIONS										
Paydown	10/17/2022	362554AC1	0.00	GM Financial Securitized Term 2021-4 A3 0.68% Due 9/16/2026	100.000		0.00	25.50	25.50	0.00
Paydown	10/17/2022	362585AC5	0.00	GM Financial Securitized ART 2022-2 A3 3.1% Due 2/16/2027	100.000		0.00	64.58	64.58	0.00
Paydown	10/17/2022	47800AAC4	0.00	John Deere Owner Trust 2022-B A3 3.74% Due 2/16/2027	100.000		0.00	109.08	109.08	0.00
Paydown	10/17/2022	58769KAD6	0.00	Mercedes-Benz Auto Lease Trust 2021- B A3 0.4% Due 11/15/2024	100.000		0.00	18.33	18.33	0.00
Paydown	10/17/2022	89238FAD5	0.00	Toyota Auto Receivables OT 2022-B A3 2.93% Due 9/15/2026	100.000		0.00	73.25	73.25	0.00
Paydown	10/18/2022	43815EAC8	0.00	Honda Auto Receivables 2021-3 A3 0.41% Due 11/18/2025	100.000		0.00	34.17	34.17	0.00
Paydown	10/20/2022	36266FAC3	0.00	GM Financial Auto Lease Trust 2022-2 A3 3.42% Due 6/20/2025	100.000		0.00	114.00	114.00	0.00
Paydown	10/20/2022	92348KAV5	0.00	Verizon Master Trust 2022-5 A1A 3.72% Due 7/20/2027	100.000		0.00	93.00	93.00	0.00
Paydown	10/25/2022	05601XAC3	0.00	BMW Vehicle Lease Trust 2022-1 A3 1.1% Due 3/25/2025	100.000		0.00	91.67	91.67	0.00
Paydown	10/25/2022	3137BWWD2	55.55	FHLMC K725 A2 3.002% Due 1/25/2024	100.000	5	55.55	98.08	153.63	0.00
Paydown	10/25/2022	3137FARE0	6,071.89	FHLMC K727 A2 2.946% Due 7/25/2024	100.000	6,07	71.89	239.65	6,311.54	0.00
Paydown	10/25/2022	3137FBBX3	0.00	FHLMC K068 A2 3.244% Due 8/25/2027	100.000		0.00	270.33	270.33	0.00
Subtotal			6,127.44			6,12	27.44	1,415.81	7,543.25	0.00
Security Withdrawal	10/12/2022	90USBAN\$0	639.92	US Bank General Cash	1.000	63	39.92	0.00	639.92	0.00

Exhibit G Transaction Ledger

As of October 31, 2022



Account #10709

Transaction Type	Settlement Date	CUSIP	Quantity	Security Description	Price	Acq/Disp Yield	Amount	Interest Pur/Sold	Total Amount	Gain/Loss
DISPOSITIONS										
Security Withdrawal	10/25/2022	90USBAN\$0	63.12	US Bank General Cash	1.000		63.12	0.00	63.12	0.00
Subtotal			703.04				703.04	0.00	703.04	0.00
TOTAL DISPOS	ITIONS		6,830.48				6,830.48	1,415.81	8,246.29	0.00
OTHER TRANS	ACTIONS									
Interest	10/01/2022	74340XBK6	85,000.00	Prologis LP Callable Note Cont 7/1/2026 3.25% Due 10/1/2026	0.000		1,381.25	0.00	1,381.25	0.00
Interest	10/07/2022	69371RR73	75,000.00	Paccar Financial Corp Note 2.85% Due 4/7/2025	0.000		1,068.75	0.00	1,068.75	0.00
Interest	10/13/2022	023135CE4	20,000.00	Amazon.com Inc Note 3% Due 4/13/2025	0.000		300.00	0.00	300.00	0.00
Interest	10/15/2022	437076CM2	70,000.00	Home Depot Callable Note Cont 3/15/2025 2.7% Due 4/15/2025	0.000		1,034.25	0.00	1,034.25	0.00
Interest	10/16/2022	3137EAEY1	280,000.00	FHLMC Note 0.125% Due 10/16/2023	0.000		175.00	0.00	175.00	0.00
Interest	10/22/2022	46647PBK1	135,000.00	JP Morgan Chase & Co Callable Note Cont 4/22/2025 2.083% Due 4/22/2026	0.000		1,406.03	0.00	1,406.03	0.00
Interest	10/31/2022	9128283D0	280,000.00	US Treasury Note 2.25% Due 10/31/2024	0.000		3,150.00	0.00	3,150.00	0.00
Interest	10/31/2022	91282CAT8	280,000.00	US Treasury Note 0.25% Due 10/31/2025	0.000		350.00	0.00	350.00	0.00
Subtotal			1,225,000.00				8,865.28	0.00	8,865.28	0.00
TOTAL OTHER	TRANSACTIONS		1,225,000.00				8,865.28	0.00	8,865.28	0.00

Account #10709

Exhibit G Income Earned



CUSIP	Security Description	Trade Date Settle Date Units	Book Value: Begin Book Value: Acq Book Value: Disp Book Value: End	Prior Accrued Inc. Received Ending Accrued Total Interest	Accr. Of Discount Amort. Of Premium Net Accret/Amort Income Earned	Total Income
FIXED INCOME						
023135BW5	Amazon.com Inc Note 0.45% Due 05/12/2024	12/03/2021 12/07/2021 140,000.00	138,885.35 0.00 0.00 138,944.01	243.25 0.00 295.75 52.50	58.66 0.00 58.66 111.16	111.16
023135CE4	Amazon.com Inc Note 3% Due 04/13/2025	04/11/2022 04/13/2022 20,000.00	19,973.16 0.00 0.00 19,974.06	280.00 300.00 30.00 50.00	0.90 0.00 0.90 50.90	50.90
02589BAA8	American Express Credit Accoun 22-1 A 2.21% Due 03/15/2027	03/21/2022 03/23/2022 100,000.00	98,899.81 0.00 0.00 98,937.88	98.22 184.17 98.22 184.17	38.07 0.00 38.07 222.24	222.24
02665WDL2	American Honda Finance Note 1.2% Due 07/08/2025	03/23/2022 03/25/2022 100,000.00	95,248.05 0.00 0.00 95,393.76	276.67 0.00 376.67 100.00	145.71 0.00 145.71 245.71	245.71
037833AK6	Apple Inc Note 2.4% Due 05/03/2023	03/21/2022 03/23/2022 100,000.00	100,329.96 0.00 0.00 100,282.16	986.67 0.00 1,186.67 200.00	0.00 47.80 (47.80) 152.20	152.20
05601XAC3	BMW Vehicle Lease Trust 2022-1 A3 1.1% Due 03/25/2025	03/29/2022 03/31/2022 100,000.00	98,181.12 0.00 0.00 98,285.34	18.33 91.67 18.33 91.67	104.22 0.00 104.22 195.89	195.89
06051GJD2	Bank of America Corp Callable Note Cont 6/19/2025 1.319% Due 06/19/2026	11/19/2021 11/23/2021 140,000.00	138,999.45 0.00 0.00 139,022.30	523.20 0.00 677.09 153.89	22.85 0.00 22.85 176.74	176.74
06406RBF3	Bank of NY Mellon Corp Callable Note Cont 6/13/2024 3.43% Due 06/13/2025	06/08/2022 06/13/2022 95,000.00	95,000.00 0.00 0.00 95,000.00	977.55 0.00 1,249.09 271.54	0.00 0.00 0.00 271.54	271.54
14913Q3B3	Caterpillar Finl Service Note 2.15% Due 11/08/2024	12/02/2021 12/06/2021 140,000.00	142,849.76 0.00 0.00 142,734.88	1,195.64 0.00 1,446.47 250.83	0.00 114.88 (114.88) 135.95	135.95

Account #10709

Exhibit G Income Earned



CUSIP	Security Description	Trade Date Settle Date Units	Book Value: Begin Book Value: Acq Book Value: Disp Book Value: End	Prior Accrued Inc. Received Ending Accrued Total Interest	Accr. Of Discount Amort. Of Premium Net Accret/Amort Income Earned	Total Income
24422EVU0	John Deere Capital Corp	12/03/2021	138,993.18	51.04	43.96	116.88
	Note	12/07/2021	0.00	0.00	0.00	
	0.625% Due 09/10/2024	140,000.00	0.00	123.96	43.96	
			139,037.14	72.92	116.88	
3130APQ81	FHLB	08/01/2022	95,753.34	397.22	171.19	254.53
	Callable Note Mnthly 12/8/2021	08/02/2022	0.00	0.00	0.00	
	1% Due 11/08/2024	100,000.00	0.00	480.56	171.19	
			95,924.53	83.34	254.53	
3130ASDS5	FHLB	06/09/2022	94,812.85	805.52	9.12	226.83
	Note	06/10/2022	0.00	0.00	0.00	
	2.75% Due 06/28/2024	95,000.00	0.00	1,023.23	9.12	
			94,821.97	217.71	226.83	
3133ENEJ5	FFCB	Various	559,435.70	1,810.28	22.46	430.80
	Note	Various	0.00	0.00	0.00	
	0.875% Due 11/18/2024	560,000.00	0.00	2,218.62	22.46	
			559,458.16	408.34	430.80	
3135G06G3	FNMA	11/19/2021	274,728.02	560.00	144.25	260.92
	Note	11/22/2021	0.00	0.00	0.00	
	0.5% Due 11/07/2025	280,000.00	0.00	676.67	144.25	
			274,872.27	116.67	260.92	
3137BWWD2	FHLMC	03/22/2022	39,426.78	98.08	0.00	82.68
	K725 A2	03/25/2022	0.00	98.08	15.26	
	3.002% Due 01/25/2024	39,150.56	55.55	97.94	(15.26)	
			39,355.97	97.94	82.68	
3137EAEY1	FHLMC	12/03/2021	278,541.11	160.42	119.02	148.18
	Note	12/06/2021	0.00	175.00	0.00	
	0.125% Due 10/16/2023	280,000.00	0.00	14.58	119.02	
			278,660.13	29.16	148.18	
3137FARE0	FHLMC	03/24/2022	93,320.93	227.49	0.00	151.70
	K727 A2	03/29/2022	0.00	239.65	73.04	
	2.946% Due 07/25/2024	86,590.20	6,071.89	212.58	(73.04)	
			87,176.00	224.74	151.70	
3137FBBX3	FHLMC	08/29/2022	98,287.88	270.33	30.07	300.40
	K068 A2	08/31/2022	0.00	270.33	0.00	
	3.244% Due 08/25/2027	100,000.00	0.00	270.33	30.07	
		-	98,317.95	270.33	300.40	

Account #10709

Exhibit G Income Earned



CUSIP	Security Description	Trade Date Settle Date Units	Book Value: Begin Book Value: Acq Book Value: Disp Book Value: End	Prior Accrued Inc. Received Ending Accrued Total Interest	Accr. Of Discount Amort. Of Premium Net Accret/Amort Income Earned	Total Income
362554AC1	GM Financial Securitized Term	03/22/2022	43,382.66	12.75	55.90	81.40
	2021-4 A3	03/24/2022	0.00	25.50	0.00	
	0.68% Due 09/16/2026	45,000.00	0.00	12.75	55.90	
			43,438.56	25.50	81.40	
362585AC5	GM Financial Securitized ART	04/05/2022	24,995.49	32.29	0.13	64.71
	2022-2 A3	04/13/2022	0.00	64.58	0.00	
	3.1% Due 02/16/2027	25,000.00	0.00	32.29	0.13	
			24,995.62	64.58	64.71	
36266FAC3	GM Financial Auto Lease Trust	05/03/2022	39,996.57	41.80	0.17	114.17
	2022-2 A3	05/11/2022	0.00	114.00	0.00	
	3.42% Due 06/20/2025	40,000.00	0.00	41.80	0.17	
			39,996.74	114.00	114.17	
437076CM2	Home Depot	03/24/2022	69,898.06	960.75	3.41	160.91
	Callable Note Cont 3/15/2025	03/28/2022	0.00	1,034.25	0.00	
	2.7% Due 04/15/2025	70,000.00	0.00	84.00	3.41	
			69,901.47	157.50	160.91	
43815EAC8	Honda Auto Receivables	Various	97,014.02	14.80	118.82	152.99
	2021-3 A3	Various	0.00	34.17	0.00	
	0.41% Due 11/18/2025	100,000.00	0.00	14.80	118.82	
			97,132.84	34.17	152.99	
438516CB0	Honeywell Intl	03/21/2022	96,825.73	450.00	101.03	213.53
	Callable Note Cont 5/1/2025	03/23/2022	0.00	0.00	0.00	
	1.35% Due 06/01/2025	100,000.00	0.00	562.50	101.03	
			96,926.76	112.50	213.53	
46647PBK1	JP Morgan Chase & Co	11/19/2021	137,026.95	1,241.99	0.00	167.07
	Callable Note Cont 4/22/2025	11/23/2021	0.00	1,406.03	67.27	
	2.083% Due 04/22/2026	135,000.00	0.00	70.30	(67.27)	
			136,959.68	234.34	167.07	
47800AAC4	John Deere Owner Trust	07/12/2022	34,996.85	58.18	0.08	109.16
	2022-B A3	07/20/2022	0.00	109.08	0.00	
	3.74% Due 02/16/2027	35,000.00	0.00	58.18	0.08	
			34,996.93	109.08	109.16	
58769KAD6	Mercedes-Benz Auto Lease Trust	03/22/2022	54,014.07	9.78	64.89	83.22
	2021-B A3	03/24/2022	0.00	18.33	0.00	
	0.4% Due 11/15/2024	55,000.00	0.00	9.78	64.89	
			54,078.96	18.33	83.22	

Account #10709

Exhibit G Income Earned



CUSIP	Security Description	Trade Date Settle Date Units	Book Value: Begin Book Value: Acq Book Value: Disp Book Value: End	Prior Accrued Inc. Received Ending Accrued Total Interest	Accr. Of Discount Amort. Of Premium Net Accret/Amort Income Earned	Total Income
61747YET8	Morgan Stanley Callable Note Cont 7/17/2025 4.679% Due 07/17/2026	07/25/2022 07/27/2022 100,000.00	101,008.73 0.00 0.00 100,978.07	922.80 0.00 1,312.72 389.92	0.00 30.66 (30.66) 359.26	359.26
665859AW4	Northern Trust Company Callable Note Cont 4/10/2027 4% Due 05/10/2027	05/05/2022 05/10/2022 35,000.00	34,947.77 0.00 0.00 34,948.73	548.33 0.00 665.00 116.67	0.96 0.00 0.96 117.63	117.63
69371RR73	Paccar Financial Corp Note 2.85% Due 04/07/2025	03/31/2022 04/07/2022 75,000.00	74,983.65 0.00 0.00 74,984.20	1,033.13 1,068.75 142.50 178.12	0.55 0.00 0.55 178.67	178.67
74340XBK6	Prologis LP Callable Note Cont 7/1/2026 3.25% Due 10/01/2026	03/24/2022 03/28/2022 85,000.00	85,791.97 0.00 0.00 85,774.04	1,381.25 1,381.25 230.21 230.21	0.00 17.93 (17.93) 212.28	212.28
756109AS3	Realty Income Corp Callable Note Cont 10/15/2026 3% Due 01/15/2027	09/20/2022 09/22/2022 110,000.00	102,681.93 0.00 0.00 102,826.70	696.67 0.00 971.67 275.00	144.77 0.00 144.77 419.77	419.77
79466LAG9	Salesforce.com Inc Callable Note Cont 7/15/2022 0.625% Due 07/15/2024	12/03/2021 12/07/2021 140,000.00	138,989.67 0.00 0.00 139,037.63	184.72 0.00 257.64 72.92	47.96 0.00 47.96 120.88	120.88
808513BN4	Charles Schwab Corp Callable Note Cont 2/18/2024 0.75% Due 03/18/2024	12/02/2021 12/06/2021 150,000.00	149,519.21 0.00 0.00 149,547.12	40.63 0.00 134.38 93.75	27.91 0.00 27.91 121.66	121.66
89236TJZ9	Toyota Motor Credit Corp Note 3.05% Due 03/22/2027	03/17/2022 03/22/2022 65,000.00	64,994.77 0.00 0.00 64,994.87	49.56 0.00 214.77 165.21	0.10 0.00 0.10 165.31	165.31
89238FAD5	Toyota Auto Receivables OT 2022-B A3 2.93% Due 09/15/2026	04/07/2022 04/13/2022 30,000.00	29,999.40 0.00 0.00 29,999.42	39.07 73.25 39.07 73.25	0.02 0.00 0.02 73.27	73.27

Account #10709

Exhibit G Income Earned



CUSIP	Security Description	Trade Date Settle Date Units	Book Value: Begin Book Value: Acq Book Value: Disp Book Value: End	Prior Accrued Inc. Received Ending Accrued Total Interest	Accr. Of Discount Amort. Of Premium Net Accret/Amort Income Earned	Total Income
89788MAA0	Truist Financial Corp	03/21/2022	95,161.18	186.67	144.37	244.37
	Callable Note Cont 07/03/2025	03/23/2022	0.00	0.00	0.00	
	1.2% Due 08/05/2025	100,000.00	0.00	286.67	144.37	
			95,305.55	100.00	244.37	
9128282R0	US Treasury	08/29/2022	142,997.03	431.05	122.03	406.33
	Note	08/31/2022	0.00	0.00	0.00	
	2.25% Due 08/15/2027	150,000.00	0.00	715.35	122.03	
			143,119.06	284.30	406.33	
9128283D0	US Treasury	03/18/2022	280,740.83	2,636.41	0.00	500.81
	Note	03/21/2022	0.00	3,150.00	30.18	
	2.25% Due 10/31/2024	280,000.00	0.00	17.40	(30.18)	
			280,710.65	530.99	500.81	
912828U24	US Treasury	03/18/2022	278,139.65	2,115.22	38.29	510.03
	Note	03/21/2022	0.00	0.00	0.00	
	2% Due 11/15/2026	280,000.00	0.00	2,586.96	38.29	
			278,177.94	471.74	510.03	
912828YY0	US Treasury	03/18/2022	277,584.21	1,238.32	91.11	503.88
	Note	03/21/2022	0.00	0.00	0.00	
	1.75% Due 12/31/2024	280,000.00	0.00	1,651.09	91.11	
			277,675.32	412.77	503.88	
912828ZE3	US Treasury	03/30/2022	193,306.93	3.61	315.16	426.93
	Note	03/31/2022	0.00	0.00	0.00	
	0.625% Due 03/31/2027	210,000.00	0.00	115.38	315.16	
			193,622.09	111.77	426.93	
912828ZT0	US Treasury	03/18/2022	266,239.02	235.25	438.43	497.72
	Note	03/21/2022	0.00	0.00	0.00	
	0.25% Due 05/31/2025	280,000.00	0.00	294.54	438.43	
			266,677.45	59.29	497.72	
91282CAB7	US Treasury	11/19/2021	273,862.55	117.93	184.00	242.97
	Note	11/22/2021	0.00	0.00	0.00	
	0.25% Due 07/31/2025	280,000.00	0.00	176.90	184.00	
			274,046.55	58.97	242.97	
91282CAT8	US Treasury	11/19/2021	272,887.92	292.93	195.80	254.80
	Note	11/22/2021	0.00	350.00	0.00	201100
	0.25% Due 10/31/2025	280,000.00	0.00	1.93	195.80	
			273,083.72	59.00	254.80	

Account #10709

Exhibit G Income Earned



CUSIP	Security Description	Trade Date Settle Date Units	Book Value: Begin Book Value: Acq Book Value: Disp Book Value: End	Prior Accrued Inc. Received Ending Accrued Total Interest	Accr. Of Discount Amort. Of Premium Net Accret/Amort Income Earned	Total Income
91282CBA8	US Treasury	12/02/2021	208,740.12	77.46	88.77	111.00
	Note	12/03/2021	0.00	0.00	0.00	
	0.125% Due 12/15/2023	210,000.00	0.00	99.69	88.77	
			208,828.89	22.23	111.00	
91282CBM2	US Treasury	12/02/2021	223,331.74	35.92	103.02	126.71
	Note	12/03/2021	0.00	0.00	0.00	
	0.125% Due 02/15/2024	225,000.00	0.00	59.61	103.02	
			223,434.76	23.69	126.71	
91282CBR1	US Treasury	11/19/2021	278,314.08	30.94	98.43	158.37
	Note	11/22/2021	0.00	0.00	0.00	
	0.25% Due 03/15/2024	280,000.00	0.00	90.88	98.43	
			278,412.51	59.94	158.37	
91282CCT6	US Treasury	12/17/2021	277,614.34	134.10	108.12	196.57
	Note	12/20/2021	0.00	0.00	0.00	
	0.375% Due 08/15/2024	280,000.00	0.00	222.55	108.12	
			277,722.46	88.45	196.57	
91282CCU3	US Treasury	03/18/2022	275,917.91	29.97	378.88	408.85
	Note	03/21/2022	0.00	0.00	0.00	
	0.125% Due 08/31/2023	280,000.00	0.00	59.94	378.88	
			276,296.79	29.97	408.85	
91282CCW9	US Treasury	03/18/2022	265,187.64	179.83	321.11	500.95
	Note	03/21/2022	0.00	0.00	0.00	
	0.75% Due 08/31/2026	280,000.00	0.00	359.67	321.11	
			265,508.75	179.84	500.95	
91282CDQ1	US Treasury	03/18/2022	269,752.78	884.51	204.68	499.52
	Note	03/21/2022	0.00	0.00	0.00	
	1.25% Due 12/31/2026	280,000.00	0.00	1,179.35	204.68	
			269,957.46	294.84	499.52	
91324PEC2	United Health Group Inc	11/19/2021	138,483.34	608.22	35.57	169.74
	Callable Note Cont 4/15/2026	11/23/2021	0.00	0.00	0.00	
	1.15% Due 05/15/2026	140,000.00	0.00	742.39	35.57	
			138,518.91	134.17	169.74	
92348KAV5	Verizon Master Trust	08/02/2022	29,998.75	34.10	0.04	93.04
	2022-5 A1A	08/11/2022	0.00	93.00	0.00	55.01
	3.72% Due 07/20/2027	30,000.00	0.00	34.10	0.04	
	,	,	29,998.79	93.00	93.04	

Account #10709

Exhibit G Income Earned



CUSIP	Security Description	Trade Date Settle Date Units	Book Value: Begin Book Value: Acq Book Value: Disp Book Value: End	Prior Accrued Inc. Received Ending Accrued Total Interest	Accr. Of Discount Amort. Of Premium Net Accret/Amort Income Earned	Total Income
*		0.455 740 76	8,030,993.97 0.00 6,127.44	25,970.85 10,281.09 24,045.52	4,344.99 397.02 3,947.97	42 202 72
Total Fixed Incom	16	8,155,740.76	8,028,814.50	8,355.76	12,303.73	12,303.73
CASH & EQUIVAL	ENT					
90USBAN\$0	US Bank	09/26/2022	11,585.04	0.00	0.00	0.00
	General Cash	09/26/2022	16,408.53	0.00	0.00	
		27,290.53	703.04	0.00	0.00	
			27,290.53	0.00	0.00	
			11,585.04	0.00	0.00	
			16,408.53	0.00	0.00	
			703.04	0.00	0.00	
Total Cash & Equ	ivalent	27,290.53	27,290.53	0.00	0.00	0.00
			0.040 570 67	05 050 55		
			8,042,579.01	25,970.85	4,344.99	
			16,408.53	10,281.09	397.02	
TOTAL PORTFOLI	2	0 102 021 20	6,830.48	24,045.52	3,947.97	42 202 72
TOTAL PORTFOLI	0	8,183,031.29	8,056,105.03	8,355.76	12,303.73	12,303.73

Exhibit G Cash Flow Report

As of October 31, 2022



Payment Date	Transaction Type	CUSIP	Quantity	Security Description	Principal Amount	Income	Total Amount
11/03/2022	Interest	037833AK6	100,000.00	Apple Inc Note 2.4% Due 5/3/2023	0.00	1,200.00	1,200.00
11/07/2022	Interest	3135G06G3	280,000.00	FNMA Note 0.5% Due 11/7/2025	0.00	700.00	700.00
11/08/2022	Interest	14913Q3B3	140,000.00	Caterpillar Finl Service Note 2.15% Due 11/8/2024	0.00	1,505.00	1,505.00
11/08/2022	Interest	3130APQ81	100,000.00	FHLB Callable Note Mnthly 12/8/2021 1% Due 11/8/2024	0.00	500.00	500.00
11/10/2022	Interest	665859AW4	35,000.00	Northern Trust Company Callable Note Cont 4/10/2027 4% Due 5/10/2027	0.00	700.00	700.00
11/12/2022	Interest	023135BW5	140,000.00	Amazon.com Inc Note 0.45% Due 5/12/2024	0.00	315.00	315.00
11/15/2022	Interest	912828U24	280,000.00	US Treasury Note 2% Due 11/15/2026	0.00	2,800.00	2,800.00
11/15/2022	Interest	91324PEC2	140,000.00	United Health Group Inc Callable Note Cont 4/15/2026 1.15% Due 5/15/2026	0.00	805.00	805.00
11/15/2022	Paydown	47800AAC4	35,000.00	John Deere Owner Trust 2022-B A3 3.74% Due 2/16/2027	0.00	109.08	109.08
11/15/2022	Paydown	58769KAD6	55,000.00	Mercedes-Benz Auto Lease Trust 2021-B A3 0.4% Due 11/15/2024	0.00	18.33	18.33
11/15/2022	Paydown	02589BAA8	100,000.00	American Express Credit Accoun 22-1 A 2.21% Due 3/15/2027	0.00	184.17	184.17
11/15/2022	Paydown	89238FAD5	30,000.00	Toyota Auto Receivables OT 2022-B A3 2.93% Due 9/15/2026	0.00	73.25	73.25
11/16/2022	Paydown	362554AC1	45,000.00	GM Financial Securitized Term 2021-4 A3 0.68% Due 9/16/2026	0.00	25.50	25.50
11/16/2022	Paydown	362585AC5	25,000.00	GM Financial Securitized ART 2022-2 A3 3.1% Due 2/16/2027	0.00	64.58	64.58
11/18/2022	Interest	3133ENEJ5	560,000.00	FFCB Note 0.875% Due 11/18/2024	0.00	2,450.00	2,450.00
11/18/2022	Paydown	43815EAC8	100,000.00	Honda Auto Receivables 2021-3 A3 0.41% Due 11/18/2025	0.00	34.17	34.17

Exhibit G Cash Flow Report

As of October 31, 2022



Payment Date	Transaction Type	CUSIP	Quantity	Security Description	Principal Amount	Income	Total Amount
11/19/2022	Paydown	3137FBBX3	0.00	FHLMC K068 A2 3.244% Due 8/25/2027	0.00	270.33	270.33
11/19/2022	Paydown	3137BWWD2	0.00	FHLMC K725 A2 3.002% Due 1/25/2024	55.55	98.08	153.63
11/19/2022	Paydown	3137FARE0	0.00	FHLMC K727 A2 2.946% Due 7/25/2024	6,071.89	239.65	6,311.54
11/20/2022	Paydown	92348KAV5	30,000.00	Verizon Master Trust 2022-5 A1A 3.72% Due 7/20/2027	0.00	93.00	93.00
11/20/2022	Paydown	36266FAC3	40,000.00	GM Financial Auto Lease Trust 2022-2 A3 3.42% Due 6/20/2025	0.00	114.00	114.00
11/25/2022	Paydown	3137FARE0	86,590.20	FHLMC K727 A2 2.946% Due 7/25/2024	0.00	212.58	212.58
11/25/2022	Paydown	3137FBBX3	100,000.00	FHLMC K068 A2 3.244% Due 8/25/2027	0.00	270.33	270.33
11/25/2022	Paydown	3137BWWD2	39,150.56	FHLMC K725 A2 3.002% Due 1/25/2024	0.00	97.94	97.94
11/25/2022	Paydown	05601XAC3	100,000.00	BMW Vehicle Lease Trust 2022-1 A3 1.1% Due 3/25/2025	0.00	91.67	91.67
11/30/2022	Interest	912828ZT0	280,000.00	US Treasury Note 0.25% Due 5/31/2025	0.00	350.00	350.00
NOV 2022					6,127.44	13,321.66	19,449.10
12/01/2022	Interest	438516CB0	100,000.00	Honeywell Intl Callable Note Cont 5/1/2025 1.35% Due 6/1/2025	0.00	675.00	675.00
12/13/2022	Interest	06406RBF3	95,000.00	Bank of NY Mellon Corp Callable Note Cont 6/13/2024 3.43% Due 6/13/2025	0.00	1,629.25	1,629.25
12/15/2022	Interest	91282CBA8	210,000.00	US Treasury Note 0.125% Due 12/15/2023	0.00	131.25	131.25
12/15/2022	Paydown	47800AAC4	35,000.00	John Deere Owner Trust 2022-B A3 3.74% Due 2/16/2027	0.00	109.08	109.08
12/15/2022	Paydown	58769KAD6	55,000.00	Mercedes-Benz Auto Lease Trust 2021-B A3 0.4% Due 11/15/2024	0.00	18.33	18.33
12/15/2022	Paydown	02589BAA8	100,000.00	American Express Credit Accoun 22-1 A 2.21% Due 3/15/2027	0.00	184.17	184.17

Exhibit G Cash Flow Report

As of October 31, 2022



Payment Date	Transaction Type	CUSIP	Quantity	Security Description	Principal Amount	Income	Total Amount
12/15/2022	Paydown	89238FAD5	30,000.00	Toyota Auto Receivables OT 2022-B A3 2.93% Due 9/15/2026	0.00	73.25	73.25
12/16/2022	Paydown	362554AC1	45,000.00	GM Financial Securitized Term 2021-4 A3 0.68% Due 9/16/2026	0.00	25.50	25.50
12/16/2022	Paydown	362585AC5	25,000.00	GM Financial Securitized ART 2022-2 A3 3.1% Due 2/16/2027	0.00	64.58	64.58
12/18/2022	Paydown	43815EAC8	100,000.00	Honda Auto Receivables 2021-3 A3 0.41% Due 11/18/2025	0.00	34.17	34.17
12/19/2022	Interest	06051GJD2	140,000.00	Bank of America Corp Callable Note Cont 6/19/2025 1.319% Due 6/19/2026	0.00	923.30	923.30
12/20/2022	Paydown	36266FAC3	40,000.00	GM Financial Auto Lease Trust 2022-2 A3 3.42% Due 6/20/2025	0.00	114.00	114.00
12/20/2022	Paydown	92348KAV5	30,000.00	Verizon Master Trust 2022-5 A1A 3.72% Due 7/20/2027	0.00	93.00	93.00
12/25/2022	Paydown	3137FBBX3	100,000.00	FHLMC K068 A2 3.244% Due 8/25/2027	0.00	270.33	270.33
12/25/2022	Paydown	05601XAC3	100,000.00	BMW Vehicle Lease Trust 2022-1 A3 1.1% Due 3/25/2025	0.00	91.67	91.67
12/25/2022	Paydown	3137BWWD2	39,150.56	FHLMC K725 A2 3.002% Due 1/25/2024	0.00	97.94	97.94
12/25/2022	Paydown	3137FARE0	86,590.20	FHLMC K727 A2 2.946% Due 7/25/2024	0.00	212.58	212.58
12/28/2022	Interest	3130ASDS5	95,000.00	FHLB Note 2.75% Due 6/28/2024	0.00	1,436.88	1,436.88
12/31/2022	Interest	912828YY0	280,000.00	US Treasury Note 1.75% Due 12/31/2024	0.00	2,450.00	2,450.00
12/31/2022	Interest	91282CDQ1	280,000.00	US Treasury Note 1.25% Due 12/31/2026	0.00	1,750.00	1,750.00
DEC 2022					0.00	10,384.28	10,384.28
01/08/2023	Interest	02665WDL2	100,000.00	American Honda Finance Note 1.2% Due 7/8/2025	0.00	600.00	600.00
01/15/2023	Interest	756109AS3	110,000.00	Realty Income Corp Callable Note Cont 10/15/2026 3% Due 1/15/2027	0.00	1,650.00	1,650.00

Exhibit G Cash Flow Report

As of October 31, 2022



Payment Date	Transaction Type	CUSIP	Quantity	Security Description	Principal Amount	Income	Total Amount
01/15/2023	Interest	79466LAG9	140,000.00	Salesforce.com Inc Callable Note Cont 7/15/2022 0.625% Due 7/15/2024	0.00	437.50	437.50
01/15/2023	Paydown	89238FAD5	30,000.00	Toyota Auto Receivables OT 2022-B A3 2.93% Due 9/15/2026	0.00	73.25	73.25
01/15/2023	Paydown	02589BAA8	100,000.00	American Express Credit Accoun 22-1 A 2.21% Due 3/15/2027	0.00	184.17	184.17
01/15/2023	Paydown	58769KAD6	55,000.00	Mercedes-Benz Auto Lease Trust 2021-B A3 0.4% Due 11/15/2024	4,228.45	18.33	4,246.78
01/15/2023	Paydown	47800AAC4	35,000.00	John Deere Owner Trust 2022-B A3 3.74% Due 2/16/2027	0.00	109.08	109.08
01/16/2023	Paydown	362554AC1	45,000.00	GM Financial Securitized Term 2021-4 A3 0.68% Due 9/16/2026	0.00	25.50	25.50
01/16/2023	Paydown	362585AC5	25,000.00	GM Financial Securitized ART 2022-2 A3 3.1% Due 2/16/2027	0.00	64.58	64.58
01/17/2023	Interest	61747YET8	100,000.00	Morgan Stanley Callable Note Cont 7/17/2025 4.679% Due 7/17/2026	0.00	2,300.51	2,300.51
01/18/2023	Paydown	43815EAC8	100,000.00	Honda Auto Receivables 2021-3 A3 0.41% Due 11/18/2025	0.00	34.17	34.17
01/20/2023	Paydown	92348KAV5	30,000.00	Verizon Master Trust 2022-5 A1A 3.72% Due 7/20/2027	0.00	93.00	93.00
01/20/2023	Paydown	36266FAC3	40,000.00	GM Financial Auto Lease Trust 2022-2 A3 3.42% Due 6/20/2025	0.00	114.00	114.00
01/25/2023	Paydown	3137BWWD2	39,150.56	FHLMC K725 A2 3.002% Due 1/25/2024	0.00	97.94	97.94
01/25/2023	Paydown	3137FARE0	86,590.20	FHLMC K727 A2 2.946% Due 7/25/2024	0.00	212.58	212.58
01/25/2023	Paydown	3137FBBX3	100,000.00	FHLMC K068 A2 3.244% Due 8/25/2027	0.00	270.33	270.33
01/25/2023	Paydown	05601XAC3	100,000.00	BMW Vehicle Lease Trust 2022-1 A3 1.1% Due 3/25/2025	0.00	91.67	91.67
01/31/2023	Interest	91282CAB7	280,000.00	US Treasury Note 0.25% Due 7/31/2025	0.00	350.00	350.00
JAN 2023					4,228.45	6,726.61	10,955.06

Exhibit G Cash Flow Report

As of October 31, 2022



Payment Date	Transaction Type	CUSIP	Quantity	Security Description	Principal Amount	Income	Total Amount
02/05/2023	Interest	89788MAA0	100,000.00	Truist Financial Corp Callable Note Cont 07/03/2025 1.2% Due 8/5/2025	0.00	600.00	600.00
02/15/2023	Interest	9128282R0	150,000.00	US Treasury Note 2.25% Due 8/15/2027	0.00	1,687.50	1,687.50
02/15/2023	Interest	91282CBM2	225,000.00	US Treasury Note 0.125% Due 2/15/2024	0.00	140.63	140.63
02/15/2023	Interest	91282CCT6	280,000.00	US Treasury Note 0.375% Due 8/15/2024	0.00	525.00	525.00
02/15/2023	Paydown	02589BAA8	100,000.00	American Express Credit Accoun 22-1 A 2.21% Due 3/15/2027	0.00	184.17	184.17
02/15/2023	Paydown	47800AAC4	35,000.00	John Deere Owner Trust 2022-B A3 3.74% Due 2/16/2027	0.00	109.08	109.08
02/15/2023	Paydown	58769KAD6	55,000.00	Mercedes-Benz Auto Lease Trust 2021-B A3 0.4% Due 11/15/2024	4,228.83	16.92	4,245.75
02/15/2023	Paydown	89238FAD5	30,000.00	Toyota Auto Receivables OT 2022-B A3 2.93% Due 9/15/2026	0.00	73.25	73.25
02/16/2023	Paydown	362585AC5	25,000.00	GM Financial Securitized ART 2022-2 A3 3.1% Due 2/16/2027	0.00	64.58	64.58
02/16/2023	Paydown	362554AC1	45,000.00	GM Financial Securitized Term 2021-4 A3 0.68% Due 9/16/2026	0.00	25.50	25.50
02/18/2023	Paydown	43815EAC8	100,000.00	Honda Auto Receivables 2021-3 A3 0.41% Due 11/18/2025	0.00	34.17	34.17
02/20/2023	Paydown	36266FAC3	40,000.00	GM Financial Auto Lease Trust 2022-2 A3 3.42% Due 6/20/2025	0.00	114.00	114.00
02/20/2023	Paydown	92348KAV5	30,000.00	Verizon Master Trust 2022-5 A1A 3.72% Due 7/20/2027	0.00	93.00	93.00
02/25/2023	Paydown	3137FBBX3	100,000.00	FHLMC K068 A2 3.244% Due 8/25/2027	0.00	270.33	270.33
02/25/2023	Paydown	05601XAC3	100,000.00	BMW Vehicle Lease Trust 2022-1 A3 1.1% Due 3/25/2025	0.00	91.67	91.67
02/25/2023	Paydown	3137BWWD2	39,150.56	FHLMC K725 A2 3.002% Due 1/25/2024	0.00	97.94	97.94
02/25/2023	Paydown	3137FARE0	86,590.20	FHLMC K727 A2 2.946% Due 7/25/2024	4,676.60	212.58	4,889.18

Exhibit G Cash Flow Report

As of October 31, 2022



Payment Date	Transaction Type	CUSIP	Quantity	Security Description	Principal Amount	Income	Total Amount
02/28/2023	Interest	91282CCW9	280,000.00	US Treasury Note 0.75% Due 8/31/2026	0.00	1,050.00	1,050.00
02/28/2023	Interest	91282CCU3	280,000.00	US Treasury Note 0.125% Due 8/31/2023	0.00	175.00	175.00
FEB 2023					8,905.43	5,565.32	14,470.75
03/10/2023	Interest	24422EVU0	140,000.00	John Deere Capital Corp Note 0.625% Due 9/10/2024	0.00	437.50	437.50
03/15/2023	Interest	91282CBR1	280,000.00	US Treasury Note 0.25% Due 3/15/2024	0.00	350.00	350.00
03/15/2023	Paydown	89238FAD5	30,000.00	Toyota Auto Receivables OT 2022-B A3 2.93% Due 9/15/2026	0.00	73.25	73.25
03/15/2023	Paydown	02589BAA8	100,000.00	American Express Credit Accoun 22-1 A 2.21% Due 3/15/2027	0.00	184.17	184.17
03/15/2023	Paydown	58769KAD6	55,000.00	Mercedes-Benz Auto Lease Trust 2021-B A3 0.4% Due 11/15/2024	4,229.22	15.51	4,244.73
03/15/2023	Paydown	47800AAC4	35,000.00	John Deere Owner Trust 2022-B A3 3.74% Due 2/16/2027	0.00	109.08	109.08
03/16/2023	Paydown	362585AC5	25,000.00	GM Financial Securitized ART 2022-2 A3 3.1% Due 2/16/2027	0.00	64.58	64.58
03/16/2023	Paydown	362554AC1	45,000.00	GM Financial Securitized Term 2021-4 A3 0.68% Due 9/16/2026	0.00	25.50	25.50
03/18/2023	Interest	808513BN4	150,000.00	Charles Schwab Corp Callable Note Cont 2/18/2024 0.75% Due 3/18/2024	0.00	562.50	562.50
03/18/2023	Paydown	43815EAC8	100,000.00	Honda Auto Receivables 2021-3 A3 0.41% Due 11/18/2025	4,752.38	34.17	4,786.55
03/20/2023	Paydown	92348KAV5	30,000.00	Verizon Master Trust 2022-5 A1A 3.72% Due 7/20/2027	0.00	93.00	93.00
03/20/2023	Paydown	36266FAC3	40,000.00	GM Financial Auto Lease Trust 2022-2 A3 3.42% Due 6/20/2025	0.00	114.00	114.00
03/22/2023	Interest	89236TJZ9	65,000.00	Toyota Motor Credit Corp Note 3.05% Due 3/22/2027	0.00	991.25	991.25
03/25/2023	Paydown	05601XAC3	100,000.00	BMW Vehicle Lease Trust 2022-1 A3 1.1% Due 3/25/2025	0.00	91.67	91.67

Exhibit G Cash Flow Report

As of October 31, 2022



Payment Date	Transaction Type	CUSIP	Quantity	Security Description	Principal Amount	Income	Total Amount
03/25/2023	Paydown	3137BWWD2	39,150.56	FHLMC K725 A2 3.002% Due 1/25/2024	0.00	97.94	97.94
03/25/2023	Paydown	3137FBBX3	100,000.00	FHLMC K068 A2 3.244% Due 8/25/2027	0.00	270.33	270.33
03/25/2023	Paydown	3137FARE0	86,590.20	FHLMC K727 A2 2.946% Due 7/25/2024	4,692.09	201.10	4,893.19
03/31/2023	Interest	912828ZE3	210,000.00	US Treasury Note 0.625% Due 3/31/2027	0.00	656.25	656.25
MAR 2023					13,673.69	4,371.80	18,045.49
04/01/2023	Interest	74340XBK6	85,000.00	Prologis LP Callable Note Cont 7/1/2026 3.25% Due 10/1/2026	0.00	1,381.25	1,381.25
04/07/2023	Interest	69371RR73	75,000.00	Paccar Financial Corp Note 2.85% Due 4/7/2025	0.00	1,068.75	1,068.75
04/13/2023	Interest	023135CE4	20,000.00	Amazon.com Inc Note 3% Due 4/13/2025	0.00	300.00	300.00
04/15/2023	Interest	437076CM2	70,000.00	Home Depot Callable Note Cont 3/15/2025 2.7% Due 4/15/2025	0.00	945.00	945.00
04/15/2023	Paydown	47800AAC4	35,000.00	John Deere Owner Trust 2022-B A3 3.74% Due 2/16/2027	0.00	109.08	109.08
04/15/2023	Paydown	02589BAA8	100,000.00	American Express Credit Accoun 22-1 A 2.21% Due 3/15/2027	0.00	184.17	184.17
04/15/2023	Paydown	58769KAD6	55,000.00	Mercedes-Benz Auto Lease Trust 2021-B A3 0.4% Due 11/15/2024	4,229.61	14.10	4,243.71
04/15/2023	Paydown	89238FAD5	30,000.00	Toyota Auto Receivables OT 2022-B A3 2.93% Due 9/15/2026	0.00	73.25	73.25
04/16/2023	Interest	3137EAEY1	280,000.00	FHLMC Note 0.125% Due 10/16/2023	0.00	175.00	175.00
04/16/2023	Paydown	362554AC1	45,000.00	GM Financial Securitized Term 2021-4 A3 0.68% Due 9/16/2026	0.00	25.50	25.50
04/16/2023	Paydown	362585AC5	25,000.00	GM Financial Securitized ART 2022-2 A3 3.1% Due 2/16/2027	0.00	64.58	64.58
04/18/2023	Paydown	43815EAC8	100,000.00	Honda Auto Receivables 2021-3 A3 0.41% Due 11/18/2025	4,753.34	32.54	4,785.88

Exhibit G Cash Flow Report

As of October 31, 2022



Payment Date	Transaction Type	CUSIP	Quantity	Security Description	Principal Amount	Income	Total Amount
04/20/2023	Paydown	36266FAC3	40,000.00	GM Financial Auto Lease Trust 2022-2 A3 3.42% Due 6/20/2025	0.00	114.00	114.00
04/20/2023	Paydown	92348KAV5	30,000.00	Verizon Master Trust 2022-5 A1A 3.72% Due 7/20/2027	0.00	93.00	93.00
04/22/2023	Interest	46647PBK1	135,000.00	JP Morgan Chase & Co Callable Note Cont 4/22/2025 2.083% Due 4/22/2026	0.00	1,406.03	1,406.03
04/25/2023	Paydown	05601XAC3	100,000.00	BMW Vehicle Lease Trust 2022-1 A3 1.1% Due 3/25/2025	0.00	91.67	91.67
04/25/2023	Paydown	3137BWWD2	39,150.56	FHLMC K725 A2 3.002% Due 1/25/2024	0.00	97.94	97.94
04/25/2023	Paydown	3137FBBX3	100,000.00	FHLMC K068 A2 3.244% Due 8/25/2027	0.00	270.33	270.33
04/25/2023	Paydown	3137FARE0	86,590.20	FHLMC K727 A2 2.946% Due 7/25/2024	4,707.62	189.58	4,897.20
04/30/2023	Interest	9128283D0	280,000.00	US Treasury Note 2.25% Due 10/31/2024	0.00	3,150.00	3,150.00
04/30/2023	Interest	91282CAT8	280,000.00	US Treasury Note 0.25% Due 10/31/2025	0.00	350.00	350.00
APR 2023					13,690.57	10,135.77	23,826.34
05/03/2023	Maturity	037833AK6	100,000.00	Apple Inc Note 2.4% Due 5/3/2023	100,000.00	1,200.00	101,200.00
05/07/2023	Interest	3135G06G3	280,000.00	FNMA Note 0.5% Due 11/7/2025	0.00	700.00	700.00
05/08/2023	Interest	14913Q3B3	140,000.00	Caterpillar Finl Service Note 2.15% Due 11/8/2024	0.00	1,505.00	1,505.00
05/08/2023	Interest	3130APQ81	100,000.00	FHLB Callable Note Mnthly 12/8/2021 1% Due 11/8/2024	0.00	500.00	500.00
05/10/2023	Interest	665859AW4	35,000.00	Northern Trust Company Callable Note Cont 4/10/2027 4% Due 5/10/2027	0.00	700.00	700.00
05/12/2023	Interest	023135BW5	140,000.00	Amazon.com Inc Note 0.45% Due 5/12/2024	0.00	315.00	315.00
05/15/2023	Interest	912828U24	280,000.00	US Treasury Note 2% Due 11/15/2026	0.00	2,800.00	2,800.00

Exhibit G Cash Flow Report

As of October 31, 2022



Payment Date	Transaction Type	CUSIP	Quantity	Security Description	Principal Amount	Income	Total Amount
05/15/2023	Interest	91324PEC2	140,000.00	United Health Group Inc Callable Note Cont 4/15/2026 1.15% Due 5/15/2026	0.00	805.00	805.00
05/15/2023	Paydown	47800AAC4	35,000.00	John Deere Owner Trust 2022-B A3 3.74% Due 2/16/2027	0.00	109.08	109.08
05/15/2023	Paydown	02589BAA8	100,000.00	American Express Credit Accoun 22-1 A 2.21% Due 3/15/2027	0.00	184.17	184.17
05/15/2023	Paydown	58769KAD6	55,000.00	Mercedes-Benz Auto Lease Trust 2021-B A3 0.4% Due 11/15/2024	4,230.00	12.69	4,242.69
05/15/2023	Paydown	89238FAD5	30,000.00	Toyota Auto Receivables OT 2022-B A3 2.93% Due 9/15/2026	0.00	73.25	73.25
05/16/2023	Paydown	362554AC1	45,000.00	GM Financial Securitized Term 2021-4 A3 0.68% Due 9/16/2026	0.00	25.50	25.50
05/16/2023	Paydown	362585AC5	25,000.00	GM Financial Securitized ART 2022-2 A3 3.1% Due 2/16/2027	0.00	64.58	64.58
05/18/2023	Interest	3133ENEJ5	560,000.00	FFCB Note 0.875% Due 11/18/2024	0.00	2,450.00	2,450.00
05/18/2023	Paydown	43815EAC8	100,000.00	Honda Auto Receivables 2021-3 A3 0.41% Due 11/18/2025	4,754.29	30.92	4,785.21
05/20/2023	Paydown	36266FAC3	40,000.00	GM Financial Auto Lease Trust 2022-2 A3 3.42% Due 6/20/2025	0.00	114.00	114.00
05/20/2023	Paydown	92348KAV5	30,000.00	Verizon Master Trust 2022-5 A1A 3.72% Due 7/20/2027	0.00	93.00	93.00
05/25/2023	Paydown	3137BWWD2	39,150.56	FHLMC K725 A2 3.002% Due 1/25/2024	0.00	97.94	97.94
05/25/2023	Paydown	3137FARE0	86,590.20	FHLMC K727 A2 2.946% Due 7/25/2024	4,723.21	178.02	4,901.23
05/25/2023	Paydown	3137FBBX3	100,000.00	FHLMC K068 A2 3.244% Due 8/25/2027	0.00	270.33	270.33
05/25/2023	Paydown	05601XAC3	100,000.00	BMW Vehicle Lease Trust 2022-1 A3 1.1% Due 3/25/2025	9,044.41	91.67	9,136.08
05/31/2023	Interest	912828ZT0	280,000.00	US Treasury Note 0.25% Due 5/31/2025	0.00	350.00	350.00
MAY 2023					122,751.91	12,670.15	135,422.06

Exhibit G Cash Flow Report

As of October 31, 2022



Payment Date	Transaction Type	CUSIP	Quantity	Security Description	Principal Amount	Income	Total Amount
06/01/2023	Interest	438516CB0	100,000.00	Honeywell Intl Callable Note Cont 5/1/2025 1.35% Due 6/1/2025	0.00	675.00	675.00
06/13/2023	Interest	06406RBF3	95,000.00	Bank of NY Mellon Corp Callable Note Cont 6/13/2024 3.43% Due 6/13/2025	0.00	1,629.25	1,629.25
06/15/2023	Interest	91282CBA8	210,000.00	US Treasury Note 0.125% Due 12/15/2023	0.00	131.25	131.25
06/15/2023	Paydown	89238FAD5	30,000.00	Toyota Auto Receivables OT 2022-B A3 2.93% Due 9/15/2026	0.00	73.25	73.25
06/15/2023	Paydown	02589BAA8	100,000.00	American Express Credit Accoun 22-1 A 2.21% Due 3/15/2027	0.00	184.17	184.17
06/15/2023	Paydown	47800AAC4	35,000.00	John Deere Owner Trust 2022-B A3 3.74% Due 2/16/2027	0.00	109.08	109.08
06/15/2023	Paydown	58769KAD6	55,000.00	Mercedes-Benz Auto Lease Trust 2021-B A3 0.4% Due 11/15/2024	4,230.39	11.28	4,241.67
06/16/2023	Paydown	362554AC1	45,000.00	GM Financial Securitized Term 2021-4 A3 0.68% Due 9/16/2026	0.00	25.50	25.50
06/16/2023	Paydown	362585AC5	25,000.00	GM Financial Securitized ART 2022-2 A3 3.1% Due 2/16/2027	0.00	64.58	64.58
06/18/2023	Paydown	43815EAC8	100,000.00	Honda Auto Receivables 2021-3 A3 0.41% Due 11/18/2025	4,755.24	29.29	4,784.53
06/19/2023	Interest	06051GJD2	140,000.00	Bank of America Corp Callable Note Cont 6/19/2025 1.319% Due 6/19/2026	0.00	923.30	923.30
06/20/2023	Paydown	36266FAC3	40,000.00	GM Financial Auto Lease Trust 2022-2 A3 3.42% Due 6/20/2025	0.00	114.00	114.00
06/20/2023	Paydown	92348KAV5	30,000.00	Verizon Master Trust 2022-5 A1A 3.72% Due 7/20/2027	0.00	93.00	93.00
06/25/2023	Paydown	3137FBBX3	100,000.00	FHLMC K068 A2 3.244% Due 8/25/2027	0.00	270.33	270.33
06/25/2023	Paydown	3137BWWD2	39,150.56	FHLMC K725 A2 3.002% Due 1/25/2024	0.00	97.94	97.94
06/25/2023	Paydown	3137FARE0	86,590.20	FHLMC K727 A2 2.946% Due 7/25/2024	4,738.84	166.43	4,905.27

Exhibit G Cash Flow Report

As of October 31, 2022



Payment Date	Transaction Type	CUSIP	Quantity	Security Description	Principal Amount	Income	Total Amount
06/25/2023	Paydown	05601XAC3	100,000.00	BMW Vehicle Lease Trust 2022-1 A3 1.1% Due 3/25/2025	9,053.68	83.38	9,137.06
06/28/2023	Interest	3130ASDS5	95,000.00	FHLB Note 2.75% Due 6/28/2024	0.00	1,306.25	1,306.25
06/30/2023	Interest	912828YY0	280,000.00	US Treasury Note 1.75% Due 12/31/2024	0.00	2,450.00	2,450.00
06/30/2023	Interest	91282CDQ1	280,000.00	US Treasury Note 1.25% Due 12/31/2026	0.00	1,750.00	1,750.00
JUN 2023					22,778.15	10,187.28	32,965.43
07/08/2023	Interest	02665WDL2	100,000.00	American Honda Finance Note 1.2% Due 7/8/2025	0.00	600.00	600.00
07/15/2023	Interest	756109AS3	110,000.00	Realty Income Corp Callable Note Cont 10/15/2026 3% Due 1/15/2027	0.00	1,650.00	1,650.00
07/15/2023	Interest	79466LAG9	140,000.00	Salesforce.com Inc Callable Note Cont 7/15/2022 0.625% Due 7/15/2024	0.00	437.50	437.50
07/15/2023	Paydown	47800AAC4	35,000.00	John Deere Owner Trust 2022-B A3 3.74% Due 2/16/2027	0.00	109.08	109.08
07/15/2023	Paydown	89238FAD5	30,000.00	Toyota Auto Receivables OT 2022-B A3 2.93% Due 9/15/2026	0.00	73.25	73.25
07/15/2023	Paydown	02589BAA8	100,000.00	American Express Credit Accoun 22-1 A 2.21% Due 3/15/2027	0.00	184.17	184.17
07/15/2023	Paydown	58769KAD6	55,000.00	Mercedes-Benz Auto Lease Trust 2021-B A3 0.4% Due 11/15/2024	4,230.77	9.87	4,240.64
07/16/2023	Paydown	362585AC5	25,000.00	GM Financial Securitized ART 2022-2 A3 3.1% Due 2/16/2027	0.00	64.58	64.58
07/16/2023	Paydown	362554AC1	45,000.00	GM Financial Securitized Term 2021-4 A3 0.68% Due 9/16/2026	2,137.86	25.50	2,163.36
07/17/2023	Interest	61747YET8	100,000.00	Morgan Stanley Callable Note Cont 7/17/2025 4.679% Due 7/17/2026	0.00	2,339.50	2,339.50
07/18/2023	Paydown	43815EAC8	100,000.00	Honda Auto Receivables 2021-3 A3 0.41% Due 11/18/2025	4,756.19	27.67	4,783.86
07/20/2023	Paydown	36266FAC3	40,000.00	GM Financial Auto Lease Trust 2022-2 A3 3.42% Due 6/20/2025	0.00	114.00	114.00

Exhibit G Cash Flow Report

As of October 31, 2022



Payment Date	Transaction Type	CUSIP	Quantity	Security Description	Principal Amount	Income	Total Amount
07/20/2023	Paydown	92348KAV5	30,000.00	Verizon Master Trust 2022-5 A1A 3.72% Due 7/20/2027	0.00	93.00	93.00
07/25/2023	Paydown	3137BWWD2	39,150.56	FHLMC K725 A2 3.002% Due 1/25/2024	0.00	97.94	97.94
07/25/2023	Paydown	3137FBBX3	100,000.00	FHLMC K068 A2 3.244% Due 8/25/2027	0.00	270.33	270.33
07/25/2023	Paydown	3137FARE0	86,590.20	FHLMC K727 A2 2.946% Due 7/25/2024	4,754.54	154.79	4,909.33
07/25/2023	Paydown	05601XAC3	100,000.00	BMW Vehicle Lease Trust 2022-1 A3 1.1% Due 3/25/2025	9,062.96	75.08	9,138.04
07/31/2023	Interest	91282CAB7	280,000.00	US Treasury Note 0.25% Due 7/31/2025	0.00	350.00	350.00
JUL 2023					24,942.32	6,676.26	31,618.58
08/05/2023	Interest	89788MAA0	100,000.00	Truist Financial Corp Callable Note Cont 07/03/2025 1.2% Due 8/5/2025	0.00	600.00	600.00
08/15/2023	Interest	9128282R0	150,000.00	US Treasury Note 2.25% Due 8/15/2027	0.00	1,687.50	1,687.50
08/15/2023	Interest	91282CBM2	225,000.00	US Treasury Note 0.125% Due 2/15/2024	0.00	140.63	140.63
08/15/2023	Interest	91282CCT6	280,000.00	US Treasury Note 0.375% Due 8/15/2024	0.00	525.00	525.00
08/15/2023	Paydown	47800AAC4	35,000.00	John Deere Owner Trust 2022-B A3 3.74% Due 2/16/2027	0.00	109.08	109.08
08/15/2023	Paydown	58769KAD6	55,000.00	Mercedes-Benz Auto Lease Trust 2021-B A3 0.4% Due 11/15/2024	4,231.16	8.46	4,239.62
08/15/2023	Paydown	89238FAD5	30,000.00	Toyota Auto Receivables OT 2022-B A3 2.93% Due 9/15/2026	0.00	73.25	73.25
08/15/2023	Paydown	02589BAA8	100,000.00	American Express Credit Accoun 22-1 A 2.21% Due 3/15/2027	0.00	184.17	184.17
08/16/2023	Paydown	362554AC1	45,000.00	GM Financial Securitized Term 2021-4 A3 0.68% Due 9/16/2026	2,138.36	24.29	2,162.65
08/16/2023	Paydown	362585AC5	25,000.00	GM Financial Securitized ART 2022-2 A3 3.1% Due 2/16/2027	0.00	64.58	64.58

Exhibit G Cash Flow Report

As of October 31, 2022



Payment Date	Transaction Type	CUSIP	Quantity	Security Description	Principal Amount	Income	Total Amount
08/18/2023	Paydown	43815EAC8	100,000.00	Honda Auto Receivables 2021-3 A3 0.41% Due 11/18/2025	4,757.14	26.05	4,783.19
08/20/2023	Paydown	36266FAC3	40,000.00	GM Financial Auto Lease Trust 2022-2 A3 3.42% Due 6/20/2025	0.00	114.00	114.00
08/20/2023	Paydown	92348KAV5	30,000.00	Verizon Master Trust 2022-5 A1A 3.72% Due 7/20/2027	0.00	93.00	93.00
08/25/2023	Paydown	3137FBBX3	100,000.00	FHLMC K068 A2 3.244% Due 8/25/2027	0.00	270.33	270.33
08/25/2023	Paydown	3137BWWD2	39,150.56	FHLMC K725 A2 3.002% Due 1/25/2024	0.00	97.94	97.94
08/25/2023	Paydown	3137FARE0	86,590.20	FHLMC K727 A2 2.946% Due 7/25/2024	4,770.28	143.12	4,913.40
08/25/2023	Paydown	05601XAC3	100,000.00	BMW Vehicle Lease Trust 2022-1 A3 1.1% Due 3/25/2025	9,072.25	66.77	9,139.02
08/31/2023	Interest	91282CCW9	280,000.00	US Treasury Note 0.75% Due 8/31/2026	0.00	1,050.00	1,050.00
08/31/2023	Maturity	91282CCU3	280,000.00	US Treasury Note 0.125% Due 8/31/2023	280,000.00	175.00	280,175.00
AUG 2023					304,969.19	5,453.17	310,422.36
09/10/2023	Interest	24422EVU0	140,000.00	John Deere Capital Corp Note 0.625% Due 9/10/2024	0.00	437.50	437.50
09/15/2023	Interest	91282CBR1	280,000.00	US Treasury Note 0.25% Due 3/15/2024	0.00	350.00	350.00
09/15/2023	Paydown	02589BAA8	100,000.00	American Express Credit Accoun 22-1 A 2.21% Due 3/15/2027	0.00	184.17	184.17
09/15/2023	Paydown	58769KAD6	55,000.00	Mercedes-Benz Auto Lease Trust 2021-B A3 0.4% Due 11/15/2024	4,231.55	7.05	4,238.60
09/15/2023	Paydown	47800AAC4	35,000.00	John Deere Owner Trust 2022-B A3 3.74% Due 2/16/2027	0.00	109.08	109.08
09/15/2023	Paydown	89238FAD5	30,000.00	Toyota Auto Receivables OT 2022-B A3 2.93% Due 9/15/2026	0.00	73.25	73.25
09/16/2023	Paydown	362585AC5	25,000.00	GM Financial Securitized ART 2022-2 A3 3.1% Due 2/16/2027	0.00	64.58	64.58

Exhibit G Cash Flow Report

As of October 31, 2022



Payment Date	Transaction Type	CUSIP	Quantity	Security Description	Principal Amount	Income	Total Amount
09/16/2023	Paydown	362554AC1	45,000.00	GM Financial Securitized Term 2021-4 A3 0.68% Due 9/16/2026	2,138.86	23.08	2,161.94
09/18/2023	Interest	808513BN4	150,000.00	Charles Schwab Corp Callable Note Cont 2/18/2024 0.75% Due 3/18/2024	0.00	562.50	562.50
09/18/2023	Paydown	43815EAC8	100,000.00	Honda Auto Receivables 2021-3 A3 0.41% Due 11/18/2025	4,758.10	24.42	4,782.52
09/20/2023	Paydown	36266FAC3	40,000.00	GM Financial Auto Lease Trust 2022-2 A3 3.42% Due 6/20/2025	0.00	114.00	114.00
09/20/2023	Paydown	92348KAV5	30,000.00	Verizon Master Trust 2022-5 A1A 3.72% Due 7/20/2027	0.00	93.00	93.00
09/22/2023	Interest	89236TJZ9	65,000.00	Toyota Motor Credit Corp Note 3.05% Due 3/22/2027	0.00	991.25	991.25
09/25/2023	Paydown	3137FARE0	86,590.20	FHLMC K727 A2 2.946% Due 7/25/2024	4,786.07	131.41	4,917.48
09/25/2023	Paydown	3137FBBX3	100,000.00	FHLMC K068 A2 3.244% Due 8/25/2027	0.00	270.33	270.33
09/25/2023	Paydown	05601XAC3	100,000.00	BMW Vehicle Lease Trust 2022-1 A3 1.1% Due 3/25/2025	9,081.56	58.45	9,140.01
09/25/2023	Paydown	3137BWWD2	39,150.56	FHLMC K725 A2 3.002% Due 1/25/2024	0.00	97.94	97.94
09/30/2023	Interest	912828ZE3	210,000.00	US Treasury Note 0.625% Due 3/31/2027	0.00	656.25	656.25
SEP 2023					24,996.14	4,248.26	29,244.40
10/01/2023	Interest	74340XBK6	85,000.00	Prologis LP Callable Note Cont 7/1/2026 3.25% Due 10/1/2026	0.00	1,381.25	1,381.25
10/07/2023	Interest	69371RR73	75,000.00	Paccar Financial Corp Note 2.85% Due 4/7/2025	0.00	1,068.75	1,068.75
10/13/2023	Interest	023135CE4	20,000.00	Amazon.com Inc Note 3% Due 4/13/2025	0.00	300.00	300.00
10/15/2023	Interest	437076CM2	70,000.00	Home Depot Callable Note Cont 3/15/2025 2.7% Due 4/15/2025	0.00	945.00	945.00
10/15/2023	Paydown	47800AAC4	35,000.00	John Deere Owner Trust 2022-B A3 3.74% Due 2/16/2027	0.00	109.08	109.08

Exhibit G Cash Flow Report

As of October 31, 2022



Payment Date	Transaction Type	CUSIP	Quantity	Security Description	Principal Amount	Income	Total Amount
10/15/2023	Paydown	58769KAD6	55,000.00	Mercedes-Benz Auto Lease Trust 2021-B A3 0.4% Due 11/15/2024	4,231.94	5.64	4,237.58
10/15/2023	Paydown	02589BAA8	100,000.00	American Express Credit Accoun 22-1 A 2.21% Due 3/15/2027	0.00	184.17	184.17
10/15/2023	Paydown	89238FAD5	30,000.00	Toyota Auto Receivables OT 2022-B A3 2.93% Due 9/15/2026	0.00	73.25	73.25
10/16/2023	Maturity	3137EAEY1	280,000.00	FHLMC Note 0.125% Due 10/16/2023	280,000.00	175.00	280,175.00
10/16/2023	Paydown	362585AC5	25,000.00	GM Financial Securitized ART 2022-2 A3 3.1% Due 2/16/2027	0.00	64.58	64.58
10/16/2023	Paydown	362554AC1	45,000.00	GM Financial Securitized Term 2021-4 A3 0.68% Due 9/16/2026	2,139.36	21.86	2,161.22
10/18/2023	Paydown	43815EAC8	100,000.00	Honda Auto Receivables 2021-3 A3 0.41% Due 11/18/2025	4,759.05	22.79	4,781.84
10/20/2023	Paydown	92348KAV5	30,000.00	Verizon Master Trust 2022-5 A1A 3.72% Due 7/20/2027	0.00	93.00	93.00
10/20/2023	Paydown	36266FAC3	40,000.00	GM Financial Auto Lease Trust 2022-2 A3 3.42% Due 6/20/2025	0.00	114.00	114.00
10/22/2023	Interest	46647PBK1	135,000.00	JP Morgan Chase & Co Callable Note Cont 4/22/2025 2.083% Due 4/22/2026	0.00	1,406.03	1,406.03
10/25/2023	Paydown	3137BWWD2	39,150.56	FHLMC K725 A2 3.002% Due 1/25/2024	9,737.54	97.94	9,835.48
10/25/2023	Paydown	3137FARE0	86,590.20	FHLMC K727 A2 2.946% Due 7/25/2024	4,801.92	119.66	4,921.58
10/25/2023	Paydown	3137FBBX3	100,000.00	FHLMC K068 A2 3.244% Due 8/25/2027	0.00	270.33	270.33
10/25/2023	Paydown	05601XAC3	100,000.00	BMW Vehicle Lease Trust 2022-1 A3 1.1% Due 3/25/2025	9,090.86	50.13	9,140.99
10/31/2023	Interest	9128283D0	280,000.00	US Treasury Note 2.25% Due 10/31/2024	0.00	3,150.00	3,150.00
10/31/2023	Interest	91282CAT8	280,000.00	US Treasury Note 0.25% Due 10/31/2025	0.00	350.00	350.00
OCT 2023					314,760.67	10,002.46	324,763.13
TOTAL					861,823.96	99,743.02	961,566.98

Exhibit G Important Disclosures





Chandler Asset Management, Inc. ("Chandler") is an SEC registered investment adviser. For additional information about our firm, please see our current disclosures (Form ADV). To obtain a copy of our current disclosures, you may contact your client service representative by calling the number on the front of this statement or you may visit our website at www.chandlerasset.com.

Information contained in this monthly statement is confidential and is provided for informational purposes only and should not be construed as specific investment or legal advice. The information contained herein was obtained from sources believed to be reliable as of the date of this statement, but may become outdated or superseded at any time without notice.

Custody: Your qualified custodian bank maintains control of all assets reflected in this statement and we urge you to compare this statement to the one you receive from your qualified custodian. Chandler does not have any authority to withdraw or deposit funds from/to the custodian account.

Valuation: Prices are provided by IDC, an independent pricing source. In the event IDC does not provide a price or if the price provided is not reflective of fair market value, Chandler will obtain pricing from an alternative approved third party pricing source in accordance with our written valuation policy and procedures. Our valuation procedures are also disclosed in Item 5 of our Form ADV Part 2A.

Performance: Performance results are presented gross-of-advisory fees and represent the client's Total Return. The deduction of advisory fees lowers performance results. These results include the reinvestment of dividends and other earnings. Past performance may not be indicative of future results. Therefore, clients should not assume that future performance of any specific investment or investment strategy will be profitable or equal to past performance levels. All investment strategies have the potential for profit or loss. Economic factors, market conditions or changes in investment strategies, contributions or withdrawals may materially alter the performance and results of your portfolio.

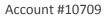
Source ice Data Indices, LLC ("ICE"), used with permission. ICE PERMITS USE OF THE ICE INDICES AND RELATED DATA ON AN "AS IS" BASIS; ICE, ITS AFFILIATES AND THEIR RESPECTIVE THIRD PARTY SUPPLIERS DISCLAIM ANY AND ALL WARRANTIES AND REPRESENTATIONS, EXPRESS AND/OR IMPLIED, INCLUDING ANY WARRANTIES OF MERCHANTABILITY OR FITNESS FOR A PARTICULAR PURPOSE OR USE, INCLUDING THE INDICES, INDEX DATA AND ANY DATA INCLUDED IN, RELATED TO, OR DERIVED THEREFROM. NEITHER ICE DATA, ITS AFFILIATES OR THEIR RESPECTIVE THIRD PARTY PROVIDERS GUARANTEE THE QUALITY, ADEQUACY, ACCURACY, TIMELINESS OR COMPLETENESS OF THE INDICES OR THE INDEX DATA OR ANY COMPONENT THEREOF, AND THE INDICES AND INDEX DATA AND ALL COMPONENTS THEREOF ARE PROVIDED ON AN "AS IS" BASIS AND LICENSEE'S USE IS AT LICENSEE'S OWN RISK. ICE DATA, ITS AFFILIATES AND THEIR RESPECTIVE THIRD PARTY DO NOT SPONSOR, ENDORSE, OR RECOMMEND CHANDLER, OR ANY OF ITS PRODUCTS OR SERVICES.

Index returns assume reinvestment of all distributions. Historical performance results for investment indexes generally do not reflect the deduction of transaction and/or custodial charges or the deduction of an investment management fee, the incurrence of which would have the effect of decreasing historical performance results. It is not possible to invest directly in an index.

Ratings: Ratings information have been provided by Moody's, S&P and Fitch through data feeds we believe to be reliable as of the date of this statement, however we cannot guarantee its accuracy.

Security level ratings for U.S. Agency issued mortgage-backed securities ("MBS") reflect the issuer rating because the securities themselves are not rated. The issuing U.S. Agency guarantees the full and timely payment of both principal and interest and carries a AA+/Aaa/AAA by S&P, Moody's and Fitch respectively.

Exhibit G Benchmark Index & Disclosures



Benchmark Index	Disclosure
ICE BofA 1-5 Yr US Treasury & Agency Index	The ICE BofA 1-5 Year US Treasury & Agency Index tracks the performance of US dollar denominated US Treasury and nonsubordinated US agency debt issued in the US domestic market. Qualifying securities must have an investment grade rating (based on an average of Moody's, S&P and Fitch). Qualifying securities must have at least one year remaining term to final maturity and less than five years remaining term to final maturity, at least 18 months to maturity at time of issuance, a fixed coupon schedule, and a minimum amount outstanding of \$1 billion for sovereigns and \$250 million for agencies.

G



Santa Clara Valley Open Space Authority - Account #10709

MONTHLY ACCOUNT STATEMENT

NOVEMBER 1, 2022 THROUGH NOVEMBER 30, 2022

Chandler Team:

For questions about your account, please call (800) 317-4747,

or contact operations@chandlerasset.com

Custodian

US Bank

Alexander Bazan

(503) 402-5305

CHANDLER ASSET MANAGEMENT chandlerasset.com

Information contained herein is confidential. We urge you to compare this statement to the one you receive from your qualified custodian. Please see Important Disclosures.

Exhibit G Portfolio Summary

As of November 30, 2022



34.0%

26.3%

3.8%

3.6%

2.4%

2.0%

1.8%

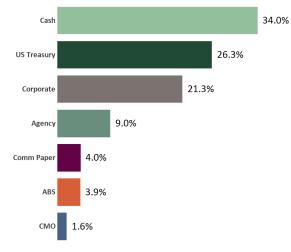
1.4%

75.3%

Account #10709

PORTFOLIO CHARACTERISTICS							
Average Modified Duration	1.36						
Average Coupon	1.11%						
Average Purchase YTM	1.56%						
Average Market YTM	3.05%						
Average S&P/Moody Rating	AA/Aa2						
Average Final Maturity	1.52 yrs						
Average Life	1.40 yrs						

SECTOR ALLOCATION



ACCOUNT SUMMARY Beg. Values End Values as of 10/31/22 as of 11/30/22 Market Value 7,568,333 13,651,888 Accrued Interest 24,046 28,084 13,679,972 Total Market Value 7,592,378 12,304 Income Earned 13,544 Cont/WD 5,999,304 8,183,031 Par 14,228,755 Book Value 8,056,105 14,064,914 Cost Value 8,025,602 14,030,358

MATURITY DISTRIBUTION 34.0% 35% 30% 24.9% 25% 20% 16.5% 15% 7.9% 8.3% 7.7% 10% 5% 0.7% % 1 - 2 2 - 3 5+ 0 - .25 .25 - .5 .5 - 1 3 - 4 4 - 5 Maturity (Yrs)

CREDIT QUALITY (S&P)

Federal Home Loan Bank

TOP ISSUERS

Bank Cash Account

Toyota Motor Corp

MUFG Bank Ltd/NY

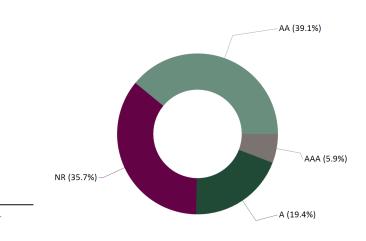
Total

Government of United States

Federal Home Loan Mortgage Corp

Federal National Mortgage Assoc

Federal Farm Credit Bank



PERFORMANCE REVIEW

							Annualized		
TOTAL RATE OF RETURN	1M	3M	YTD	1YR	2YRS	3YRS	5YRS	10YRS	12/31/2021
Santa Clara Valley Open Space Authority	1.01%	-0.94%	-4.95%	N/A	N/A	N/A	N/A	N/A	N/A
ICE BofA 1-3 Yr US Treasury Index	0.63%	-0.65%	-3.85%	N/A	N/A	N/A	N/A	N/A	N/A
ICE BofA 1-5 Yr US Treasury & Agency Index	1.07%	-0.84%	-5.31%	N/A	N/A	N/A	N/A	N/A	N/A

Exhibit G Reconciliation Summary

Account #10709



BOOK VALUE F	RECONCILIATION	
BEGINNING BOOK VALUE		\$8,056,105.03
Acquisition		
+ Security Purchases	\$1,379,034.04	
+ Money Market Fund Purchases	\$12,887.53	
+ Money Market Contributions	\$6,000,000.00	
+ Security Contributions	\$0.00	
+ Security Transfers	\$0.00	
Total Acquisitions		\$7,391,921.57
<u>Dispositions</u>		
- Security Sales	\$0.00	
- Money Market Fund Sales	\$1,386,293.38	
- MMF Withdrawals	\$696.48	
- Security Withdrawals	\$0.00	
- Security Transfers	\$0.00	
- Other Dispositions	\$0.00	
- Maturites	\$0.00	
- Calls	\$0.00	
- Principal Paydowns	\$173.93	
Total Dispositions		\$1,387,163.79
Amortization/Accretion		
+/- Net Accretion	\$4,051.27	
		\$4,051.27
Gain/Loss on Dispositions		
+/- Realized Gain/Loss	\$0.00	
		\$0.00
ENDING BOOK VALUE		\$14,064,914.08

CASH TRANSACTION SUMMARY										
BEGINNING BALANCE		\$27,290.53								
Acquisition										
Contributions	\$6,000,000.00									
Security Sale Proceeds	\$0.00									
Accrued Interest Received	\$0.00									
Interest Received	\$12,713.60									
Dividend Received	\$0.00									
Principal on Maturities	\$0.00									
Interest on Maturities	\$0.00									
Calls/Redemption (Principal)	\$0.00									
Interest from Calls/Redemption	\$0.00									
Principal Paydown	\$173.93									
Total Acquisitions	\$6,012,887.53									
Dispositions										
Withdrawals	\$696.48									
Security Purchase	\$1,379,034.04									
Accrued Interest Paid	\$7,259.34									
Total Dispositions	\$1,386,989.86									
ENDING BOOK VALUE		\$4,653,188.20								

Exhibit G Holdings Report

Account #10709



CUSIP	Security Description	Par Value/Units	Purchase Date Book Yield	Cost Value Book Value	Mkt Price Mkt YTM	Market Value Accrued Int.	% of Port. Gain/Loss	Moody/S&P Fitch	Maturity Duration
ABS									
58769KAD6	Mercedes-Benz Auto Lease Trust 2021- B A3 0.4% Due 11/15/2024	55,000.00	03/22/2022 2.37%	53,614.26 54,141.76	96.60 5.54%	53,131.38 9.78	0.39% (1,010.38)	NR / AAA AAA	1.96 0.66
05601XAC3	BMW Vehicle Lease Trust 2022-1 A3 1.1% Due 3/25/2025	100,000.00	03/29/2022 2.70%	97,562.50 98,386.21	96.27 5.45%	96,265.11 18.33	0.70% (2,121.10)	NR / AAA AAA	2.32 0.87
36266FAC3	GM Financial Auto Lease Trust 2022-2 A3 3.42% Due 6/20/2025	40,000.00	05/03/2022 3.45%	39,995.83 39,996.89	97.50 5.37%	38,999.85 41.80	0.29% (997.04)	NR / AAA AAA	2.56 1.31
43815EAC8	Honda Auto Receivables 2021-3 A3 0.41% Due 11/18/2025	100,000.00	Various 2.52%	96,304.49 97,247.84	94.81 5.60%	94,809.26 14.80	0.69% (2,438.58)	NR / AAA AAA	2.97 1.01
89238FAD5	Toyota Auto Receivables OT 2022-B A3 2.93% Due 9/15/2026	30,000.00	04/07/2022 2.95%	29,999.30 29,999.44	96.27 5.22%	28,879.56 39.07	0.21% (1,119.88)	Aaa / AAA NR	3.79 1.66
362554AC1	GM Financial Securitized Term 2021-4 A3 0.68% Due 9/16/2026	45,000.00	03/22/2022 2.80%	43,038.28 43,492.65	93.87 5.87%	42,242.94 12.75	0.31% (1,249.71)	Aaa / AAA NR	3.80 1.20
362585AC5	GM Financial Securitized ART 2022-2 A3 3.1% Due 2/16/2027	25,000.00	04/05/2022 3.13%	24,994.78 24,995.75	96.61 5.19%	24,152.40 32.29	0.18% (843.35)	Aaa / AAA NR	4.22 1.65
47800AAC4	John Deere Owner Trust 2022-B A3 3.74% Due 2/16/2027	35,000.00	07/12/2022 3.77%	34,996.66 34,997.00	97.59 5.14%	34,157.50 58.18	0.25% (839.50)	Aaa / NR AAA	4.22 1.77
02589BAA8	American Express Credit Accoun 22-1 A 2.21% Due 3/15/2027	100,000.00	03/21/2022 2.69%	98,664.06 98,974.72	94.26 4.92%	94,256.22 98.22	0.69% (4,718.50)	Aaa / NR AAA	4.29 2.17
92348KAV5	Verizon Master Trust 2022-5 A1A 3.72% Due 7/20/2027	30,000.00	08/02/2022 3.75%	29,998.68 29,998.83	98.12 5.16%	29,435.53 34.10	0.22% (563.30)	NR / AAA AAA	4.64 1.62
Total ABS		560,000.00	2.85%	549,168.84 552,231.09	5.36%	536,329.75 359.32	3.92% (15,901.34)	Aaa / AAA AAA	3.29 1.34
AGENCY									
3137EAEY1	FHLMC Note 0.125% Due 10/16/2023	280,000.00	12/03/2021 0.63%	277,393.20 278,775.30	95.98 4.85%	268,752.40 43.75	1.96% (10,022.90)	Aaa / AA+ AAA	0.88 0.86
3130ASDS5	FHLB Note 2.75% Due 6/28/2024	95,000.00	06/09/2022 2.87%	94,779.60 94,830.80	97.22 4.60%	92,354.92 1,240.94	0.68% (2,475.88)	Aaa / AA+ NR	1.58 1.50
3130APQ81	FHLB Callable Note Mnthly 12/8/2021 1% Due 11/8/2024	100,000.00	08/01/2022 3.11%	95,422.00 96,090.20	93.37 4.62%	93,366.10 63.89	0.68% (2,724.10)	Aaa / AA+ NR	1.94 1.88

Exhibit G Holdings Report

Account #10709



CUSIP	Security Description	Par Value/Units	Purchase Date Book Yield	Cost Value Book Value	Mkt Price Mkt YTM	Market Value Accrued Int.	% of Port. Gain/Loss	Moody/S&P Fitch	Maturity Duration
AGENCY									
3133ENEJ5	FFCB Note 0.875% Due 11/18/2024	560,000.00	Various 0.92%	559,210.40 559,479.90	93.31 4.47%	522,527.04 176.94	3.82% (36,952.86)	Aaa / AA+ AAA	1.97 1.91
3135G06G3	FNMA Note 0.5% Due 11/7/2025	280,000.00	11/19/2021 1.12%	273,271.60 275,011.86	89.87 4.20%	251,640.20 93.33	1.84% (23,371.66)	Aaa / AA+ AAA	2.94 2.86
Total Agency		1,315,000.00	1.20%	1,300,076.80 1,304,188.06	4.52%	1,228,640.66 1,618.85	8.99% (75,547.40)	Aaa / AA+ AAA	1.90 1.84
CASH									
90USBAN\$0	US Bank General Cash	4,653,188.20	Various 0.00%	4,653,188.20 4,653,188.20	1.00 0.00%	4,653,188.20 0.00	34.01% 0.00	NR / NR NR	0.00 0.00
Total Cash		4,653,188.20	N/A	4,653,188.20 4,653,188.20	0.00%	4,653,188.20 0.00	34.01% 0.00	NR / NR NR	0.00 0.00
СМО									
3137BWWD2	FHLMC K725 A2 3.002% Due 1/25/2024	39,098.69	03/22/2022 2.42%	39,410.26 39,289.39	97.61 5.18%	38,163.29 97.81	0.28% (1,126.10)	NR / AAA AAA	1.15 1.02
3137FARE0	FHLMC K727 A2 2.946% Due 7/25/2024	86,468.14	03/24/2022 2.26%	87,261.89 87,024.25	97.01 5.01%	83,883.68 212.28	0.61% (3,140.57)	NR / AAA NR	1.65 1.38
3137FBBX3	FHLMC K068 A2 3.244% Due 8/25/2027	100,000.00	08/29/2022 3.62%	98,257.81 98,347.05	95.35 4.34%	95,354.16 270.33	0.70% (2,992.89)	Aaa / NR NR	4.74 4.23
Total CMO		225,566.83	2.88%	224,929.96 224,660.69	4.74%	217,401.13 580.42	1.59% (7,259.56)	Aaa / AAA AAA	2.92 2.57
COMMERCIAL	PAPER								
62479MUH4	MUFG Bank Ltd/NY Discount CP 5.08% Due 7/17/2023	280,000.00	11/18/2022 5.30%	270,596.36 270,596.36	96.64 5.30%	270,596.36 395.11	1.98% 0.00	P-1 / A-1 NR	0.63 0.61
89233HVB7	Toyota Motor Credit Discount CP 5.17% Due 8/11/2023	280,000.00	11/18/2022 5.40%	269,424.48 269,424.48	96.22 5.40%	269,424.48 402.11	1.97% 0.00	P-1/A-1+ F-1	0.70 0.68
Total Commerc	Fotal Commercial Paper		5.35%	540,020.84 540,020.84	5.35%	540,020.84 797.22	3.95% 0.00	P-1 / A-1 F-1	0.66 0.64

Exhibit G Holdings Report

Account #10709



CUSIP	Security Description	Par Value/Units	Purchase Date Book Yield	Cost Value Book Value	Mkt Price Mkt YTM	Market Value Accrued Int.	% of Port. Gain/Loss	Moody/S&P Fitch	Maturity Duration
CORPORATE									
037833AK6	Apple Inc Note 2.4% Due 5/3/2023	100,000.00	03/21/2022 1.83%	100,626.00 100,235.91	99.00 4.78%	99,003.60 186.67	0.73% (1,232.31)	Aaa / AA+ NR	0.42 0.42
02665WCT6	American Honda Finance Note 3.55% Due 1/12/2024	80,000.00	11/28/2022 4.88%	78,856.80 78,859.60	98.54 4.91%	78,830.08 1,096.56	0.58% (29.52)	A3 / A- A	1.12 1.06
06367WHH9	Bank of Montreal Note 3.3% Due 2/5/2024	175,000.00	11/22/2022 5.13%	171,328.50 171,378.91	98.16 4.92%	171,783.85 1,860.83	1.27% 404.94	A2 / A- AA-	1.18 1.13
89114QCB2	Toronto Dominion Bank Note 3.25% Due 3/11/2024	175,000.00	11/22/2022 5.09%	170,999.50 171,050.35	97.94 4.92%	171,401.30 1,263.89	1.26% 350.95	A1 / A AA-	1.28 1.23
808513BN4	Charles Schwab Corp Callable Note Cont 2/18/2024 0.75% Due 3/18/2024	150,000.00	12/02/2021 0.97%	149,250.00 149,574.13	94.97 4.78%	142,460.40 228.13	1.04% (7,113.73)	A2 / A A	1.30 1.26
023135BW5	Amazon.com Inc Note 0.45% Due 5/12/2024	140,000.00	12/03/2021 0.95%	138,321.40 139,000.79	94.39 4.49%	132,150.90 33.25	0.97% (6,849.89)	A1 / AA AA-	1.45 1.41
79466LAG9	Salesforce.com Inc Callable Note Cont 7/15/2022 0.625% Due 7/15/2024	140,000.00	12/03/2021 1.03%	138,528.60 139,084.05	93.81 4.63%	131,327.00 330.56	0.96% (7,757.05)	A2 / A+ NR	1.62 1.58
78016EZH3	Royal Bank of Canada Note 3.97% Due 7/26/2024	170,000.00	11/21/2022 5.15%	166,807.40 166,849.20	98.39 4.99%	167,269.29 2,305.91	1.24% 420.09	A1 / A AA-	1.65 1.56
24422EVU0	John Deere Capital Corp Note 0.625% Due 9/10/2024	140,000.00	12/03/2021 1.00%	138,570.60 139,079.68	93.27 4.61%	130,581.92 196.88	0.96% (8,497.76)	A2 / A A	1.78 1.73
14913Q3B3	Caterpillar Finl Service Note 2.15% Due 11/8/2024	180,000.00	Various 1.90%	182,106.60 180,775.12	95.47 4.62%	171,848.70 247.25	1.26% (8,926.42)	A2 / A A	1.94 1.86
46647PAH9	JP Morgan Chase & Co Callable Note 2X 3/1/2024 3.22% Due 3/1/2025	40,000.00	11/28/2022 5.72%	38,921.60 38,922.91	97.36 5.42%	38,944.00 322.00	0.29% 21.09	A1 / A- AA-	2.25 1.20
69371RR73	Paccar Financial Corp Note 2.85% Due 4/7/2025	175,000.00	Various 3.88%	170,913.50 170,955.30	96.24 4.55%	168,425.08 748.13	1.24% (2,530.22)	A1 / A+ NR	2.35 2.23
023135CE4	Amazon.com Inc Note 3% Due 4/13/2025	20,000.00	04/11/2022 3.06%	19,968.20 19,974.93	96.88 4.40%	19,375.08 80.00	0.14% (599.85)	A1 / AA AA-	2.37 2.25
437076CM2	Home Depot Callable Note Cont 3/15/2025 2.7% Due 4/15/2025	70,000.00	03/24/2022 2.76%	69,877.50 69,904.77	96.11 4.44%	67,277.91 241.50	0.49% (2,626.86)	A2 / A A	2.38 2.26

Exhibit G Holdings Report

Account #10709



CUSIP	Security Description	Par Value/Units	Purchase Date Book Yield	Cost Value Book Value	Mkt Price Mkt YTM	Market Value Accrued Int.	% of Port. Gain/Loss	Moody/S&P Fitch	Maturity Duration
CORPORATE									
61747YEQ4	Morgan Stanley Callable Note S/A 4/17/2024 3.62% Due 4/17/2025	80,000.00	11/28/2022 5.33%	78,017.60 78,019.88	97.46 5.35%	77,971.20 353.96	0.57% (48.68)	A1 / A- A+	2.38 2.22
438516CB0	Honeywell Intl Callable Note Cont 5/1/2025 1.35% Due 6/1/2025	100,000.00	03/21/2022 2.60%	96,200.00 97,024.53	92.71 4.46%	92,706.30 675.00	0.68% (4,318.23)		2.50 2.40
06406RBF3	Bank of NY Mellon Corp Callable Note Cont 6/13/2024 3.43% Due 6/13/2025	95,000.00	06/08/2022 3.43%	95,000.00 95,000.00	97.76 4.77%	92,872.57 1,520.63	0.69% (2,127.43)		2.54 2.35
02665WDL2	American Honda Finance Note 1.2% Due 7/8/2025	100,000.00	03/23/2022 3.02%	94,355.00 95,534.76	91.33 4.78%	91,325.60 476.67	0.67% (4,209.16)		2.61 2.50
89788MAA0	Truist Financial Corp Callable Note Cont 07/03/2025 1.2% Due 8/5/2025	100,000.00	03/21/2022 3.00%	94,267.00 95,445.27	90.74 4.93%	90,741.50 386.67	0.67% (4,703.77)		2.68 2.57
46647PBK1	JP Morgan Chase & Co Callable Note Cont 4/22/2025 2.083% Due 4/22/2026	135,000.00	11/19/2021 1.48%	137,704.05 136,894.57	92.90 5.28%	125,416.89 304.64	0.92% (11,477.68)		3.39 2.28
91324PEC2	United Health Group Inc Callable Note Cont 4/15/2026 1.15% Due 5/15/2026	140,000.00	11/19/2021 1.46%	138,125.40 138,553.32	90.00 4.29%	126,000.56 71.56	0.92% (12,552.76)	A3 / A+ A	3.46 3.32
06051GJD2	Bank of America Corp Callable Note Cont 6/19/2025 1.319% Due 6/19/2026	140,000.00	11/19/2021 2.30%	138,769.40 139,044.42	90.23 5.36%	126,319.90 830.97	0.93% (12,724.52)		3.55 3.35
61747YET8	Morgan Stanley Callable Note Cont 7/17/2025 4.679% Due 7/17/2026	100,000.00	07/25/2022 4.29%	101,074.00 100,948.40	98.86 5.14%	98,862.30 1,702.64	0.74% (2,086.10)	,	3.63 2.40
74340XBK6	Prologis LP Callable Note Cont 7/1/2026 3.25% Due 10/1/2026	85,000.00	03/24/2022 2.98%	85,900.15 85,756.68	94.44 4.86%	80,271.88 460.42	0.59% (5,484.80)	A3 / A NR	3.84 3.53
756109AS3	Realty Income Corp Callable Note Cont 10/15/2026 3% Due 1/15/2027	110,000.00	09/20/2022 4.73%	102,639.90 102,966.81	92.74 4.97%	102,014.00 1,246.67	0.75% (952.81)	A3 / A- NR	4.13 3.76
89236TJZ9	Toyota Motor Credit Corp Note 3.05% Due 3/22/2027	65,000.00	03/17/2022 3.05%	64,994.15 64,994.96	93.93 4.62%	61,057.36 379.98	0.45% (3,937.60)	A1 / A+ A+	4.31 3.95

Account #10709

Exhibit G Holdings Report



CUSIP	Security Description	Par Value/Units	Purchase Date Book Yield	Cost Value Book Value	Mkt Price Mkt YTM	Market Value Accrued Int.	% of Port. Gain/Loss	Moody/S&P Fitch	Maturity Duration
CORPORATE									
665859AW4	Northern Trust Company Callable Note Cont 4/10/2027 4% Due 5/10/2027	35,000.00	05/05/2022 4.04%	34,943.30 34,949.67	97.92 4.52%	34,272.98 81.67	0.25% (676.69)	A2 / A+ A+	4.44 4.01
Total Corporat	e	3,040,000.00	3.01%	2,997,066.15 3,000,778.92	4.81%	2,890,512.15 17,633.04	21.26% (110,266.77)	A2 / A A+	2.29 2.08
US TREASURY									
91282CCU3	US Treasury Note 0.125% Due 8/31/2023	280,000.00	03/18/2022 1.75%	273,546.88 276,663.44	96.61 4.79%	270,506.32 88.95	1.98% (6,157.12)	Aaa / AA+ AAA	0.75 0.73
91282CBA8	US Treasury Note 0.125% Due 12/15/2023	210,000.00	12/02/2021 0.63%	207,875.39 208,914.79	95.34 4.77%	200,213.58 121.21	1.46% (8,701.21)	Aaa / AA+ AAA	1.04 1.02
91282CBM2	US Treasury Note 0.125% Due 2/15/2024	225,000.00	12/02/2021 0.67%	222,328.12 223,534.45	94.73 4.66%	213,134.85 82.54	1.56% (10,399.60)	Aaa / AA+ AAA	1.21 1.18
91282CBR1	US Treasury Note 0.25% Due 3/15/2024	280,000.00	11/19/2021 0.67%	277,320.31 278,507.76	94.56 4.64%	264,764.08 148.90	1.94% (13,743.68)	Aaa / AA+ AAA	1.29 1.26
91282CCT6	US Treasury Note 0.375% Due 8/15/2024	280,000.00	12/17/2021 0.84%	276,620.31 277,827.09	93.29 4.50%	261,209.48 308.15	1.91% (16,617.61)	Aaa / AA+ AAA	1.71 1.67
9128283D0	US Treasury Note 2.25% Due 10/31/2024	280,000.00	03/18/2022 2.12%	280,929.69 280,681.45	96.11 4.39%	269,106.32 539.50	1.97% (11,575.13)	Aaa / AA+ AAA	1.92 1.84
912828YY0	US Treasury Note 1.75% Due 12/31/2024	280,000.00	03/18/2022 2.15%	277,014.06 277,763.48	94.95 4.31%	265,857.76 2,050.54	1.96% (11,905.72)	Aaa / AA+ AAA	2.09 2.00
912828ZT0	US Treasury Note 0.25% Due 5/31/2025	280,000.00	03/18/2022 2.17%	263,495.31 267,101.73	90.73 4.19%	254,056.32 1.92	1.86% (13,045.41)	Aaa / AA+ AAA	2.50 2.44
91282CAB7	US Treasury Note 0.25% Due 7/31/2025	280,000.00	11/19/2021 1.04%	272,004.69 274,224.62	90.30 4.12%	252,853.16 233.97	1.85% (21,371.46)	Aaa / AA+ AAA	2.67 2.60
91282CAT8	US Treasury Note 0.25% Due 10/31/2025	280,000.00	11/19/2021 1.09%	270,910.94 273,273.21	89.63 4.06%	250,950.00 59.94	1.83% (22,323.21)	Aaa / AA+ AAA	2.92 2.85
91282CCW9	US Treasury Note 0.75% Due 8/31/2026	280,000.00	03/18/2022 2.18%	263,178.13 265,819.50	88.81 3.99%	248,675.00 533.70	1.82% (17,144.50)	Aaa / AA+ AAA	3.75 3.62
912828U24	US Treasury Note 2% Due 11/15/2026	280,000.00	03/18/2022 2.17%	277,900.00 278,215.00	92.88 3.96%	260,060.92 247.51	1.90% (18,154.08)	Aaa / AA+ AAA	3.96 3.74
91282CDQ1	US Treasury Note 1.25% Due 12/31/2026	280,000.00	03/18/2022 2.16%	268,471.88 270,155.54	89.95 3.94%	251,868.68 1,464.67	1.85% (18,286.86)	Aaa / AA+ AAA	4.09 3.89

Exhibit G Holdings Report

Account #10709



Security Description	Par Value/Units	Purchase Date Book Yield	Cost Value Book Value	Mkt Price Mkt YTM	Market Value Accrued Int.	% of Port. Gain/Loss	Moody/S&P Fitch	Maturity Duration
US Treasury Note 0.625% Due 3/31/2027	210,000.00	03/30/2022 2.52%	191,436.33 193,927.07	87.07 3.90%	182,839.44 223.56	1.34% (11,087.63)	Aaa / AA+ AAA	4.33 4.19
US Treasury Note 2.25% Due 8/15/2027	150,000.00	08/29/2022 3.30%	142,875.00 143,237.15	93.13 3.86%	139,699.20 990.49	1.03% (3,537.95)	Aaa / AA+ AAA	4.71 4.37
ıry	3,875,000.00	1.65%	3,765,907.04 3,789,846.28	4.29%	3,585,795.11 7,095.55	26.26% (204,051.17)	Aaa / AA+ AAA	2.52 2.42
DLIO	14,228,755.03	1.56%	14,030,357.83 14,064,914.08	3.05%	13,651,887.84 28,084.40	100.00% (413,026.24)	Aa2 / AA AA+	1.52
TOTAL MARKET VALUE PLUS ACCRUED			, , ,		13,679,972.24			
	US Treasury Note 0.625% Due 3/31/2027 US Treasury Note 2.25% Due 8/15/2027	US Treasury Note 210,000.00 0.625% Due 3/31/2027 US Treasury Note 150,000.00 2.25% Due 8/15/2027 Iry 3,875,000.00	Security Description Par Value/Units Book Yield US Treasury Note 210,000.00 03/30/2022 0.625% Due 3/31/2027 2.52% US Treasury Note 150,000.00 08/29/2022 2.25% Due 8/15/2027 3.30% Iry 3,875,000.00 1.65%	Security Description Par Value/Units Book Yield Book Value US Treasury Note 210,000.00 03/30/2022 191,436.33 0.625% Due 3/31/2027 2.52% 193,927.07 US Treasury Note 150,000.00 08/29/2022 142,875.00 2.25% Due 8/15/2027 3.30% 143,237.15 Iry 3,875,000.00 1.65% 3,789,846.28 LIO 14,228,755.03 1.56% 14,064,914.08	Security Description Par Value/Units Book Yield Book Value Mkt YTM US Treasury Note 210,000.00 03/30/2022 191,436.33 87.07 0.625% Due 3/31/2027 2.52% 193,927.07 3.90% US Treasury Note 150,000.00 08/29/2022 142,875.00 93.13 2.25% Due 8/15/2027 150,000.00 08/29/2022 143,237.15 3.86% ary 3,875,000.00 1.65% 3,789,846.28 4.29% LIO 14,228,755.03 1.56% 14,064,914.08 3.05%	Security Description Par Value/Units Book Yield Book Value Mkt YTM Accrued Int. US Treasury Note 210,000.00 03/30/2022 191,436.33 87.07 182,839.44 0.625% Due 3/31/2027 2.52% 193,927.07 3.90% 223.56 US Treasury Note 150,000.00 08/29/2022 142,875.00 93.13 139,699.20 2.25% Due 8/15/2027 150,000.00 08/29/2022 142,875.00 93.13 139,699.20 3.30% 143,237.15 3.86% 990.49 mry 3,875,000.00 1.65% 3,789,846.28 4.29% 7,095.55 UIO 14,228,755.03 1.56% 14,064,914.08 3.05% 28,084.40	Security Description Par Value/Units Book Yield Book Value Mkt YTM Accrued Int. Gain/Loss US Treasury Note 210,000.00 03/30/2022 191,436.33 87.07 182,839.44 1.34% 0.625% Due 3/31/2027 2.52% 193,927.07 3.90% 223.56 (11,087.63) US Treasury Note 150,000.00 08/29/2022 142,875.00 93.13 139,699.20 1.03% 2.25% Due 8/15/2027 150,000.00 08/29/2022 142,875.00 93.13 139,699.20 1.03% arry 3,875,000.00 1.65% 3,789,846.28 4.29% 7,095.55 (204,051.17) ury 14,030,357.83 13,651,887.84 100.00% (413,026.24) (413,026.24)	Security Description Par Value/Units Book Yield Book Value Mkt YTM Accrued Int. Gain/Loss Fitch US Treasury Note 0.625% Due 3/31/2027 210,000.00 03/30/2022 191,436.33 87.07 182,839.44 1.34% Aaa / AA+ US Treasury Note 0.625% Due 3/31/2027 210,000.00 08/29/2022 191,436.33 87.07 182,839.44 1.34% Aaa / AA+ US Treasury Note 2.25% Due 3/12/2027 150,000.00 08/29/2022 142,875.00 93.13 139,699.20 1.03% Aaa / AA+ 2.25% Due 8/15/2027 3,30% 143,237.15 3.86% 990.49 (3,537.95) AAA Iry 3,875,000.00 1.65% 3,789,846.28 4.29% 7,095.55 (204,051.17) AAA LIO 14,228,755.03 1.56% 14,064,914.08 3.05% 28,084.40 (413,026.24) AA+

Exhibit G Transaction Ledger

Account #10709



ACQUISITION Purchase 11/03/2022 90USBANS0 1,200.00 US Bank General Cash 1.000 2,005.00 0.200.00	Transaction Type	Settlement Date	CUSIP	Quantity	Security Description	Price	Acq/Disp Yield	Amount	Interest Pur/Sold	Total Amount	Gain/Loss
Purchase 11/07/2022 90USBANS0 700.00 US Bank General Cash 1.000 700.00 0.000 700.00 0.000 Purchase 11/08/2022 90USBANS0 700.00 US Bank General Cash 1.000 700.00 0.00 2,005.00 0.00 Purchase 11/12/2022 90USBANS0 700.00 US Bank General Cash 1.000 700.00 0.00 315.00 0.00 Purchase 11/15/202 90USBANS0 3605.00 US Bank General Cash 1.000 316.00 0.00 315.00 0.00 Purchase 11/15/202 90USBANS0 184.17 US Bank General Cash 1.000 184.17 0.00 184.17 0.00 Purchase 11/15/202 90USBANS0 19.08 US Bank General Cash 1.000 18.33 0.00 184.33 0.00 Purchase 11/15/2022 90USBANS0 73.25 US Bank General Cash 1.000 73.25 0.00 73.25 0.00 Purchase 11/16/2022 90USBANS0 2.450.	ACQUISITIONS										
Purchase 11/08/202 90USBANS0 2,005.00 US Bank General Cash 1.000 2,005.00 0.000 700.00 0.000 Purchase 11/16/2022 90USBANS0 315.00 US Bank General Cash 1.000 315.00 0.00 315.00 0.00 316.00 0.00 Purchase 11/15/2022 90USBANS0 3,605.00 US Bank General Cash 1.000 3,605.00 0.00 3,605.00 0.00 3,605.00 0.00 148.17 0.00 184.17 0.00 184.17 0.00 184.17 0.00 184.17 0.00 184.17 0.00 184.17 0.00 184.17 0.00 184.17 0.00 184.17 0.00 184.17 0.00 184.17 0.00 184.17 0.00 18.00 0.00 18.00 0.00 18.00 0.00 18.00 0.00 18.00 0.00 18.00 0.00 18.03 0.00 18.00 0.00 18.00 0.00 18.00 0.00 18.00 0.00 18.00	Purchase	11/03/2022	90USBAN\$0	1,200.00	US Bank General Cash	1.000		1,200.00	0.00	1,200.00	0.00
Purchase 11/10/202 90USBANS0 700.00 US Bank General Cash 1.000 700.00 0.00 700.00 0.00 Purchase 11/12/2022 90USBANS0 315.00 US Bank General Cash 1.000 315.00 0.00 316.00 0.00 Purchase 11/15/2022 90USBANS0 184.17 US Bank General Cash 1.000 184.17 0.00 184.17 0.00 Purchase 11/15/2022 90USBANS0 184.31 US Bank General Cash 1.000 184.33 0.00 184.33 0.00 Purchase 11/15/2022 90USBANS0 18.33 US Bank General Cash 1.000 18.33 0.00 18.33 0.00 Purchase 11/15/2022 90USBANS0 73.25 US Bank General Cash 1.000 73.25 0.00 73.25 0.00 Purchase 11/16/2022 90USBANS0 64.58 US Bank General Cash 1.000 2450.00 0.45.8 0.00 Purchase 11/18/2022 90USBANS0 34.17 US Bank G	Purchase	11/07/2022	90USBAN\$0	700.00	US Bank General Cash	1.000		700.00	0.00	700.00	0.00
Purchase 11/12/2022 90USBAN\$0 315.00 US Bank General Cash 1.000 315.00 0.00 316.00 0.00 Purchase 11/15/2022 90USBAN\$0 184.17 US Bank General Cash 1.000 184.17 0.00 184.17 0.00 Purchase 11/15/2022 90USBAN\$0 184.17 US Bank General Cash 1.000 199.08 0.00 184.17 0.00 Purchase 11/15/2022 90USBAN\$0 18.33 US Bank General Cash 1.000 183.33 0.00 183.33 0.00 Purchase 11/15/2022 90USBAN\$0 73.25 US Bank General Cash 1.000 73.25 0.00 73.25 0.00 25.50 0.00 25.50 0.00 25.50 0.00 24.50.00 0.00 24.50.00 0.00 24.50.00 0.00 24.50.00 0.00 24.50.00 0.00 24.50.00 0.00 24.50.00 0.00 24.50.00 0.00 24.50.00 0.00 24.50.00 0.00 24.50.00 0.00 <t< td=""><td>Purchase</td><td>11/08/2022</td><td>90USBAN\$0</td><td>2,005.00</td><td>US Bank General Cash</td><td>1.000</td><td></td><td>2,005.00</td><td>0.00</td><td>2,005.00</td><td>0.00</td></t<>	Purchase	11/08/2022	90USBAN\$0	2,005.00	US Bank General Cash	1.000		2,005.00	0.00	2,005.00	0.00
Purchase 11/15/2022 90USBANS0 3,605.00 US Bank General Cash 1.000 3,605.00 0.00 3,605.00 0.00 Purchase 11/15/2022 90USBANS0 184.17 US Bank General Cash 1.000 184.17 0.00 184.17 0.00 Purchase 11/15/2022 90USBANS0 18.33 US Bank General Cash 1.000 18.33 0.00 18.33 0.00 Purchase 11/15/2022 90USBANS0 18.33 US Bank General Cash 1.000 73.25 0.00 73.25 0.00 Purchase 11/15/2022 90USBANS0 25.50 US Bank General Cash 1.000 25.50 0.00 245.00 0.00 Purchase 11/16/2022 90USBANS0 245.00 US Bank General Cash 1.000 245.00 0.00 245.00 0.00 Purchase 11/16/2022 90USBANS0 24.45 US Bank General Cash 1.000 34.17 0.00 245.00 0.00 245.00 0.00 245.00 0.00 245.00	Purchase	11/10/2022	90USBAN\$0	700.00	US Bank General Cash	1.000		700.00	0.00	700.00	0.00
Purchase 11/15/202 90USBANS0 184.17 US Bank General Cash 1.000 184.17 0.00 184.17 0.00 Purchase 11/15/2022 90USBANS0 109.08 US Bank General Cash 1.000 109.08 0.00 109.08 0.00 Purchase 11/15/2022 90USBANS0 73.25 US Bank General Cash 1.000 73.25 0.00 73.25 0.00 Purchase 11/15/2022 90USBANS0 73.25 US Bank General Cash 1.000 73.25 0.00 73.25 0.00 Purchase 11/16/202 90USBANS0 64.58 US Bank General Cash 1.000 64.58 0.00 64.58 0.00 Purchase 11/16/202 90USBANS0 34.17 US Bank General Cash 1.000 34.17 0.00 2,450.00 0.00 2,450.00 0.00 2,450.00 0.00 2,450.00 0.00 2,450.00 0.00 2,450.00 0.00 2,050.06 0.00 2,050.06 0.00 2,050.06 0.00 2,050.06	Purchase	11/12/2022	90USBAN\$0	315.00	US Bank General Cash	1.000		315.00	0.00	315.00	0.00
Purchase 11/15/2022 90USBANS0 109.08 US Bank General Cash 1.000 199.08 0.00 199.08 0.00 Purchase 11/15/2022 90USBANS0 18.33 US Bank General Cash 1.000 73.25 0.00 73.25<	Purchase	11/15/2022	90USBAN\$0	3,605.00	US Bank General Cash	1.000		3,605.00	0.00	3,605.00	0.00
Purchase 11/15/2022 90USBAN\$0 18.33 US Bank General Cash 1.000 18.33 0.00 18.33 0.00 Purchase 11/15/2022 90USBAN\$0 73.25 US Bank General Cash 1.000 73.25 0.00 74.50.00 0.00 74.50.	Purchase	11/15/2022	90USBAN\$0	184.17	US Bank General Cash	1.000		184.17	0.00	184.17	0.00
Purchase 11/15/202 90USBAN50 73.25 US Bank General Cash 1.000 73.25 0.00 73.25 0.00 Purchase 11/16/2022 90USBAN50 25.50 US Bank General Cash 1.000 25.50 0.00 25.50 0.00 Purchase 11/16/2022 90USBAN50 2.450.00 US Bank General Cash 1.000 64.58 0.00 2.450.00 0.00 2.450.00 0.00 2.450.00 0.00 2.450.00 0.00 2.450.00 0.00 2.450.00 0.00 9.000 0.00 9.000 0.00 9.000 0.00 9.000	Purchase	11/15/2022	90USBAN\$0	109.08	US Bank General Cash	1.000		109.08	0.00	109.08	0.00
Purchase11/16/20290USBANS025.50US Bank General Cash1.00025.500.0025.500.00Purchase11/16/20290USBANS064.58US Bank General Cash1.00064.580.0064.580.00Purchase11/18/202290USBANS02.450.00US Bank General Cash1.0002.450.000.002.450.000.00Purchase11/18/202290USBANS034.11US Bank General Cash1.00034.170.0034.170.00Purchase11/21/202262479MUH4280,000.00MUFG Bank Ltd/NY Discount CP 5.08% Due 7/17/202396.6425.30%270,596.360.00270,596.360.00Purchase11/21/202289233HV87280,000.00Toyota Motor Credit Discount CP 5.17% Due 8/11/202396.6425.40%269,424.480.00269,424.480.00Purchase11/21/202290USBANS093.00US Bank General Cash1.00093.000.0093.000.0093.000.00Purchase11/21/202290USBANS0114.00US Bank General Cash1.000114.000.0014.000.00Purchase11/21/202290USBANS0114.00US Bank General Cash1.000114.000.0094.010.00Purchase11/21/202290USBANS0114.00US Bank General Cash1.000114.000.0094.010.00Purchase11/21/202290USBANS0114.00US Bank General Cash1.000114.00	Purchase	11/15/2022	90USBAN\$0	18.33	US Bank General Cash	1.000		18.33	0.00	18.33	0.00
Purchase 11/16/2022 90USBANS0 64.58 US Bank General Cash 1.000 64.58 0.00 64.58 0.00 Purchase 11/18/2022 90USBANS0 2,450.00 US Bank General Cash 1.000 2,450.00 0.000 2,450.00 0.000 2,450.00 0.000 2,450.00 0.00 2,450.00 0.00 2,450.00 0.00 2,450.00 0.00 2,450.00 0.00 2,450.00 0.00 2,450.00 0.00 2,450.00 0.00 2,450.00 0.00 2,450.00 0.00 2,450.00 0.00 2,450.00 0.00 2,450.00 0.00 2,450.00 0.00 2,450.00 0.00 2,450.00 0.00 2,450.00 0.00 2,450.00 0.00 2,050.63 0.00 2,050.63 0.00 2,050.63 0.00 2,050.63 0.00 2,050.424.48 0.00 2,050.424.48 0.00 2,050.424.48 0.00 2,050.424.48 0.00 1,010 0.00 1,010 0.00 1,010 0.00 1,010 0.00	Purchase	11/15/2022	90USBAN\$0	73.25	US Bank General Cash	1.000		73.25	0.00	73.25	0.00
Purchase 11/18/2022 90USBAN\$0 2,450.00 US Bank General Cash 1.000 2,450.00 0.00 2,450.00 2,450.00 0.00 Purchase 11/18/2022 90USBAN\$0 34.17 US Bank General Cash 1.000 34.17 0.00 34.17 0.00 Purchase 11/118/2022 90USBAN\$0 34.17 US Bank General Cash 1.000 34.17 0.00 34.17 0.00 Purchase 11/21/2022 62479MUH4 280,000.00 MUFG Bank Ltd/NY Discount CP 5.08% Due 7/17/2023 96.622 5.40% 269,424.48 0.00 269,424.48 0.00 Purchase 11/21/2022 90USBAN\$0 93.00 US Bank General Cash 1.000 93.00 0.00 93.00 0.00 93.00 0.00 93.00 0.00 114.00 0.00 114.00 0.00 114.00 0.00 114.00 0.00 114.00 0.00 114.00 0.00 114.00 0.00 114.00 0.00 114.00 0.00 114.00 0.00 114.00	Purchase	11/16/2022	90USBAN\$0	25.50	US Bank General Cash	1.000		25.50	0.00	25.50	0.00
Purchase11/18/202290USBAN\$034.17US Bank General Cash1.00034.170.0034.170.00Purchase11/21/202262479MUH4280,000.00MUFG Bank Ltd/NY Discount CP 5.08% Due 7/17/202396.6425.30%270,596.360.00270,596.360.00Purchase11/21/202289233HVB7280,000.00Toyota Motor Credit Discount CP 5.17% Due 8/11/202396.2235.40%269,424.480.00269,424.480.00Purchase11/21/202290USBAN\$093.00US Bank General Cash1.00093.000.0093.000.00Purchase11/21/202290USBAN\$093.00US Bank General Cash1.000114.000.00114.000.00Purchase11/21/202290USBAN\$0114.00US Bank General Cash1.000114.000.00114.000.00Purchase11/23/202269371RR73100,000.00Paccar Financial Corp Note 2.85% Due 4/7/202595.9334.68%95,933.00364.1796,297.170.00Purchase11/23/202278016EZH3170,000.00Royal Bank of Canada Note 	Purchase	11/16/2022	90USBAN\$0	64.58	US Bank General Cash	1.000		64.58	0.00	64.58	0.00
Purchase 11/21/2022 62479MUH4 280,000.00 MUFG Bank Ltd/NY Discount CP 5.08% Due 7/17/2023 96.642 5.30% 270,596.36 0.00 270,596.36 0.00 Purchase 11/21/2022 89233HVB7 280,000.00 Toyota Motor Credit Discount CP 5.17% Due 8/11/2023 96.622 5.40% 269,424.48 0.00 269,424.48 0.00 269,424.48 0.00 269,424.48 0.00 93.00 95.933	Purchase	11/18/2022	90USBAN\$0	2,450.00	US Bank General Cash	1.000		2,450.00	0.00	2,450.00	0.00
International and anticolumn anticolum	Purchase	11/18/2022	90USBAN\$0	34.17	US Bank General Cash	1.000		34.17	0.00	34.17	0.00
Purchase 11/21/2022 90USBAN\$0 93.00 US Bank General Cash 1.000 93.00 0.00 93.00 0.00 Purchase 11/21/2022 90USBAN\$0 114.00 US Bank General Cash 1.000 114.00 0.00 114.00 0.00 Purchase 11/23/2022 69371RR73 100,000.00 Paccar Financial Corp Note 2.85% Due 4/7/2025 95.933 4.68% 95.933.00 364.17 96.297.17 0.00 Purchase 11/23/2022 78016EZH3 170,000.00 Paccar Financial Corp Note 2.85% Due 4/7/2025 98.122 5.15% 166,807.40 2,155.93 168,963.33 0.00 Purchase 11/23/2022 78016EZH3 170,000.00 Royal Bank of Canada Note 2.85% Due 7/26/2024 98.122 5.15% 166,807.40 2,155.93 168,963.33 0.00 Purchase 11/25/2022 06367WHH9 175,000.00 Bank of Montreal Note 3.3% Due 2/5/2024 97.902 5.13% 171,328.50 1,764.58 173,093.08 0.00 Purchase 11/25/2022 89114QCB2 175,000.00 Toron	Purchase	11/21/2022	62479MUH4	280,000.00		96.642	5.30%	270,596.36	0.00	270,596.36	0.00
Purchase 11/21/202 90USBAN\$0 114.00 US Bank General Cash 1.000 114.00 0.00 114.00 0.00 Purchase 11/23/2022 69371R73 100,000.00 Paccar Financial Corp Note 2.85% Due 4/7/2025 95.933 4.68% 95.933.00 364.17 96,297.17 0.00 Purchase 11/23/2022 78016EZH3 170,000.00 Royal Bank of Canada Note 3.97% Due 7/26/2024 98.122 5.15% 166,807.40 2,155.93 168,963.33 0.00 Purchase 11/25/2022 06367WHH9 175,000.00 Bank of Montreal Note 3.3% Due 2/5/2024 97.902 5.13% 171,328.50 1,764.58 173,093.08 0.00 Purchase 11/25/2022 89114QCB2 175,000.00 Toronto Dominion Bank Note 3.25% Due 3/11/2024 97.714 5.09% 170,999.50 1,169.10 172,168.60 0.00	Purchase	11/21/2022	89233HVB7	280,000.00		96.223	5.40%	269,424.48	0.00	269,424.48	0.00
Purchase 11/23/2022 69371R73 100,000.00 Paccar Financial Corp Note 2.85% Due 4/7/2025 95.933 4.68% 95,933.00 364.17 96,297.17 0.00 Purchase 11/23/2022 78016EZH3 170,000.00 Royal Bank of Canada Note 3.97% Due 7/26/2024 98.122 5.15% 166,807.40 2,155.93 168,963.33 0.00 Purchase 11/25/2022 06367WHH9 175,000.00 Bank of Montreal Note 3.97% Due 7/26/2024 97.902 5.13% 171,328.50 1,764.58 173,093.08 0.00 Purchase 11/25/2022 89114QCB2 175,000.00 Toronto Dominion Bank Note 3.25% Due 3/11/2024 97.714 5.09% 170,999.50 1,169.10 172,168.60 0.00	Purchase	11/21/2022	90USBAN\$0	93.00	US Bank General Cash	1.000		93.00	0.00	93.00	0.00
Purchase 11/23/2022 78016EZH3 170,000.00 Royal Bank of Canada Note 3.97% Due 7/26/2024 98.122 5.15% 166,807.40 2,155.93 168,963.33 0.00 Purchase 11/25/2022 06367WHH9 175,000.00 Bank of Montreal Note 3.3% Due 2/5/2024 97.902 5.13% 171,328.50 1,764.58 173,093.08 0.00 Purchase 11/25/2022 89114QCB2 175,000.00 Toronto Dominion Bank Note 3.25% Due 3/11/2024 97.714 5.09% 170,999.50 1,169.10 172,168.60 0.00	Purchase	11/21/2022	90USBAN\$0	114.00	US Bank General Cash	1.000		114.00	0.00	114.00	0.00
Purchase 11/25/2022 06367WHH9 175,000.00 Bank of Montreal Note 3.3% Due 2/5/2024 97.902 5.13% 171,328.50 1,764.58 173,093.08 0.00 Purchase 11/25/2022 89114QCB2 175,000.00 Toronto Dominion Bank Note 3.25% Due 3/11/2024 97.714 5.09% 170,999.50 1,169.10 172,168.60 0.00	Purchase	11/23/2022	69371RR73	100,000.00		95.933	4.68%	95,933.00	364.17	96,297.17	0.00
Purchase 11/25/2022 89114QCB2 175,000.00 Toronto Dominion Bank Note 3.25% Due 3/11/2024 97.714 5.09% 170,999.50 1,169.10 172,168.60 0.00	Purchase	11/23/2022	78016EZH3	170,000.00		98.122	5.15%	166,807.40	2,155.93	168,963.33	0.00
3.25% Due 3/11/2024	Purchase	11/25/2022	06367WHH9	175,000.00		97.902	5.13%	171,328.50	1,764.58	173,093.08	0.00
Purchase 11/25/2022 90USBAN\$0 149.81 US Bank General Cash 1.000 149.81 0.00 149.81 0.00	Purchase	11/25/2022	89114QCB2	175,000.00		97.714	5.09%	170,999.50	1,169.10	172,168.60	0.00
	Purchase	11/25/2022	90USBAN\$0	149.81	US Bank General Cash	1.000		149.81	0.00	149.81	0.00

Exhibit G Transaction Ledger

Account #10709



Transaction Type	Settlement Date	CUSIP	Quantity	Security Description	Price	Acq/Disp Yield	Amount	Interest Pur/Sold	Total Amount	Gain/Loss
ACQUISITIONS	;									
Purchase	11/25/2022	90USBAN\$0	334.64	US Bank General Cash	1.000		334.64	0.00	334.64	0.00
Purchase	11/25/2022	90USBAN\$0	91.67	US Bank General Cash	1.000		91.67	0.00	91.67	0.00
Purchase	11/25/2022	90USBAN\$0	270.33	US Bank General Cash	1.000		270.33	0.00	270.33	0.00
Purchase	11/30/2022	02665WCT6	80,000.00	American Honda Finance Note 3.55% Due 1/12/2024	98.571	4.88%	78,856.80	1,088.67	79,945.47	0.00
Purchase	11/30/2022	14913Q3B3	40,000.00	Caterpillar Finl Service Note 2.15% Due 11/8/2024	95.372	4.67%	38,148.80	52.56	38,201.36	0.00
Purchase	11/30/2022	46647PAH9	40,000.00	JP Morgan Chase & Co Callable Note 2X 3/1/2024 3.22% Due 3/1/2025	97.304	5.72%	38,921.60	318.42	39,240.02	0.00
Purchase	11/30/2022	61747YEQ4	80,000.00	Morgan Stanley Callable Note S/A 4/17/2024 3.62% Due 4/17/2025	97.522	5.33%	78,017.60	345.91	78,363.51	0.00
Purchase	11/30/2022	90USBAN\$0	350.00	US Bank General Cash	1.000		350.00	0.00	350.00	0.00
Subtotal			1,432,887.53				1,391,921.57	7,259.34	1,399,180.91	0.00
Security Contribution	11/15/2022	90USBAN\$0	6,000,000.00	US Bank General Cash	1.000		6,000,000.00	0.00	6,000,000.00	0.00
Subtotal			6,000,000.00				6,000,000.00	0.00	6,000,000.00	0.00
TOTAL ACQUIS	SITIONS		7,432,887.53				7,391,921.57	7,259.34	7,399,180.91	0.00
DISPOSITIONS										
Sale	11/21/2022	90USBAN\$0	540,020.84	US Bank General Cash	1.000		540,020.84	0.00	540,020.84	0.00
Sale	11/23/2022	90USBAN\$0	265,260.50	US Bank General Cash	1.000		265,260.50	0.00	265,260.50	0.00
Sale	11/25/2022	90USBAN\$0	345,261.68	US Bank General Cash	1.000		345,261.68	0.00	345,261.68	0.00
Sale	11/30/2022	90USBAN\$0	235,750.36	US Bank General Cash	1.000		235,750.36	0.00	235,750.36	0.00
Subtotal			1,386,293.38				1,386,293.38	0.00	1,386,293.38	0.00
Paydown	11/15/2022	02589BAA8	0.00	American Express Credit Accoun 22-1 A 2.21% Due 3/15/2027	100.000		0.00	184.17	184.17	0.00

Exhibit G Transaction Ledger

Account #10709

G\\

Transaction Type	Settlement Date	CUSIP	Quantity	Security Description	Price	Acq/Disp Yield Amount	Interest Pur/Sold	Total Amount	Gain/Loss
DISPOSITIONS									
Paydown	11/15/2022	47800AAC4	0.00	John Deere Owner Trust 2022-B A3 3.74% Due 2/16/2027	100.000	0.00	109.08	109.08	0.00
Paydown	11/15/2022	58769KAD6	0.00	Mercedes-Benz Auto Lease Trust 2021- B A3 0.4% Due 11/15/2024	100.000	0.00	18.33	18.33	0.00
Paydown	11/15/2022	89238FAD5	0.00	Toyota Auto Receivables OT 2022-B A3 2.93% Due 9/15/2026	100.000	0.00	73.25	73.25	0.00
Paydown	11/16/2022	362554AC1	0.00	GM Financial Securitized Term 2021-4 A3 0.68% Due 9/16/2026	100.000	0.00	25.50	25.50	0.00
Paydown	11/16/2022	362585AC5	0.00	GM Financial Securitized ART 2022-2 A3 3.1% Due 2/16/2027	100.000	0.00	64.58	64.58	0.00
Paydown	11/18/2022	43815EAC8	0.00	Honda Auto Receivables 2021-3 A3 0.41% Due 11/18/2025	100.000	0.00	34.17	34.17	0.00
Paydown	11/21/2022	36266FAC3	0.00	GM Financial Auto Lease Trust 2022-2 A3 3.42% Due 6/20/2025	100.000	0.00	114.00	114.00	0.00
Paydown	11/21/2022	92348KAV5	0.00	Verizon Master Trust 2022-5 A1A 3.72% Due 7/20/2027	100.000	0.00	93.00	93.00	0.00
Paydown	11/25/2022	05601XAC3	0.00	BMW Vehicle Lease Trust 2022-1 A3 1.1% Due 3/25/2025	100.000	0.00	91.67	91.67	0.00
Paydown	11/25/2022	3137BWWD2	51.87	FHLMC K725 A2 3.002% Due 1/25/2024	100.000	51.87	97.94	149.81	0.00
Paydown	11/25/2022	3137FARE0	122.06	FHLMC K727 A2 2.946% Due 7/25/2024	100.000	122.06	212.58	334.64	0.00
Paydown	11/25/2022	3137FBBX3	0.00	FHLMC K068 A2 3.244% Due 8/25/2027	100.000	0.00	270.33	270.33	0.00
Subtotal			173.93			173.93	1,388.60	1,562.53	0.00
Security Withdrawal	11/15/2022	90USBAN\$0	633.62	US Bank General Cash	1.000	633.62	0.00	633.62	0.00

Exhibit G Transaction Ledger

Account #10709



Transaction Type	Settlement Date	CUSIP	Quantity	Security Description	Acq/Disp Price Yield	Amount	Interest Pur/Sold	Total Amount	Gain/Loss
DISPOSITIONS									
Security Withdrawal	11/28/2022	90USBAN\$0	62.86	US Bank General Cash	1.000	62.86	0.00	62.86	0.00
Subtotal			696.48			696.48	0.00	696.48	0.00
TOTAL DISPOSI	TIONS		1,387,163.79			1,387,163.79	1,388.60	1,388,552.39	0.00
OTHER TRANS	ACTIONS								
Interest	11/03/2022	037833AK6	100,000.00	Apple Inc Note 2.4% Due 5/3/2023	0.000	1,200.00	0.00	1,200.00	0.00
Interest	11/07/2022	3135G06G3	280,000.00	FNMA Note 0.5% Due 11/7/2025	0.000	700.00	0.00	700.00	0.00
Interest	11/08/2022	14913Q3B3	140,000.00	Caterpillar Finl Service Note 2.15% Due 11/8/2024	0.000	1,505.00	0.00	1,505.00	0.00
Interest	11/08/2022	3130APQ81	100,000.00	FHLB Callable Note Mnthly 12/8/2021 1% Due 11/8/2024	0.000	500.00	0.00	500.00	0.00
Interest	11/10/2022	665859AW4	35,000.00	Northern Trust Company Callable Note Cont 4/10/2027 4% Due 5/10/2027	0.000	700.00	0.00	700.00	0.00
Interest	11/12/2022	023135BW5	140,000.00	Amazon.com Inc Note 0.45% Due 5/12/2024	0.000	315.00	0.00	315.00	0.00
Interest	11/15/2022	912828U24	280,000.00	US Treasury Note 2% Due 11/15/2026	0.000	2,800.00	0.00	2,800.00	0.00
Interest	11/15/2022	91324PEC2	140,000.00	United Health Group Inc Callable Note Cont 4/15/2026 1.15% Due 5/15/2026	0.000	805.00	0.00	805.00	0.00
Interest	11/18/2022	3133ENEJ5	560,000.00	FFCB Note 0.875% Due 11/18/2024	0.000	2,450.00	0.00	2,450.00	0.00

Exhibit G Transaction Ledger

Account #10709



Transaction Type	Settlement Date	CUSIP	Quantity	Security Description	Price	Acq/Disp Yield	Amount	Interest Pur/Sold	Total Amount	Gain/Loss
OTHER TRANS	ACTIONS									
Interest	11/30/2022	912828ZT0	280,000.00	US Treasury Note 0.25% Due 5/31/2025	0.000		350.00	0.00	350.00	0.00
Subtotal			2,055,000.00				11,325.00	0.00	11,325.00	0.00
TOTAL OTHER	TRANSACTIONS		2,055,000.00				11,325.00	0.00	11,325.00	0.00

Exhibit G Income Earned

Account #10709



CUSIP	Security Description	Trade Date Settle Date Units	Book Value: Begin Book Value: Acq Book Value: Disp Book Value: End	Prior Accrued Inc. Received Ending Accrued Total Interest	Accr. Of Discount Amort. Of Premium Net Accret/Amort Income Earned	Total Income
FIXED INCOME						
023135BW5	Amazon.com Inc Note 0.45% Due 05/12/2024	12/03/2021 12/07/2021 140,000.00	138,944.01 0.00 0.00 139,000.79	295.75 315.00 33.25 52.50	56.78 0.00 56.78 109.28	109.28
023135CE4	Amazon.com Inc Note 3% Due 04/13/2025	04/11/2022 04/13/2022 20,000.00	19,974.06 0.00 0.00 19,974.93	30.00 0.00 80.00 50.00	0.87 0.00 0.87 50.87	50.87
02589BAA8	American Express Credit Accoun 22-1 A 2.21% Due 03/15/2027	03/21/2022 03/23/2022 100,000.00	98,937.88 0.00 0.00 98,974.72	98.22 184.17 98.22 184.17	36.84 0.00 36.84 221.01	221.01
02665WCT6	American Honda Finance Note 3.55% Due 01/12/2024	11/28/2022 11/30/2022 80,000.00	0.00 78,856.80 0.00 78,859.60	0.00 (1,088.67) 1,096.56 7.89	2.80 0.00 2.80 10.69	10.69
02665WDL2	American Honda Finance Note 1.2% Due 07/08/2025	03/23/2022 03/25/2022 100,000.00	95,393.76 0.00 0.00 95,534.76	376.67 0.00 476.67 100.00	141.00 0.00 141.00 241.00	241.00
037833AK6	Apple Inc Note 2.4% Due 05/03/2023	03/21/2022 03/23/2022 100,000.00	100,282.16 0.00 0.00 100,235.91	1,186.67 1,200.00 186.67 200.00	0.00 46.25 (46.25) 153.75	153.75
05601XAC3	BMW Vehicle Lease Trust 2022-1 A3 1.1% Due 03/25/2025	03/29/2022 03/31/2022 100,000.00	98,285.34 0.00 0.00 98,386.21	18.33 91.67 18.33 91.67	100.87 0.00 100.87 192.54	192.54
06051GJD2	Bank of America Corp Callable Note Cont 6/19/2025 1.319% Due 06/19/2026	11/19/2021 11/23/2021 140,000.00	139,022.30 0.00 0.00 139,044.42	677.09 0.00 830.97 153.88	22.12 0.00 22.12 176.00	176.00
06367WHH9	Bank of Montreal Note 3.3% Due 02/05/2024	11/22/2022 11/25/2022 175,000.00	0.00 171,328.50 0.00 171,378.91	0.00 (1,764.58) 1,860.83 96.25	50.41 0.00 50.41 146.66	146.66

Exhibit G Income Earned

Account #10709



CUSIP	Security Description	Trade Date Settle Date Units	Book Value: Begin Book Value: Acq Book Value: Disp Book Value: End	Prior Accrued Inc. Received Ending Accrued Total Interest	Accr. Of Discount Amort. Of Premium Net Accret/Amort Income Earned	Total Income
06406RBF3	Bank of NY Mellon Corp Callable Note Cont 6/13/2024	06/08/2022 06/13/2022	95,000.00 0.00	1,249.09 0.00	0.00 0.00	271.54
	3.43% Due 06/13/2025	95,000.00	0.00 95,000.00	1,520.63 271.54	0.00 271.54	
14913Q3B3	Caterpillar Finl Service	Various	142,734.88	1,446.47	2.61	144.66
	Note	Various	38,148.80	1,452.44	111.17	
	2.15% Due 11/08/2024	180,000.00	0.00 180,775.12	247.25 253.22	(108.56) 144.66	
24422EVU0	John Deere Capital Corp	12/03/2021	139,037.14	123.96	42.54	115.46
	Note	12/07/2021	0.00	0.00	0.00	
	0.625% Due 09/10/2024	140,000.00	0.00	196.88	42.54	
			139,079.68	72.92	115.46	
3130APQ81	FHLB	08/01/2022	95,924.53	480.56	165.67	249.00
	Callable Note Mnthly 12/8/2021	08/02/2022	0.00	500.00	0.00	
	1% Due 11/08/2024	100,000.00	0.00	63.89	165.67	
			96,090.20	83.33	249.00	
3130ASDS5	FHLB	06/09/2022	94,821.97	1,023.23	8.83	226.54
	Note	06/10/2022	0.00	0.00	0.00	
	2.75% Due 06/28/2024	95,000.00	0.00	1,240.94	8.83	
			94,830.80	217.71	226.54	
3133ENEJ5	FFCB	Various	559,458.16	2,218.62	21.74	430.06
	Note	Various	0.00	2,450.00	0.00	
	0.875% Due 11/18/2024	560,000.00	0.00	176.94	21.74	
			559,479.90	408.32	430.06	
3135G06G3	FNMA	11/19/2021	274,872.27	676.67	139.59	256.25
	Note	11/22/2021	0.00	700.00	0.00	
	0.5% Due 11/07/2025	280,000.00	0.00	93.33	139.59	
			275,011.86	116.66	256.25	
3137BWWD2	FHLMC	03/22/2022	39,355.97	97.94	0.00	83.10
	K725 A2	03/25/2022	0.00	97.94	14.71	
	3.002% Due 01/25/2024	39,098.69	51.87	97.81	(14.71)	
			39,289.39	97.81	83.10	
3137EAEY1	FHLMC	12/03/2021	278,660.13	14.58	115.17	144.34
	Note	12/06/2021	0.00	0.00	0.00	
	0.125% Due 10/16/2023	280,000.00	0.00	43.75	115.17	
		-	278,775.30	29.17	144.34	

Account #10709

Exhibit G Income Earned



CUSIP	Security Description	Trade Date Settle Date Units	Book Value: Begin Book Value: Acq Book Value: Disp Book Value: End	Prior Accrued Inc. Received Ending Accrued Total Interest	Accr. Of Discount Amort. Of Premium Net Accret/Amort Income Earned	Total Income
3137FARE0	FHLMC	03/24/2022	87,176.00	212.58	0.00	182.59
	K727 A2	03/29/2022	0.00	212.58	29.69	
	2.946% Due 07/25/2024	86,468.14	122.06 87,024.25	212.28 212.28	(29.69) 182.59	
3137FBBX3	FHLMC	08/29/2022	98,317.95	270.33	29.10	299.43
	K068 A2	08/31/2022	0.00	270.33	0.00	
	3.244% Due 08/25/2027	100,000.00	0.00	270.33	29.10	
			98,347.05	270.33	299.43	
362554AC1	GM Financial Securitized Term	03/22/2022	43,438.56	12.75	54.09	79.59
	2021-4 A3	03/24/2022	0.00	25.50	0.00	
	0.68% Due 09/16/2026	45,000.00	0.00	12.75	54.09	
			43,492.65	25.50	79.59	
362585AC5	GM Financial Securitized ART	04/05/2022	24,995.62	32.29	0.13	64.71
	2022-2 A3	04/13/2022	0.00	64.58	0.00	
	3.1% Due 02/16/2027	25,000.00	0.00	32.29	0.13	
			24,995.75	64.58	64.71	
36266FAC3	GM Financial Auto Lease Trust	05/03/2022	39,996.74	41.80	0.15	114.15
	2022-2 A3	05/11/2022	0.00	114.00	0.00	
	3.42% Due 06/20/2025	40,000.00	0.00	41.80	0.15	
			39,996.89	114.00	114.15	
437076CM2	Home Depot	03/24/2022	69,901.47	84.00	3.30	160.80
	Callable Note Cont 3/15/2025	03/28/2022	0.00	0.00	0.00	
	2.7% Due 04/15/2025	70,000.00	0.00	241.50	3.30	
			69,904.77	157.50	160.80	
43815EAC8	Honda Auto Receivables	Various	97,132.84	14.80	115.00	149.17
	2021-3 A3	Various	0.00	34.17	0.00	
	0.41% Due 11/18/2025	100,000.00	0.00	14.80	115.00	
			97,247.84	34.17	149.17	
438516CB0	Honeywell Intl	03/21/2022	96,926.76	562.50	97.77	210.27
	Callable Note Cont 5/1/2025	03/23/2022	0.00	0.00	0.00	
	1.35% Due 06/01/2025	100,000.00	0.00	675.00	97.77	
			97,024.53	112.50	210.27	
46647PAH9	JP Morgan Chase & Co	11/28/2022	0.00	0.00	1.31	4.89
	Callable Note 2X 3/1/2024	11/30/2022	38,921.60	(318.42)	0.00	
	3.22% Due 03/01/2025	40,000.00	0.00	322.00	1.31	
			38,922.91	3.58	4.89	

Exhibit G Income Earned

Account #10709



CUSIP	Security Description	Trade Date Settle Date Units	Book Value: Begin Book Value: Acq Book Value: Disp Book Value: End	Prior Accrued Inc. Received Ending Accrued Total Interest	Accr. Of Discount Amort. Of Premium Net Accret/Amort Income Earned	Total Income
46647PBK1	JP Morgan Chase & Co Callable Note Cont 4/22/2025 2.083% Due 04/22/2026	11/19/2021 11/23/2021 135,000.00	136,959.68 0.00 0.00 136,894.57	70.30 0.00 304.64 234.34	0.00 65.11 (65.11) 169.23	169.23
47800AAC4	John Deere Owner Trust 2022-B A3 3.74% Due 02/16/2027	07/12/2022 07/20/2022 35,000.00	34,996.93 0.00 0.00 34,997.00	58.18 109.08 58.18 109.08	0.07 0.00 0.07 109.15	109.15
58769KAD6	Mercedes-Benz Auto Lease Trust 2021-B A3 0.4% Due 11/15/2024	03/22/2022 03/24/2022 55,000.00	54,078.96 0.00 0.00 54,141.76	9.78 18.33 9.78 18.33	62.80 0.00 62.80 81.13	81.13
61747YEQ4	Morgan Stanley Callable Note S/A 4/17/2024 3.62% Due 04/17/2025	11/28/2022 11/30/2022 80,000.00	0.00 78,017.60 0.00 78,019.88	0.00 (345.91) 353.96 8.05	2.28 0.00 2.28 10.33	10.33
61747YET8	Morgan Stanley Callable Note Cont 7/17/2025 4.679% Due 07/17/2026	07/25/2022 07/27/2022 100,000.00	100,978.07 0.00 0.00 100,948.40	1,312.72 0.00 1,702.64 389.92	0.00 29.67 (29.67) 360.25	360.25
665859AW4	Northern Trust Company Callable Note Cont 4/10/2027 4% Due 05/10/2027	05/05/2022 05/10/2022 35,000.00	34,948.73 0.00 0.00 34,949.67	665.00 700.00 81.67 116.67	0.94 0.00 0.94 117.61	117.61
69371RR73	Paccar Financial Corp Note 2.85% Due 04/07/2025	Various Various 175,000.00	74,984.20 95,933.00 0.00 170,955.30	142.50 (364.17) 748.13 241.46	38.10 0.00 38.10 279.56	279.56
74340XBK6	Prologis LP Callable Note Cont 7/1/2026 3.25% Due 10/01/2026	03/24/2022 03/28/2022 85,000.00	85,774.04 0.00 0.00 85,756.68	230.21 0.00 460.42 230.21	0.00 17.36 (17.36) 212.85	212.85
756109AS3	Realty Income Corp Callable Note Cont 10/15/2026 3% Due 01/15/2027	09/20/2022 09/22/2022 110,000.00	102,826.70 0.00 0.00 102,966.81	971.67 0.00 1,246.67 275.00	140.11 0.00 140.11 415.11	415.11

Exhibit G Income Earned

Account #10709



CUSIP	Security Description	Trade Date Settle Date Units	Book Value: Begin Book Value: Acq Book Value: Disp Book Value: End	Prior Accrued Inc. Received Ending Accrued Total Interest	Accr. Of Discount Amort. Of Premium Net Accret/Amort Income Earned	Total Income
78016EZH3	Royal Bank of Canada	11/21/2022	0.00	0.00	41.80	191.78
	Note	11/23/2022	166,807.40	(2,155.93)	0.00	
	3.97% Due 07/26/2024	170,000.00	0.00	2,305.91	41.80	
			166,849.20	149.98	191.78	
79466LAG9	Salesforce.com Inc	12/03/2021	139,037.63	257.64	46.42	119.34
	Callable Note Cont 7/15/2022	12/07/2021	0.00	0.00	0.00	
	0.625% Due 07/15/2024	140,000.00	0.00	330.56	46.42	
			139,084.05	72.92	119.34	
808513BN4	Charles Schwab Corp	12/02/2021	149,547.12	134.38	27.01	120.76
	Callable Note Cont 2/18/2024	12/06/2021	0.00	0.00	0.00	
	0.75% Due 03/18/2024	150,000.00	0.00	228.13	27.01	
			149,574.13	93.75	120.76	
89114QCB2	Toronto Dominion Bank	11/22/2022	0.00	0.00	50.85	145.64
-	Note	11/25/2022	170,999.50	(1,169.10)	0.00	
	3.25% Due 03/11/2024	175,000.00	0.00	1,263.89	50.85	
		,	171,050.35	94.79	145.64	
89236TJZ9	Toyota Motor Credit Corp	03/17/2022	64,994.87	214.77	0.09	165.30
	Note	03/22/2022	0.00	0.00	0.00	
	3.05% Due 03/22/2027	65,000.00	0.00	379.98	0.09	
			64,994.96	165.21	165.30	
89238FAD5	Toyota Auto Receivables OT	04/07/2022	29,999.42	39.07	0.02	73.27
	2022-B A3	04/13/2022	0.00	73.25	0.00	
	2.93% Due 09/15/2026	30,000.00	0.00	39.07	0.02	
			29,999.44	73.25	73.27	
89788MAA0	Truist Financial Corp	03/21/2022	95,305.55	286.67	139.72	239.72
	Callable Note Cont 07/03/2025	03/23/2022	0.00	0.00	0.00	
	1.2% Due 08/05/2025	100,000.00	0.00	386.67	139.72	
			95,445.27	100.00	239.72	
9128282R0	US Treasury	08/29/2022	143,119.06	715.35	118.09	393.23
	Note	08/31/2022	0.00	0.00	0.00	
	2.25% Due 08/15/2027	150,000.00	0.00	990.49	118.09	
			143,237.15	275.14	393.23	
9128283D0	US Treasury	03/18/2022	280,710.65	17.40	0.00	492.90
	Note	03/21/2022	0.00	0.00	29.20	132.30
	2.25% Due 10/31/2024	280,000.00	0.00	539.50	(29.20)	
		_00,000.00	280,681.45	522.10	492.90	

Account #10709

Exhibit G Income Earned



CUSIP	Security Description	Trade Date Settle Date Units	Book Value: Begin Book Value: Acq Book Value: Disp Book Value: End	Prior Accrued Inc. Received Ending Accrued Total Interest	Accr. Of Discount Amort. Of Premium Net Accret/Amort Income Earned	Total Income
912828U24	US Treasury	03/18/2022	278,177.94	2,586.96	37.06	497.61
	Note	03/21/2022	0.00	2,800.00	0.00	
	2% Due 11/15/2026	280,000.00	0.00	247.51	37.06	
			278,215.00	460.55	497.61	
912828YY0	US Treasury	03/18/2022	277,675.32	1,651.09	88.16	487.61
	Note	03/21/2022	0.00	0.00	0.00	
	1.75% Due 12/31/2024	280,000.00	0.00	2,050.54	88.16	
			277,763.48	399.45	487.61	
912828ZE3	US Treasury	03/30/2022	193,622.09	115.38	304.98	413.16
	Note	03/31/2022	0.00	0.00	0.00	
	0.625% Due 03/31/2027	210,000.00	0.00	223.56	304.98	
			193,927.07	108.18	413.16	
912828ZT0	US Treasury	03/18/2022	266,677.45	294.54	424.28	481.66
	Note	03/21/2022	0.00	350.00	0.00	
	0.25% Due 05/31/2025	280,000.00	0.00	1.92	424.28	
			267,101.73	57.38	481.66	
91282CAB7	US Treasury	11/19/2021	274,046.55	176.90	178.07	235.14
	Note	11/22/2021	0.00	0.00	0.00	
	0.25% Due 07/31/2025	280,000.00	0.00	233.97	178.07	
			274,224.62	57.07	235.14	
91282CAT8	US Treasury	11/19/2021	273,083.72	1.93	189.49	247.50
	Note	11/22/2021	0.00	0.00	0.00	
	0.25% Due 10/31/2025	280,000.00	0.00	59.94	189.49	
		· ·	273,273.21	58.01	247.50	
91282CBA8	US Treasury	12/02/2021	208,828.89	99.69	85.90	107.42
	Note	12/03/2021	0.00	0.00	0.00	
	0.125% Due 12/15/2023	210,000.00	0.00	121.21	85.90	
		· ·	208,914.79	21.52	107.42	
91282CBM2	US Treasury	12/02/2021	223,434.76	59.61	99.69	122.62
5120200112	Note	12/03/2021	0.00	0.00	0.00	122.02
	0.125% Due 02/15/2024	225,000.00	0.00	82.54	99.69	
	, -, -	-,	223,534.45	22.93	122.62	
91282CBR1	US Treasury	11/19/2021	278,412.51	90.88	95.25	153.27
5110200111	Note	11/22/2021	0.00	0.00	0.00	100.27
	0.25% Due 03/15/2024	280,000.00	0.00	148.90	95.25	
			278,507.76	58.02	153.27	

Exhibit G Income Earned

Account #10709



CUSIP	Security Description	Trade Date Settle Date Units	Book Value: Begin Book Value: Acq Book Value: Disp Book Value: End	Prior Accrued Inc. Received Ending Accrued Total Interest	Accr. Of Discount Amort. Of Premium Net Accret/Amort Income Earned	Total Income
91282CCT6	US Treasury	12/17/2021	277,722.46	222.55	104.63	190.23
	Note	12/20/2021	0.00	0.00	0.00	
	0.375% Due 08/15/2024	280,000.00	0.00	308.15	104.63	
			277,827.09	85.60	190.23	
91282CCU3	US Treasury	03/18/2022	276,296.79	59.94	366.65	395.66
	Note	03/21/2022	0.00	0.00	0.00	
	0.125% Due 08/31/2023	280,000.00	0.00	88.95	366.65	
			276,663.44	29.01	395.66	
91282CCW9	US Treasury	03/18/2022	265,508.75	359.67	310.75	484.78
	Note	03/21/2022	0.00	0.00	0.00	
	0.75% Due 08/31/2026	280,000.00	0.00	533.70	310.75	
			265,819.50	174.03	484.78	
91282CDQ1	US Treasury	03/18/2022	269,957.46	1,179.35	198.08	483.40
	Note	03/21/2022	0.00	0.00	0.00	
	1.25% Due 12/31/2026	280,000.00	0.00	1,464.67	198.08	
		,	270,155.54	285.32	483.40	
91324PEC2	United Health Group Inc	11/19/2021	138,518.91	742.39	34.41	168.58
	Callable Note Cont 4/15/2026	11/23/2021	0.00	805.00	0.00	
	1.15% Due 05/15/2026	140,000.00	0.00	71.56	34.41	
			138,553.32	134.17	168.58	
92348KAV5	Verizon Master Trust	08/02/2022	29,998.79	34.10	0.04	93.04
	2022-5 A1A	08/11/2022	0.00	93.00	0.00	
	3.72% Due 07/20/2027	30,000.00	0.00	34.10	0.04	
			29,998.83	93.00	93.04	
			8,028,814.50	24,045.52	4,394.43	
			839,013.20	5,454.26	343.16	
			173.93	27,287.18	4,051.27	
Total Fixed Incon	ne	9,015,566.83	8,871,705.04	8,695.92	12,747.19	12,747.19
CASH & EQUIVAI	LENT					
62479MUH4	MUFG Bank Ltd/NY	11/18/2022	0.00	0.00	0.00	395.11
	Discount CP	11/21/2022	270,596.36	0.00	0.00	
	5.08% Due 07/17/2023	280,000.00	0.00	395.11	0.00	
			270,596.36	395.11	395.11	

Exhibit G Income Earned

Account #10709



CUSIP	Security Description	Trade Date Settle Date Units	Book Value: Begin Book Value: Acq Book Value: Disp Book Value: End	Prior Accrued Inc. Received Ending Accrued Total Interest	Accr. Of Discount Amort. Of Premium Net Accret/Amort Income Earned	Total Income
89233HVB7	Toyota Motor Credit	11/18/2022	0.00	0.00	0.00	402.11
	Discount CP	11/21/2022	269,424.48	0.00	0.00	
	5.17% Due 08/11/2023	280,000.00	0.00	402.11	0.00	
			269,424.48	402.11	402.11	
90USBAN\$0	US Bank	Various	27,290.53	0.00	0.00	0.00
	General Cash	Various	6,012,887.53	0.00	0.00	
		4,653,188.20	1,386,989.86	0.00	0.00	
			4,653,188.20	0.00	0.00	
			27,290.53	0.00	0.00	
			6,552,908.37	0.00	0.00	
			1,386,989.86	797.22	0.00	
Total Cash & Equ	ivalent	5,213,188.20	5,193,209.04	797.22	797.22	797.22
			8,056,105.03	24,045.52	4,394.43	
			7,391,921.57	5,454.26	343.16	
			1,387,163.79	28,084.40	4,051.27	
TOTAL PORTFOLI	0	14,228,755.03	14,064,914.08	9,493.14	13,544.41	13,544.41

Exhibit G Cash Flow Report

As of November 30, 2022



Payment Date	Transaction Type	CUSIP	Quantity	Security Description	Principal Amount	Income	Total Amount
12/01/2022	Interest	438516CB0	100,000.00	Honeywell Intl Callable Note Cont 5/1/2025 1.35% Due 6/1/2025	0.00	675.00	675.00
12/01/2022	Purchase	9128284L1	200,000.00	US Treasury Note 2.75% Due 4/30/2023	-198,539.06	-470.99	-199,010.05
12/01/2022	Purchase	313384CM9	250,000.00	FHLB Discount Note 4.365% Due 3/1/2023	-247,271.88	0.00	-247,271.88
12/01/2022	Purchase	24422EWM7	40,000.00	John Deere Capital Corp Note 4.55% Due 10/11/2024	-39,891.60	-252.78	-40,144.38
12/01/2022	Purchase	313384GW3	250,000.00	FHLB Discount Note 4.67% Due 6/14/2023	-243,676.04	0.00	-243,676.04
12/01/2022	Purchase	313384FE4	250,000.00	FHLB Discount Note 4.5% Due 5/5/2023	-245,156.25	0.00	-245,156.25
12/01/2022	Sale	90USBAN\$0	975,258.60	US Bank General Cash	975,258.60	0.00	975,258.60
12/13/2022	Interest	06406RBF3	95,000.00	Bank of NY Mellon Corp Callable Note Cont 6/13/2024 3.43% Due 6/13/2025	0.00	1,629.25	1,629.25
12/15/2022	Interest	91282CBA8	210,000.00	US Treasury Note 0.125% Due 12/15/2023	0.00	131.25	131.25
12/15/2022	Paydown	47800AAC4	35,000.00	John Deere Owner Trust 2022-B A3 3.74% Due 2/16/2027	0.00	109.08	109.08
12/15/2022	Paydown	58769KAD6	55,000.00	Mercedes-Benz Auto Lease Trust 2021-B A3 0.4% Due 11/15/2024	0.00	18.33	18.33
12/15/2022	Paydown	02589BAA8	100,000.00	American Express Credit Accoun 22-1 A 2.21% Due 3/15/2027	0.00	184.17	184.17
12/15/2022	Paydown	89238FAD5	30,000.00	Toyota Auto Receivables OT 2022-B A3 2.93% Due 9/15/2026	0.00	73.25	73.25
12/16/2022	Paydown	362554AC1	45,000.00	GM Financial Securitized Term 2021-4 A3 0.68% Due 9/16/2026	0.00	25.50	25.50
12/16/2022	Paydown	362585AC5	25,000.00	GM Financial Securitized ART 2022-2 A3 3.1% Due 2/16/2027	0.00	64.58	64.58
12/18/2022	Paydown	43815EAC8	100,000.00	Honda Auto Receivables 2021-3 A3 0.41% Due 11/18/2025	0.00	34.17	34.17

Exhibit G Cash Flow Report

As of November 30, 2022



Payment Date	Transaction Type	CUSIP	Quantity	Security Description	Principal Amount	Income	Total Amount
12/19/2022	Interest	06051GJD2	140,000.00	Bank of America Corp Callable Note Cont 6/19/2025 1.319% Due 6/19/2026	0.00	923.30	923.30
12/19/2022	Paydown	3137FBBX3	0.00	FHLMC K068 A2 3.244% Due 8/25/2027	0.00	270.33	270.33
12/19/2022	Paydown	3137BWWD2	0.00	FHLMC K725 A2 3.002% Due 1/25/2024	51.87	97.94	149.81
12/19/2022	Paydown	3137FARE0	0.00	FHLMC K727 A2 2.946% Due 7/25/2024	122.06	212.58	334.64
12/20/2022	Paydown	36266FAC3	40,000.00	GM Financial Auto Lease Trust 2022-2 A3 3.42% Due 6/20/2025	0.00	114.00	114.00
12/20/2022	Paydown	92348KAV5	30,000.00	Verizon Master Trust 2022-5 A1A 3.72% Due 7/20/2027	0.00	93.00	93.00
12/25/2022	Paydown	3137FBBX3	100,000.00	FHLMC K068 A2 3.244% Due 8/25/2027	0.00	270.33	270.33
12/25/2022	Paydown	05601XAC3	100,000.00	BMW Vehicle Lease Trust 2022-1 A3 1.1% Due 3/25/2025	0.00	91.67	91.67
12/25/2022	Paydown	3137BWWD2	39,098.69	FHLMC K725 A2 3.002% Due 1/25/2024	0.00	97.81	97.81
12/25/2022	Paydown	3137FARE0	86,468.14	FHLMC K727 A2 2.946% Due 7/25/2024	0.00	212.28	212.28
12/28/2022	Interest	3130ASDS5	95,000.00	FHLB Note 2.75% Due 6/28/2024	0.00	1,436.88	1,436.88
12/31/2022	Interest	912828YY0	280,000.00	US Treasury Note 1.75% Due 12/31/2024	0.00	2,450.00	2,450.00
12/31/2022	Interest	91282CDQ1	280,000.00	US Treasury Note 1.25% Due 12/31/2026	0.00	1,750.00	1,750.00
DEC 2022					897.70	10,240.93	11,138.63
01/08/2023	Interest	02665WDL2	100,000.00	American Honda Finance Note 1.2% Due 7/8/2025	0.00	600.00	600.00
01/12/2023	Interest	02665WCT6	80,000.00	American Honda Finance Note 3.55% Due 1/12/2024	0.00	1,420.00	1,420.00
01/15/2023	Interest	79466LAG9	140,000.00	Salesforce.com Inc Callable Note Cont 7/15/2022 0.625% Due 7/15/2024	0.00	437.50	437.50

Exhibit G Cash Flow Report

As of November 30, 2022



Payment Date	Transaction Type	CUSIP	Quantity	Security Description	Principal Amount	Income	Total Amount
01/15/2023	Interest	756109AS3	110,000.00	Realty Income Corp Callable Note Cont 10/15/2026 3% Due 1/15/2027	0.00	1,650.00	1,650.00
01/15/2023	Paydown	47800AAC4	35,000.00	John Deere Owner Trust 2022-B A3 3.74% Due 2/16/2027	0.00	109.08	109.08
01/15/2023	Paydown	02589BAA8	100,000.00	American Express Credit Accoun 22-1 A 2.21% Due 3/15/2027	0.00	184.17	184.17
01/15/2023	Paydown	58769KAD6	55,000.00	Mercedes-Benz Auto Lease Trust 2021-B A3 0.4% Due 11/15/2024	4,228.45	18.33	4,246.78
01/15/2023	Paydown	89238FAD5	30,000.00	Toyota Auto Receivables OT 2022-B A3 2.93% Due 9/15/2026	0.00	73.25	73.25
01/16/2023	Paydown	362554AC1	45,000.00	GM Financial Securitized Term 2021-4 A3 0.68% Due 9/16/2026	0.00	25.50	25.50
01/16/2023	Paydown	362585AC5	25,000.00	GM Financial Securitized ART 2022-2 A3 3.1% Due 2/16/2027	0.00	64.58	64.58
01/17/2023	Interest	61747YET8	100,000.00	Morgan Stanley Callable Note Cont 7/17/2025 4.679% Due 7/17/2026	0.00	2,300.51	2,300.51
01/18/2023	Paydown	43815EAC8	100,000.00	Honda Auto Receivables 2021-3 A3 0.41% Due 11/18/2025	0.00	34.17	34.17
01/20/2023	Paydown	92348KAV5	30,000.00	Verizon Master Trust 2022-5 A1A 3.72% Due 7/20/2027	0.00	93.00	93.00
01/20/2023	Paydown	36266FAC3	40,000.00	GM Financial Auto Lease Trust 2022-2 A3 3.42% Due 6/20/2025	0.00	114.00	114.00
01/25/2023	Paydown	3137BWWD2	39,098.69	FHLMC K725 A2 3.002% Due 1/25/2024	0.00	97.81	97.81
01/25/2023	Paydown	3137FARE0	86,468.14	FHLMC K727 A2 2.946% Due 7/25/2024	0.00	212.28	212.28
01/25/2023	Paydown	3137FBBX3	100,000.00	FHLMC K068 A2 3.244% Due 8/25/2027	0.00	270.33	270.33
01/25/2023	Paydown	05601XAC3	100,000.00	BMW Vehicle Lease Trust 2022-1 A3 1.1% Due 3/25/2025	0.00	91.67	91.67
01/26/2023	Interest	78016EZH3	170,000.00	Royal Bank of Canada Note 3.97% Due 7/26/2024	0.00	3,337.01	3,337.01
01/31/2023	Interest	91282CAB7	280,000.00	US Treasury Note 0.25% Due 7/31/2025	0.00	350.00	350.00

Exhibit G Cash Flow Report

As of November 30, 2022



Payment Date	Transaction Type	CUSIP	Quantity	Security Description	Principal Amount	Income	Total Amount
JAN 2023					4,228.45	11,483.19	15,711.64
02/05/2023	Interest	89788MAA0	100,000.00	Truist Financial Corp Callable Note Cont 07/03/2025 1.2% Due 8/5/2025	0.00	600.00	600.00
02/05/2023	Interest	06367WHH9	175,000.00	Bank of Montreal Note 3.3% Due 2/5/2024	0.00	2,887.50	2,887.50
02/15/2023	Interest	9128282R0	150,000.00	US Treasury Note 2.25% Due 8/15/2027	0.00	1,687.50	1,687.50
02/15/2023	Interest	91282CBM2	225,000.00	US Treasury Note 0.125% Due 2/15/2024	0.00	140.63	140.63
02/15/2023	Interest	91282CCT6	280,000.00	US Treasury Note 0.375% Due 8/15/2024	0.00	525.00	525.00
02/15/2023	Paydown	02589BAA8	100,000.00	American Express Credit Accoun 22-1 A 2.21% Due 3/15/2027	0.00	184.17	184.17
02/15/2023	Paydown	47800AAC4	35,000.00	John Deere Owner Trust 2022-B A3 3.74% Due 2/16/2027	0.00	109.08	109.08
02/15/2023	Paydown	58769KAD6	55,000.00	Mercedes-Benz Auto Lease Trust 2021-B A3 0.4% Due 11/15/2024	4,228.83	16.92	4,245.75
02/15/2023	Paydown	89238FAD5	30,000.00	Toyota Auto Receivables OT 2022-B A3 2.93% Due 9/15/2026	0.00	73.25	73.25
02/16/2023	Paydown	362585AC5	25,000.00	GM Financial Securitized ART 2022-2 A3 3.1% Due 2/16/2027	0.00	64.58	64.58
02/16/2023	Paydown	362554AC1	45,000.00	GM Financial Securitized Term 2021-4 A3 0.68% Due 9/16/2026	0.00	25.50	25.50
02/18/2023	Paydown	43815EAC8	100,000.00	Honda Auto Receivables 2021-3 A3 0.41% Due 11/18/2025	0.00	34.17	34.17
02/20/2023	Paydown	36266FAC3	40,000.00	GM Financial Auto Lease Trust 2022-2 A3 3.42% Due 6/20/2025	0.00	114.00	114.00
02/20/2023	Paydown	92348KAV5	30,000.00	Verizon Master Trust 2022-5 A1A 3.72% Due 7/20/2027	0.00	93.00	93.00
02/25/2023	Paydown	3137FBBX3	100,000.00	FHLMC K068 A2 3.244% Due 8/25/2027	0.00	270.33	270.33
02/25/2023	Paydown	05601XAC3	100,000.00	BMW Vehicle Lease Trust 2022-1 A3 1.1% Due 3/25/2025	0.00	91.67	91.67

Exhibit G Cash Flow Report

As of November 30, 2022



Payment Date	Transaction Type	CUSIP	Quantity	Security Description	Principal Amount	Income	Total Amount
02/25/2023	Paydown	3137BWWD2	39,098.69	FHLMC K725 A2 3.002% Due 1/25/2024	0.00	97.81	97.81
02/25/2023	Paydown	3137FARE0	86,468.14	FHLMC K727 A2 2.946% Due 7/25/2024	4,670.01	212.28	4,882.29
02/28/2023	Interest	91282CCW9	280,000.00	US Treasury Note 0.75% Due 8/31/2026	0.00	1,050.00	1,050.00
02/28/2023	Interest	91282CCU3	280,000.00	US Treasury Note 0.125% Due 8/31/2023	0.00	175.00	175.00
FEB 2023					8,898.84	8,452.39	17,351.23
03/01/2023	Interest	46647PAH9	40,000.00	JP Morgan Chase & Co Callable Note 2X 3/1/2024 3.22% Due 3/1/2025	0.00	644.00	644.00
03/10/2023	Interest	24422EVU0	140,000.00	John Deere Capital Corp Note 0.625% Due 9/10/2024	0.00	437.50	437.50
03/11/2023	Interest	89114QCB2	175,000.00	Toronto Dominion Bank Note 3.25% Due 3/11/2024	0.00	2,843.75	2,843.75
03/15/2023	Interest	91282CBR1	280,000.00	US Treasury Note 0.25% Due 3/15/2024	0.00	350.00	350.00
03/15/2023	Paydown	02589BAA8	100,000.00	American Express Credit Accoun 22-1 A 2.21% Due 3/15/2027	0.00	184.17	184.17
03/15/2023	Paydown	58769KAD6	55,000.00	Mercedes-Benz Auto Lease Trust 2021-B A3 0.4% Due 11/15/2024	4,229.22	15.51	4,244.73
03/15/2023	Paydown	47800AAC4	35,000.00	John Deere Owner Trust 2022-B A3 3.74% Due 2/16/2027	0.00	109.08	109.08
03/15/2023	Paydown	89238FAD5	30,000.00	Toyota Auto Receivables OT 2022-B A3 2.93% Due 9/15/2026	0.00	73.25	73.25
03/16/2023	Paydown	362585AC5	25,000.00	GM Financial Securitized ART 2022-2 A3 3.1% Due 2/16/2027	0.00	64.58	64.58
03/16/2023	Paydown	362554AC1	45,000.00	GM Financial Securitized Term 2021-4 A3 0.68% Due 9/16/2026	0.00	25.50	25.50
03/18/2023	Interest	808513BN4	150,000.00	Charles Schwab Corp Callable Note Cont 2/18/2024 0.75% Due 3/18/2024	0.00	562.50	562.50
03/18/2023	Paydown	43815EAC8	100,000.00	Honda Auto Receivables 2021-3 A3 0.41% Due 11/18/2025	4,752.38	34.17	4,786.55

Exhibit G Cash Flow Report

As of November 30, 2022



Payment Date	Transaction Type	CUSIP	Quantity	Security Description	Principal Amount	Income	Total Amount
03/20/2023	Paydown	36266FAC3	40,000.00	GM Financial Auto Lease Trust 2022-2 A3 3.42% Due 6/20/2025	0.00	114.00	114.00
03/20/2023	Paydown	92348KAV5	30,000.00	Verizon Master Trust 2022-5 A1A 3.72% Due 7/20/2027	0.00	93.00	93.00
03/22/2023	Interest	89236TJZ9	65,000.00	Toyota Motor Credit Corp Note 3.05% Due 3/22/2027	0.00	991.25	991.25
03/25/2023	Paydown	05601XAC3	100,000.00	BMW Vehicle Lease Trust 2022-1 A3 1.1% Due 3/25/2025	0.00	91.67	91.67
03/25/2023	Paydown	3137FARE0	86,468.14	FHLMC K727 A2 2.946% Due 7/25/2024	4,685.48	200.81	4,886.29
03/25/2023	Paydown	3137BWWD2	39,098.69	FHLMC K725 A2 3.002% Due 1/25/2024	0.00	97.81	97.81
03/25/2023	Paydown	3137FBBX3	100,000.00	FHLMC K068 A2 3.244% Due 8/25/2027	0.00	270.33	270.33
03/31/2023	Interest	912828ZE3	210,000.00	US Treasury Note 0.625% Due 3/31/2027	0.00	656.25	656.25
MAR 2023					13,667.08	7,859.13	21,526.21
04/01/2023	Interest	74340XBK6	85,000.00	Prologis LP Callable Note Cont 7/1/2026 3.25% Due 10/1/2026	0.00	1,381.25	1,381.25
04/07/2023	Interest	69371RR73	175,000.00	Paccar Financial Corp Note 2.85% Due 4/7/2025	0.00	2,493.75	2,493.75
04/13/2023	Interest	023135CE4	20,000.00	Amazon.com Inc Note 3% Due 4/13/2025	0.00	300.00	300.00
04/15/2023	Interest	437076CM2	70,000.00	Home Depot Callable Note Cont 3/15/2025 2.7% Due 4/15/2025	0.00	945.00	945.00
04/15/2023	Paydown	47800AAC4	35,000.00	John Deere Owner Trust 2022-B A3 3.74% Due 2/16/2027	0.00	109.08	109.08
04/15/2023	Paydown	02589BAA8	100,000.00	American Express Credit Accoun 22-1 A 2.21% Due 3/15/2027	0.00	184.17	184.17
04/15/2023	Paydown	58769KAD6	55,000.00	Mercedes-Benz Auto Lease Trust 2021-B A3 0.4% Due 11/15/2024	4,229.61	14.10	4,243.71
04/15/2023	Paydown	89238FAD5	30,000.00	Toyota Auto Receivables OT 2022-B A3 2.93% Due 9/15/2026	0.00	73.25	73.25

Exhibit G Cash Flow Report

As of November 30, 2022



Payment Date	Transaction Type	CUSIP	Quantity	Security Description	Principal Amount	Income	Total Amount
04/16/2023	Interest	3137EAEY1	280,000.00	FHLMC Note 0.125% Due 10/16/2023	0.00	175.00	175.00
04/16/2023	Paydown	362554AC1	45,000.00	GM Financial Securitized Term 2021-4 A3 0.68% Due 9/16/2026	0.00	25.50	25.50
04/16/2023	Paydown	362585AC5	25,000.00	GM Financial Securitized ART 2022-2 A3 3.1% Due 2/16/2027	0.00	64.58	64.58
04/17/2023	Interest	61747YEQ4	80,000.00	Morgan Stanley Callable Note S/A 4/17/2024 3.62% Due 4/17/2025	0.00	1,448.00	1,448.00
04/18/2023	Paydown	43815EAC8	100,000.00	Honda Auto Receivables 2021-3 A3 0.41% Due 11/18/2025	4,753.34	32.54	4,785.88
04/20/2023	Paydown	36266FAC3	40,000.00	GM Financial Auto Lease Trust 2022-2 A3 3.42% Due 6/20/2025	0.00	114.00	114.00
04/20/2023	Paydown	92348KAV5	30,000.00	Verizon Master Trust 2022-5 A1A 3.72% Due 7/20/2027	0.00	93.00	93.00
04/22/2023	Interest	46647PBK1	135,000.00	JP Morgan Chase & Co Callable Note Cont 4/22/2025 2.083% Due 4/22/2026	0.00	1,406.03	1,406.03
04/25/2023	Paydown	05601XAC3	100,000.00	BMW Vehicle Lease Trust 2022-1 A3 1.1% Due 3/25/2025	0.00	91.67	91.67
04/25/2023	Paydown	3137BWWD2	39,098.69	FHLMC K725 A2 3.002% Due 1/25/2024	0.00	97.81	97.81
04/25/2023	Paydown	3137FBBX3	100,000.00	FHLMC K068 A2 3.244% Due 8/25/2027	0.00	270.33	270.33
04/25/2023	Paydown	3137FARE0	86,468.14	FHLMC K727 A2 2.946% Due 7/25/2024	4,700.99	189.31	4,890.30
04/30/2023	Interest	9128283D0	280,000.00	US Treasury Note 2.25% Due 10/31/2024	0.00	3,150.00	3,150.00
04/30/2023	Interest	91282CAT8	280,000.00	US Treasury Note 0.25% Due 10/31/2025	0.00	350.00	350.00
APR 2023					13,683.94	13,008.37	26,692.31
05/03/2023	Maturity	037833AK6	100,000.00	Apple Inc Note 2.4% Due 5/3/2023	100,000.00	1,200.00	101,200.00
05/07/2023	Interest	3135G06G3	280,000.00	FNMA Note 0.5% Due 11/7/2025	0.00	700.00	700.00

Exhibit G Cash Flow Report

As of November 30, 2022



Payment Date	Transaction Type	CUSIP	Quantity	Security Description	Principal Amount	Income	Total Amount
05/08/2023	Interest	3130APQ81	100,000.00	FHLB Callable Note Mnthly 12/8/2021 1% Due 11/8/2024	0.00	500.00	500.00
05/08/2023	Interest	14913Q3B3	180,000.00	Caterpillar Finl Service Note 2.15% Due 11/8/2024	0.00	1,935.00	1,935.00
05/10/2023	Interest	665859AW4	35,000.00	Northern Trust Company Callable Note Cont 4/10/2027 4% Due 5/10/2027	0.00	700.00	700.00
05/12/2023	Interest	023135BW5	140,000.00	Amazon.com Inc Note 0.45% Due 5/12/2024	0.00	315.00	315.00
05/15/2023	Interest	912828U24	280,000.00	US Treasury Note 2% Due 11/15/2026	0.00	2,800.00	2,800.00
05/15/2023	Interest	91324PEC2	140,000.00	United Health Group Inc Callable Note Cont 4/15/2026 1.15% Due 5/15/2026	0.00	805.00	805.00
05/15/2023	Paydown	47800AAC4	35,000.00	John Deere Owner Trust 2022-B A3 3.74% Due 2/16/2027	0.00	109.08	109.08
05/15/2023	Paydown	02589BAA8	100,000.00	American Express Credit Accoun 22-1 A 2.21% Due 3/15/2027	0.00	184.17	184.17
05/15/2023	Paydown	58769KAD6	55,000.00	Mercedes-Benz Auto Lease Trust 2021-B A3 0.4% Due 11/15/2024	4,230.00	12.69	4,242.69
05/15/2023	Paydown	89238FAD5	30,000.00	Toyota Auto Receivables OT 2022-B A3 2.93% Due 9/15/2026	0.00	73.25	73.25
05/16/2023	Paydown	362554AC1	45,000.00	GM Financial Securitized Term 2021-4 A3 0.68% Due 9/16/2026	0.00	25.50	25.50
05/16/2023	Paydown	362585AC5	25,000.00	GM Financial Securitized ART 2022-2 A3 3.1% Due 2/16/2027	0.00	64.58	64.58
05/18/2023	Interest	3133ENEJ5	560,000.00	FFCB Note 0.875% Due 11/18/2024	0.00	2,450.00	2,450.00
05/18/2023	Paydown	43815EAC8	100,000.00	Honda Auto Receivables 2021-3 A3 0.41% Due 11/18/2025	4,754.29	30.92	4,785.21
05/20/2023	Paydown	36266FAC3	40,000.00	GM Financial Auto Lease Trust 2022-2 A3 3.42% Due 6/20/2025	0.00	114.00	114.00
05/20/2023	Paydown	92348KAV5	30,000.00	Verizon Master Trust 2022-5 A1A 3.72% Due 7/20/2027	0.00	93.00	93.00

Exhibit G Cash Flow Report

As of November 30, 2022



Payment Date	Transaction Type	CUSIP	Quantity	Security Description	Principal Amount	Income	Total Amount
05/25/2023	Paydown	3137BWWD2	39,098.69	FHLMC K725 A2 3.002% Due 1/25/2024	0.00	97.81	97.81
05/25/2023	Paydown	3137FARE0	86,468.14	FHLMC K727 A2 2.946% Due 7/25/2024	4,716.55	177.77	4,894.32
05/25/2023	Paydown	3137FBBX3	100,000.00	FHLMC K068 A2 3.244% Due 8/25/2027	0.00	270.33	270.33
05/25/2023	Paydown	05601XAC3	100,000.00	BMW Vehicle Lease Trust 2022-1 A3 1.1% Due 3/25/2025	8,893.41	91.67	8,985.08
05/31/2023	Interest	912828ZT0	280,000.00	US Treasury Note 0.25% Due 5/31/2025	0.00	350.00	350.00
MAY 2023					122,594.25	13,099.77	135,694.02
06/01/2023	Interest	438516CB0	100,000.00	Honeywell Intl Callable Note Cont 5/1/2025 1.35% Due 6/1/2025	0.00	675.00	675.00
06/13/2023	Interest	06406RBF3	95,000.00	Bank of NY Mellon Corp Callable Note Cont 6/13/2024 3.43% Due 6/13/2025	0.00	1,629.25	1,629.25
06/15/2023	Interest	91282CBA8	210,000.00	US Treasury Note 0.125% Due 12/15/2023	0.00	131.25	131.25
06/15/2023	Paydown	89238FAD5	30,000.00	Toyota Auto Receivables OT 2022-B A3 2.93% Due 9/15/2026	0.00	73.25	73.25
06/15/2023	Paydown	02589BAA8	100,000.00	American Express Credit Accoun 22-1 A 2.21% Due 3/15/2027	0.00	184.17	184.17
06/15/2023	Paydown	47800AAC4	35,000.00	John Deere Owner Trust 2022-B A3 3.74% Due 2/16/2027	0.00	109.08	109.08
06/15/2023	Paydown	58769KAD6	55,000.00	Mercedes-Benz Auto Lease Trust 2021-B A3 0.4% Due 11/15/2024	4,230.39	11.28	4,241.67
06/16/2023	Paydown	362554AC1	45,000.00	GM Financial Securitized Term 2021-4 A3 0.68% Due 9/16/2026	0.00	25.50	25.50
06/16/2023	Paydown	362585AC5	25,000.00	GM Financial Securitized ART 2022-2 A3 3.1% Due 2/16/2027	0.00	64.58	64.58
06/18/2023	Paydown	43815EAC8	100,000.00	Honda Auto Receivables 2021-3 A3 0.41% Due 11/18/2025	4,755.24	29.29	4,784.53
06/19/2023	Interest	06051GJD2	140,000.00	Bank of America Corp Callable Note Cont 6/19/2025 1.319% Due 6/19/2026	0.00	923.30	923.30

Exhibit G Cash Flow Report

As of November 30, 2022



Payment Date	Transaction Type	CUSIP	Quantity	Security Description	Principal Amount	Income	Total Amount
06/20/2023	Paydown	36266FAC3	40,000.00	GM Financial Auto Lease Trust 2022-2 A3 3.42% Due 6/20/2025	0.00	114.00	114.00
06/20/2023	Paydown	92348KAV5	30,000.00	Verizon Master Trust 2022-5 A1A 3.72% Due 7/20/2027	0.00	93.00	93.00
06/25/2023	Paydown	3137FBBX3	100,000.00	FHLMC K068 A2 3.244% Due 8/25/2027	0.00	270.33	270.33
06/25/2023	Paydown	05601XAC3	100,000.00	BMW Vehicle Lease Trust 2022-1 A3 1.1% Due 3/25/2025	8,932.40	83.51	9,015.91
06/25/2023	Paydown	3137BWWD2	39,098.69	FHLMC K725 A2 3.002% Due 1/25/2024	0.00	97.81	97.81
06/25/2023	Paydown	3137FARE0	86,468.14	FHLMC K727 A2 2.946% Due 7/25/2024	4,732.17	166.19	4,898.36
06/28/2023	Interest	3130ASDS5	95,000.00	FHLB Note 2.75% Due 6/28/2024	0.00	1,306.25	1,306.25
06/30/2023	Interest	912828YY0	280,000.00	US Treasury Note 1.75% Due 12/31/2024	0.00	2,450.00	2,450.00
06/30/2023	Interest	91282CDQ1	280,000.00	US Treasury Note 1.25% Due 12/31/2026	0.00	1,750.00	1,750.00
JUN 2023					22,650.20	10,187.04	32,837.24
07/08/2023	Interest	02665WDL2	100,000.00	American Honda Finance Note 1.2% Due 7/8/2025	0.00	600.00	600.00
07/12/2023	Interest	02665WCT6	80,000.00	American Honda Finance Note 3.55% Due 1/12/2024	0.00	1,420.00	1,420.00
07/15/2023	Interest	756109AS3	110,000.00	Realty Income Corp Callable Note Cont 10/15/2026 3% Due 1/15/2027	0.00	1,650.00	1,650.00
07/15/2023	Interest	79466LAG9	140,000.00	Salesforce.com Inc Callable Note Cont 7/15/2022 0.625% Due 7/15/2024	0.00	437.50	437.50
07/15/2023	Paydown	89238FAD5	30,000.00	Toyota Auto Receivables OT 2022-B A3 2.93% Due 9/15/2026	0.00	73.25	73.25
07/15/2023	Paydown	47800AAC4	35,000.00	John Deere Owner Trust 2022-B A3 3.74% Due 2/16/2027	0.00	109.08	109.08
07/15/2023	Paydown	02589BAA8	100,000.00	American Express Credit Accoun 22-1 A 2.21% Due 3/15/2027	0.00	184.17	184.17

Exhibit G Cash Flow Report

As of November 30, 2022



Payment Date	Transaction Type	CUSIP	Quantity	Security Description	Principal Amount	Income	Total Amount
07/15/2023	Paydown	58769KAD6	55,000.00	Mercedes-Benz Auto Lease Trust 2021-B A3 0.4% Due 11/15/2024	4,230.77	9.87	4,240.64
07/16/2023	Paydown	362585AC5	25,000.00	GM Financial Securitized ART 2022-2 A3 3.1% Due 2/16/2027	0.00	64.58	64.58
07/16/2023	Paydown	362554AC1	45,000.00	GM Financial Securitized Term 2021-4 A3 0.68% Due 9/16/2026	2,137.86	25.50	2,163.36
07/17/2023	Interest	61747YET8	100,000.00	Morgan Stanley Callable Note Cont 7/17/2025 4.679% Due 7/17/2026	0.00	2,339.50	2,339.50
07/17/2023	Maturity	62479MUH4	280,000.00	MUFG Bank Ltd/NY Discount CP 5.08% Due 7/17/2023	270,596.36	9,403.64	280,000.00
07/18/2023	Paydown	43815EAC8	100,000.00	Honda Auto Receivables 2021-3 A3 0.41% Due 11/18/2025	4,756.19	27.67	4,783.86
07/20/2023	Paydown	36266FAC3	40,000.00	GM Financial Auto Lease Trust 2022-2 A3 3.42% Due 6/20/2025	0.00	114.00	114.00
07/20/2023	Paydown	92348KAV5	30,000.00	Verizon Master Trust 2022-5 A1A 3.72% Due 7/20/2027	0.00	93.00	93.00
07/25/2023	Paydown	3137BWWD2	39,098.69	FHLMC K725 A2 3.002% Due 1/25/2024	0.00	97.81	97.81
07/25/2023	Paydown	3137FBBX3	100,000.00	FHLMC K068 A2 3.244% Due 8/25/2027	0.00	270.33	270.33
07/25/2023	Paydown	05601XAC3	100,000.00	BMW Vehicle Lease Trust 2022-1 A3 1.1% Due 3/25/2025	8,971.54	75.33	9,046.87
07/25/2023	Paydown	3137FARE0	86,468.14	FHLMC K727 A2 2.946% Due 7/25/2024	4,747.84	154.57	4,902.41
07/26/2023	Interest	78016EZH3	170,000.00	Royal Bank of Canada Note 3.97% Due 7/26/2024	0.00	3,374.50	3,374.50
07/31/2023	Interest	91282CAB7	280,000.00	US Treasury Note 0.25% Due 7/31/2025	0.00	350.00	350.00
JUL 2023					295,440.56	20,874.30	316,314.86
08/05/2023	Interest	89788MAA0	100,000.00	Truist Financial Corp Callable Note Cont 07/03/2025 1.2% Due 8/5/2025	0.00	600.00	600.00
08/05/2023	Interest	06367WHH9	175,000.00	Bank of Montreal Note 3.3% Due 2/5/2024	0.00	2,887.50	2,887.50

Exhibit G Cash Flow Report

As of November 30, 2022



Payment Date	Transaction Type	CUSIP	Quantity	Security Description	Principal Amount	Income	Total Amount
08/11/2023	Maturity	89233HVB7	280,000.00	Toyota Motor Credit Discount CP 5.17% Due 8/11/2023	269,424.48	10,575.52	280,000.00
08/15/2023	Interest	9128282R0	150,000.00	US Treasury Note 2.25% Due 8/15/2027	0.00	1,687.50	1,687.50
08/15/2023	Interest	91282CBM2	225,000.00	US Treasury Note 0.125% Due 2/15/2024	0.00	140.63	140.63
08/15/2023	Interest	91282CCT6	280,000.00	US Treasury Note 0.375% Due 8/15/2024	0.00	525.00	525.00
08/15/2023	Paydown	02589BAA8	100,000.00	American Express Credit Accoun 22-1 A 2.21% Due 3/15/2027	0.00	184.17	184.17
08/15/2023	Paydown	58769KAD6	55,000.00	Mercedes-Benz Auto Lease Trust 2021-B A3 0.4% Due 11/15/2024	4,231.16	8.46	4,239.62
08/15/2023	Paydown	89238FAD5	30,000.00	Toyota Auto Receivables OT 2022-B A3 2.93% Due 9/15/2026	0.00	73.25	73.25
08/15/2023	Paydown	47800AAC4	35,000.00	John Deere Owner Trust 2022-B A3 3.74% Due 2/16/2027	0.00	109.08	109.08
08/16/2023	Paydown	362554AC1	45,000.00	GM Financial Securitized Term 2021-4 A3 0.68% Due 9/16/2026	2,138.36	24.29	2,162.65
08/16/2023	Paydown	362585AC5	25,000.00	GM Financial Securitized ART 2022-2 A3 3.1% Due 2/16/2027	0.00	64.58	64.58
08/18/2023	Paydown	43815EAC8	100,000.00	Honda Auto Receivables 2021-3 A3 0.41% Due 11/18/2025	4,757.14	26.05	4,783.19
08/20/2023	Paydown	92348KAV5	30,000.00	Verizon Master Trust 2022-5 A1A 3.72% Due 7/20/2027	0.00	93.00	93.00
08/20/2023	Paydown	36266FAC3	40,000.00	GM Financial Auto Lease Trust 2022-2 A3 3.42% Due 6/20/2025	0.00	114.00	114.00
08/25/2023	Paydown	3137BWWD2	39,098.69	FHLMC K725 A2 3.002% Due 1/25/2024	0.00	97.81	97.81
08/25/2023	Paydown	3137FBBX3	100,000.00	FHLMC K068 A2 3.244% Due 8/25/2027	0.00	270.33	270.33
08/25/2023	Paydown	05601XAC3	100,000.00	BMW Vehicle Lease Trust 2022-1 A3 1.1% Due 3/25/2025	9,010.87	67.10	9,077.97
08/25/2023	Paydown	3137FARE0	86,468.14	FHLMC K727 A2 2.946% Due 7/25/2024	4,763.55	142.92	4,906.47

Exhibit G Cash Flow Report

As of November 30, 2022



Payment Date	Transaction Type	CUSIP	Quantity	Security Description	Principal Amount	Income	Total Amount
08/31/2023	Interest	91282CCW9	280,000.00	US Treasury Note 0.75% Due 8/31/2026	0.00	1,050.00	1,050.00
08/31/2023	Maturity	91282CCU3	280,000.00	US Treasury Note 0.125% Due 8/31/2023	280,000.00	175.00	280,175.00
AUG 2023					574,325.56	18,916.19	593,241.75
09/01/2023	Interest	46647PAH9	40,000.00	JP Morgan Chase & Co Callable Note 2X 3/1/2024 3.22% Due 3/1/2025	0.00	644.00	644.00
09/10/2023	Interest	24422EVU0	140,000.00	John Deere Capital Corp Note 0.625% Due 9/10/2024	0.00	437.50	437.50
09/11/2023	Interest	89114QCB2	175,000.00	Toronto Dominion Bank Note 3.25% Due 3/11/2024	0.00	2,843.75	2,843.75
09/15/2023	Interest	91282CBR1	280,000.00	US Treasury Note 0.25% Due 3/15/2024	0.00	350.00	350.00
09/15/2023	Paydown	89238FAD5	30,000.00	Toyota Auto Receivables OT 2022-B A3 2.93% Due 9/15/2026	0.00	73.25	73.25
09/15/2023	Paydown	47800AAC4	35,000.00	John Deere Owner Trust 2022-B A3 3.74% Due 2/16/2027	0.00	109.08	109.08
09/15/2023	Paydown	02589BAA8	100,000.00	American Express Credit Accoun 22-1 A 2.21% Due 3/15/2027	0.00	184.17	184.17
09/15/2023	Paydown	58769KAD6	55,000.00	Mercedes-Benz Auto Lease Trust 2021-B A3 0.4% Due 11/15/2024	4,231.55	7.05	4,238.60
09/16/2023	Paydown	362554AC1	45,000.00	GM Financial Securitized Term 2021-4 A3 0.68% Due 9/16/2026	2,138.86	23.08	2,161.94
09/16/2023	Paydown	362585AC5	25,000.00	GM Financial Securitized ART 2022-2 A3 3.1% Due 2/16/2027	0.00	64.58	64.58
09/18/2023	Interest	808513BN4	150,000.00	Charles Schwab Corp Callable Note Cont 2/18/2024 0.75% Due 3/18/2024	0.00	562.50	562.50
09/18/2023	Paydown	43815EAC8	100,000.00	Honda Auto Receivables 2021-3 A3 0.41% Due 11/18/2025	4,758.10	24.42	4,782.52
09/20/2023	Paydown	36266FAC3	40,000.00	GM Financial Auto Lease Trust 2022-2 A3 3.42% Due 6/20/2025	0.00	114.00	114.00
09/20/2023	Paydown	92348KAV5	30,000.00	Verizon Master Trust 2022-5 A1A 3.72% Due 7/20/2027	0.00	93.00	93.00

Exhibit G Cash Flow Report

As of November 30, 2022



Payment Date	Transaction Type	CUSIP	Quantity	Security Description	Principal Amount	Income	Total Amount
09/22/2023	Interest	89236TJZ9	65,000.00	Toyota Motor Credit Corp Note 3.05% Due 3/22/2027	0.00	991.25	991.25
09/25/2023	Paydown	3137FARE0	86,468.14	FHLMC K727 A2 2.946% Due 7/25/2024	4,779.33	131.22	4,910.55
09/25/2023	Paydown	3137FBBX3	100,000.00	FHLMC K068 A2 3.244% Due 8/25/2027	0.00	270.33	270.33
09/25/2023	Paydown	05601XAC3	100,000.00	BMW Vehicle Lease Trust 2022-1 A3 1.1% Due 3/25/2025	9,050.37	58.84	9,109.21
09/25/2023	Paydown	3137BWWD2	39,098.69	FHLMC K725 A2 3.002% Due 1/25/2024	0.00	97.81	97.81
09/30/2023	Interest	912828ZE3	210,000.00	US Treasury Note 0.625% Due 3/31/2027	0.00	656.25	656.25
SEP 2023					24,958.21	7,736.08	32,694.29
10/01/2023	Interest	74340XBK6	85,000.00	Prologis LP Callable Note Cont 7/1/2026 3.25% Due 10/1/2026	0.00	1,381.25	1,381.25
10/07/2023	Interest	69371RR73	175,000.00	Paccar Financial Corp Note 2.85% Due 4/7/2025	0.00	2,493.75	2,493.75
10/13/2023	Interest	023135CE4	20,000.00	Amazon.com Inc Note 3% Due 4/13/2025	0.00	300.00	300.00
10/15/2023	Interest	437076CM2	70,000.00	Home Depot Callable Note Cont 3/15/2025 2.7% Due 4/15/2025	0.00	945.00	945.00
10/15/2023	Paydown	47800AAC4	35,000.00	John Deere Owner Trust 2022-B A3 3.74% Due 2/16/2027	0.00	109.08	109.08
10/15/2023	Paydown	58769KAD6	55,000.00	Mercedes-Benz Auto Lease Trust 2021-B A3 0.4% Due 11/15/2024	4,231.94	5.64	4,237.58
10/15/2023	Paydown	02589BAA8	100,000.00	American Express Credit Accoun 22-1 A 2.21% Due 3/15/2027	0.00	184.17	184.17
10/15/2023	Paydown	89238FAD5	30,000.00	Toyota Auto Receivables OT 2022-B A3 2.93% Due 9/15/2026	0.00	73.25	73.25
10/16/2023	Maturity	3137EAEY1	280,000.00	FHLMC Note 0.125% Due 10/16/2023	280,000.00	175.00	280,175.00
10/16/2023	Paydown	362554AC1	45,000.00	GM Financial Securitized Term 2021-4 A3 0.68% Due 9/16/2026	2,139.36	21.86	2,161.22

Exhibit G Cash Flow Report

As of November 30, 2022



Payment Date	Transaction Type	CUSIP	Quantity	Security Description	Principal Amount	Income	Total Amount
10/16/2023	Paydown	362585AC5	25,000.00	GM Financial Securitized ART 2022-2 A3 3.1% Due 2/16/2027	0.00	64.58	64.58
10/17/2023	Interest	61747YEQ4	80,000.00	Morgan Stanley Callable Note S/A 4/17/2024 3.62% Due 4/17/2025	0.00	1,448.00	1,448.00
10/18/2023	Paydown	43815EAC8	100,000.00	Honda Auto Receivables 2021-3 A3 0.41% Due 11/18/2025	4,759.05	22.79	4,781.84
10/20/2023	Paydown	92348KAV5	30,000.00	Verizon Master Trust 2022-5 A1A 3.72% Due 7/20/2027	0.00	93.00	93.00
10/20/2023	Paydown	36266FAC3	40,000.00	GM Financial Auto Lease Trust 2022-2 A3 3.42% Due 6/20/2025	0.00	114.00	114.00
10/22/2023	Interest	46647PBK1	135,000.00	JP Morgan Chase & Co Callable Note Cont 4/22/2025 2.083% Due 4/22/2026	0.00	1,406.03	1,406.03
10/25/2023	Paydown	3137BWWD2	39,098.69	FHLMC K725 A2 3.002% Due 1/25/2024	9,724.64	97.81	9,822.45
10/25/2023	Paydown	3137FARE0	86,468.14	FHLMC K727 A2 2.946% Due 7/25/2024	4,795.15	119.49	4,914.64
10/25/2023	Paydown	05601XAC3	100,000.00	BMW Vehicle Lease Trust 2022-1 A3 1.1% Due 3/25/2025	9,090.04	50.55	9,140.59
10/25/2023	Paydown	3137FBBX3	100,000.00	FHLMC K068 A2 3.244% Due 8/25/2027	0.00	270.33	270.33
10/31/2023	Interest	9128283D0	280,000.00	US Treasury Note 2.25% Due 10/31/2024	0.00	3,150.00	3,150.00
10/31/2023	Interest	91282CAT8	280,000.00	US Treasury Note 0.25% Due 10/31/2025	0.00	350.00	350.00
OCT 2023					314,740.18	12,875.58	327,615.76
11/07/2023	Interest	3135G06G3	280,000.00	FNMA Note 0.5% Due 11/7/2025	0.00	700.00	700.00
11/08/2023	Interest	14913Q3B3	180,000.00	Caterpillar Finl Service Note 2.15% Due 11/8/2024	0.00	1,935.00	1,935.00
11/08/2023	Interest	3130APQ81	100,000.00	FHLB Callable Note Mnthly 12/8/2021 1% Due 11/8/2024	0.00	500.00	500.00
11/10/2023	Interest	665859AW4	35,000.00	Northern Trust Company Callable Note Cont 4/10/2027 4% Due 5/10/2027	0.00	700.00	700.00

Exhibit G Cash Flow Report

As of November 30, 2022



Payment Date	Transaction Type	CUSIP	Quantity	Security Description	Principal Amount	Income	Total Amount
11/12/2023	Interest	023135BW5	140,000.00	Amazon.com Inc Note 0.45% Due 5/12/2024	0.00	315.00	315.00
11/15/2023	Interest	91324PEC2	140,000.00	United Health Group Inc Callable Note Cont 4/15/2026 1.15% Due 5/15/2026	0.00	805.00	805.00
11/15/2023	Interest	912828U24	280,000.00	US Treasury Note 2% Due 11/15/2026	0.00	2,800.00	2,800.00
11/15/2023	Paydown	02589BAA8	100,000.00	American Express Credit Accoun 22-1 A 2.21% Due 3/15/2027	0.00	184.17	184.17
11/15/2023	Paydown	47800AAC4	35,000.00	John Deere Owner Trust 2022-B A3 3.74% Due 2/16/2027	0.00	109.08	109.08
11/15/2023	Paydown	58769KAD6	55,000.00	Mercedes-Benz Auto Lease Trust 2021-B A3 0.4% Due 11/15/2024	4,232.32	4.23	4,236.55
11/15/2023	Paydown	89238FAD5	30,000.00	Toyota Auto Receivables OT 2022-B A3 2.93% Due 9/15/2026	1,400.24	73.25	1,473.49
11/16/2023	Paydown	362585AC5	25,000.00	GM Financial Securitized ART 2022-2 A3 3.1% Due 2/16/2027	0.00	64.58	64.58
11/16/2023	Paydown	362554AC1	45,000.00	GM Financial Securitized Term 2021-4 A3 0.68% Due 9/16/2026	2,139.86	20.65	2,160.51
11/18/2023	Interest	3133ENEJ5	560,000.00	FFCB Note 0.875% Due 11/18/2024	0.00	2,450.00	2,450.00
11/18/2023	Paydown	43815EAC8	100,000.00	Honda Auto Receivables 2021-3 A3 0.41% Due 11/18/2025	4,759.99	21.17	4,781.16
11/20/2023	Paydown	36266FAC3	40,000.00	GM Financial Auto Lease Trust 2022-2 A3 3.42% Due 6/20/2025	0.00	114.00	114.00
11/20/2023	Paydown	92348KAV5	30,000.00	Verizon Master Trust 2022-5 A1A 3.72% Due 7/20/2027	0.00	93.00	93.00
11/25/2023	Paydown	3137FBBX3	100,000.00	FHLMC K068 A2 3.244% Due 8/25/2027	0.00	270.33	270.33
11/25/2023	Paydown	05601XAC3	100,000.00	BMW Vehicle Lease Trust 2022-1 A3 1.1% Due 3/25/2025	9,129.89	42.21	9,172.10
11/25/2023	Paydown	3137BWWD2	39,098.69	FHLMC K725 A2 3.002% Due 1/25/2024	9,757.92	73.48	9,831.40

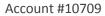
Exhibit G Cash Flow Report

As of November 30, 2022



Payment Date	Transaction Type	CUSIP	Quantity	Security Description	Principal Amount	Income	Total Amount
11/25/2023	Paydown	3137FARE0	86,468.14	FHLMC K727 A2 2.946% Due 7/25/2024	4,811.02	107.72	4,918.74
11/30/2023	Interest	912828ZT0	280,000.00	US Treasury Note 0.25% Due 5/31/2025	0.00	350.00	350.00
NOV 2023					36,231.24	11,732.87	47,964.11
TOTAL					1,432,316.21	146,465.84	1,578,782.05

Exhibit G Important Disclosures





Chandler Asset Management, Inc. ("Chandler") is an SEC registered investment adviser. For additional information about our firm, please see our current disclosures (Form ADV). To obtain a copy of our current disclosures, you may contact your client service representative by calling the number on the front of this statement or you may visit our website at www.chandlerasset.com.

Information contained in this monthly statement is confidential and is provided for informational purposes only and should not be construed as specific investment or legal advice. The information contained herein was obtained from sources believed to be reliable as of the date of this statement, but may become outdated or superseded at any time without notice.

Custody: Your qualified custodian bank maintains control of all assets reflected in this statement and we urge you to compare this statement to the one you receive from your qualified custodian. Chandler does not have any authority to withdraw or deposit funds from/to the custodian account.

Valuation: Prices are provided by IDC, an independent pricing source. In the event IDC does not provide a price or if the price provided is not reflective of fair market value, Chandler will obtain pricing from an alternative approved third party pricing source in accordance with our written valuation policy and procedures. Our valuation procedures are also disclosed in Item 5 of our Form ADV Part 2A.

Performance: Performance results are presented gross-of-advisory fees and represent the client's Total Return. The deduction of advisory fees lowers performance results. These results include the reinvestment of dividends and other earnings. Past performance may not be indicative of future results. Therefore, clients should not assume that future performance of any specific investment or investment strategy will be profitable or equal to past performance levels. All investment strategies have the potential for profit or loss. Economic factors, market conditions or changes in investment strategies, contributions or withdrawals may materially alter the performance and results of your portfolio.

Source ice Data Indices, LLC ("ICE"), used with permission. ICE PERMITS USE OF THE ICE INDICES AND RELATED DATA ON AN "AS IS" BASIS; ICE, ITS AFFILIATES AND THEIR RESPECTIVE THIRD PARTY SUPPLIERS DISCLAIM ANY AND ALL WARRANTIES AND REPRESENTATIONS, EXPRESS AND/OR IMPLIED, INCLUDING ANY WARRANTIES OF MERCHANTABILITY OR FITNESS FOR A PARTICULAR PURPOSE OR USE, INCLUDING THE INDICES, INDEX DATA AND ANY DATA INCLUDED IN, RELATED TO, OR DERIVED THEREFROM. NEITHER ICE DATA, ITS AFFILIATES OR THEIR RESPECTIVE THIRD PARTY PROVIDERS GUARANTEE THE QUALITY, ADEQUACY, ACCURACY, TIMELINESS OR COMPLETENESS OF THE INDICES OR THE INDEX DATA OR ANY COMPONENT THEREOF, AND THE INDICES AND INDEX DATA AND ALL COMPONENTS THEREOF ARE PROVIDED ON AN "AS IS" BASIS AND LICENSEE'S USE IS AT LICENSEE'S OWN RISK. ICE DATA, ITS AFFILIATES AND THEIR RESPECTIVE THIRD PARTY DO NOT SPONSOR, ENDORSE, OR RECOMMEND CHANDLER, OR ANY OF ITS PRODUCTS OR SERVICES.

Index returns assume reinvestment of all distributions. Historical performance results for investment indexes generally do not reflect the deduction of transaction and/or custodial charges or the deduction of an investment management fee, the incurrence of which would have the effect of decreasing historical performance results. It is not possible to invest directly in an index.

Ratings: Ratings information have been provided by Moody's, S&P and Fitch through data feeds we believe to be reliable as of the date of this statement, however we cannot guarantee its accuracy.

Security level ratings for U.S. Agency issued mortgage-backed securities ("MBS") reflect the issuer rating because the securities themselves are not rated. The issuing U.S. Agency guarantees the full and timely payment of both principal and interest and carries a AA+/Aaa/AAA by S&P, Moody's and Fitch respectively.

Exhibit G **Benchmark Index & Disclosures**



Santa Clara Valley Open Space A Account #10709	thority Benchmark Index & Disclosures	$\left(\right)$
Benchmark Index	Disclosure	
ICE BofA 1-3 Yr US Treasury Index	The ICE BofA 1-3 Year US Treasury Index tracks the performance of US dollar-denominated sovereign debt publicly issued by the US government in its domestic market. Qualifying securities must have at least one year remaining term to final maturity and less than three years remaining term to final maturity, a fixed coupon schedule, and a minimum amount outstanding of \$1 billion. Qualifying securities market at least 18 months to final maturity at the time of issuance.	
ICE BofA 1-5 Yr US Treasury & Agency Index	The ICE BofA 1-5 Year US Treasury & Agency Index tracks the performance of US dollar denominated US Treasury and nonsubordinated US agency debt issued in the US domestic market. Qualifying securities must have an investment grade rating (based on an average of Mood S&P and Fitch). Qualifying securities must have at least one year remaining term to final maturity and less than five years remaining term final maturity, at least 18 months to maturity at time of issuance, a fixed coupon schedule, and a minimum amount outstanding of \$1 billi for sovereigns and \$250 million for agencies.	ly's, to



Santa Clara Valley Open Space Authority - Account #10709

MONTHLY ACCOUNT STATEMENT

DECEMBER 1, 2022 THROUGH DECEMBER 31, 2022

Chandler Team:

For questions about your account, please call (800) 317-4747,

or contact operations@chandlerasset.com

Custodian

US Bank

Alexander Bazan

(503) 402-5305

CHANDLER ASSET MANAGEMENT chandlerasset.com

Information contained herein is confidential. We urge you to compare this statement to the one you receive from your qualified custodian. Please see Important Disclosures.

Exhibit G Portfolio Summary

As of December 31, 2022



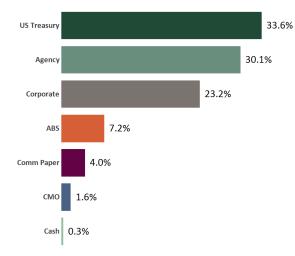
33.6%

18.8%

Account #10709

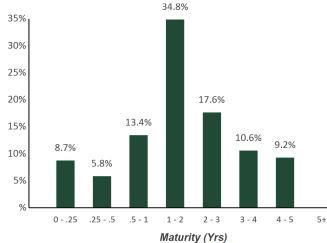
PORTFOLIO CHARACTERISTICS	
Average Modified Duration	1.62
Average Coupon	2.23%
Average Purchase YTM	3.05%
Average Market YTM	4.63%
Average S&P/Moody Rating	AA+/Aa1
Average Final Maturity	1.87 yrs
Average Life	1.65 yrs

SECTOR ALLOCATION



ACCOUNT SUMMARY		
	Beg. Values as of 11/30/22	End Values as of 12/31/22
Market Value	13,651,888	13,656,336
Accrued Interest	28,084	51,461
Total Market Value	13,679,972	13,707,797
Income Earned Cont/WD	13,544	31,247 -961
Par	14,228,755	14,307,950
Book Value	14,064,914	14,071,823
Cost Value	14,030,358	14,029,314

MATURITY DISTRIBUTION



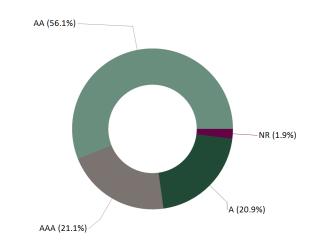
Federal Farm Credit Bank7.5%Federal Home Loan Mortgage Corp3.6%Toyota Motor Corp2.4%MUFG Bank Ltd/NY2.0%Federal National Mortgage Assoc1.8%Morgan Stanley1.3%Total71.0%

CREDIT QUALITY (S&P)

TOP ISSUERS

Government of United States

Federal Home Loan Bank



PERFORMANCE REVIEW

							Annualized		
TOTAL RATE OF RETURN	1M	3M	YTD	1YR	2YRS	3YRS	5YRS	10YRS	12/31/2021
Santa Clara Valley Open Space Authority	0.21%	0.94%	-4.75%	-4.75%	N/A	N/A	N/A	N/A	N/A
ICE BofA 1-3 Yr US Treasury Index	0.20%	0.74%	-3.65%	-3.65%	N/A	N/A	N/A	N/A	N/A
ICE BofA 1-5 Yr US Treasury & Agency Index	0.07%	0.94%	-5.25%	-5.25%	N/A	N/A	N/A	N/A	N/A

Chandler Asset Management - CONFIDENTIAL

Exhibit G Reconciliation Summary

Account #10709



BOOK VALUE F	RECONCILIATION	
BEGINNING BOOK VALUE		\$14,064,914.08
Acquisition		
+ Security Purchases	\$4,609,762.69	
+ Money Market Fund Purchases	\$10,935.97	
+ Money Market Contributions	\$0.00	
+ Security Contributions	\$0.00	
+ Security Transfers	\$0.00	
Total Acquisitions		\$4,620,698.66
Dispositions		
- Security Sales	\$0.00	
- Money Market Fund Sales	\$4,620,592.47	
- MMF Withdrawals	\$961.34	
- Security Withdrawals	\$0.00	
- Security Transfers	\$0.00	
- Other Dispositions	\$0.00	
- Maturites	\$0.00	
- Calls	\$0.00	
- Principal Paydowns	\$186.71	
Total Dispositions		\$4,621,740.52
Amortization/Accretion		
+/- Net Accretion	\$7,951.20	
		\$7,951.20
Gain/Loss on Dispositions		
+/- Realized Gain/Loss	\$0.00	
		\$0.00
ENDING BOOK VALUE		\$14,071,823.42

CASH TRANSACTION SUMMARY								
	\$4,653,188.20							
\$0.00								
\$0.00								
\$0.00								
\$10,749.26								
\$0.00								
\$0.00								
\$0.00								
\$0.00								
\$0.00								
\$186.71								
\$10,935.97								
\$961.34								
\$4,609,762.69								
\$10,829.78								
Total Dispositions \$4,621,553.81								
ENDING BOOK VALUE								
	\$0.00 \$0.00 \$10,749.26 \$0.00 \$0.00 \$0.00 \$0.00 \$0.00 \$0.00 \$186.71 \$10,935.97 \$961.34 \$4,609,762.69 \$10,829.78							

Exhibit G Holdings Report

Account #10709



CUSIP	Security Description	Par Value/Units	Purchase Date Book Yield	Cost Value Book Value	Mkt Price Mkt YTM	Market Value Accrued Int.	% of Port. Gain/Loss	Moody/S&P Fitch	Maturity Duration
ABS									
58769KAD6	Mercedes-Benz Auto Lease Trust 2021- B A3 0.4% Due 11/15/2024	55,000.00	03/22/2022 2.37%	53,614.26 54,206.65	97.12 5.30%	53,414.75 9.78	0.39% (791.90)	NR / AAA AAA	1.88 0.59
05601XAC3	BMW Vehicle Lease Trust 2022-1 A3 1.1% Due 3/25/2025	100,000.00	03/29/2022 2.70%	97,562.50 98,490.43	96.74 5.29%	96,743.97 18.33	0.71% (1,746.46)	NR / AAA AAA	2.23 0.78
36266FAC3	GM Financial Auto Lease Trust 2022-2 A3 3.42% Due 6/20/2025	40,000.00	05/03/2022 3.45%	39,995.83 39,997.05	97.83 5.23%	39,132.06 41.80	0.29% (864.99)	NR / AAA AAA	2.47 1.22
43815EAC8	Honda Auto Receivables 2021-3 A3 0.41% Due 11/18/2025	100,000.00	Various 2.52%	96,304.49 97,366.66	95.39 5.35%	95,393.86 14.80	0.70% (1,972.80)	NR / AAA AAA	2.88 0.94
89238JAC9	Toyota Auto Receivables Trust 2021-D A3 0.71% Due 4/15/2026	100,000.00	12/14/2022 5.48%	94,175.78 94,293.44	94.21 5.70%	94,210.00 31.56	0.69% (83.44)	NR / AAA AAA	3.29 1.18
89238FAD5	Toyota Auto Receivables OT 2022-B A3 2.93% Due 9/15/2026	30,000.00	04/07/2022 2.95%	29,999.30 29,999.45	96.70 5.00%	29,011.47 39.07	0.21% (987.98)	Aaa / AAA NR	3.71 1.62
05522RDD7	Bank of America Credit Card Tr 2021-A1 A1 0.44% Due 9/15/2026	150,000.00	12/06/2022 5.19%	140,812.50 141,258.86	94.27 5.12%	141,406.86 29.33	1.03% 148.00	NR / AAA AAA	3.71 1.24
362554AC1	GM Financial Securitized Term 2021-4 A3 0.68% Due 9/16/2026	45,000.00	03/22/2022 2.80%	43,038.28 43,548.54	94.48 5.54%	42,516.56 12.75	0.31% (1,031.98)	Aaa / AAA NR	3.71 1.15
47800AAC4	John Deere Owner Trust 2022-B A3 3.74% Due 2/16/2027	35,000.00	07/12/2022 3.77%	34,996.66 34,997.08	97.70 4.93%	34,195.27 58.18	0.25% (801.81)	Aaa / NR AAA	4.13 1.99
362585AC5	GM Financial Securitized ART 2022-2 A3 3.1% Due 2/16/2027	125,000.00	Various 4.62%	121,651.03 121,740.99	96.88 5.05%	121,100.92 161.46	0.88% (640.07)	Aaa / AAA NR	4.13 1.63
02589BAA8	American Express Credit Accoun 22-1 A 2.21% Due 3/15/2027	100,000.00	03/21/2022 2.69%	98,664.06 99,012.78	94.33 4.99%	94,334.34 98.22	0.69% (4,678.44)	Aaa / NR AAA	4.21 2.09
92348KAA1	Verizon Master Trust 2021-1 A 0.5% Due 5/20/2027	125,000.00	12/01/2022 4.24%	116,845.70 117,118.18	93.95 4.13%	117,436.25 19.10	0.86% 318.07	Aaa / AAA AAA	4.39 1.70
92348KAV5	Verizon Master Trust 2022-5 A1A 3.72% Due 7/20/2027	30,000.00	08/02/2022 3.75%	29,998.68 29,998.87	98.48 5.00%	29,545.02 34.10	0.22% (453.85)	NR / AAA AAA	4.55 1.54
Total ABS		1,035,000.00	3.80%	997,659.07 1,002,028.98	5.09%	988,441.33 568.48	7.21% (13,587.65)	Aaa / AAA AAA	3.52 1.35

Exhibit G Holdings Report

Account #10709



CUSIP	Security Description	Par Value/Units	Purchase Date Book Yield	Cost Value Book Value	Mkt Price Mkt YTM	Market Value Accrued Int.	% of Port. Gain/Loss	Moody/S&P Fitch	Maturity Duration
AGENCY									
313384AD1	FHLB Discount Note 3.93% Due 1/4/2023	900,000.00	12/21/2022 3.99%	898,722.75 898,722.75	99.86 3.99%	898,722.75 982.50	6.56% 0.00	P-1 / A-1+ F-1+	0.01 0.01
313384CM9	FHLB Discount Note 4.365% Due 3/1/2023	250,000.00	11/30/2022 4.47%	247,271.88 247,271.88	98.91 4.47%	247,271.88 939.69	1.81% 0.00	P-1/A-1+ F-1+	0.16 0.16
313384FE4	FHLB Discount Note 4.5% Due 5/5/2023	250,000.00	11/30/2022 4.65%	245,156.25 245,156.25	98.06 4.65%	245,156.25 968.75	1.80% 0.00	P-1/A-1+ F-1+	0.34 0.33
313384GW3	FHLB Discount Note 4.67% Due 6/14/2023	250,000.00	11/30/2022 4.85%	243,676.04 243,676.04	97.47 4.85%	243,676.04 1,005.35	1.78% 0.00	P-1 / A-1+ F-1+	0.45 0.44
3137EAEY1	FHLMC Note 0.125% Due 10/16/2023	280,000.00	12/03/2021 0.63%	277,393.20 278,894.32	96.45 4.75%	270,056.51 72.92	1.97% (8,837.81)	Aaa / AA+ AAA	0.79 0.77
3130ATUQ8	FHLB Note 4.75% Due 3/8/2024	250,000.00	12/05/2022 4.77%	249,944.25 249,947.41	99.91 4.83%	249,763.91 1,880.21	1.84% (183.50)	Aaa / AA+ NR	1.19 1.13
3130ATVC8	FHLB Note 4.875% Due 6/14/2024	250,000.00	12/05/2022 4.71%	250,560.25 250,534.05	100.15 4.76%	250,381.96 1,828.13	1.84% (152.09)	Aaa / AA+ NR	1.45 1.38
3130ASDS5	FHLB Note 2.75% Due 6/28/2024	95,000.00	06/09/2022 2.87%	94,779.60 94,839.92	97.29 4.65%	92,426.24 21.77	0.67% (2,413.68)	Aaa / AA+ NR	1.49 1.44
3133ENL40	FFCB Note 3.5% Due 9/13/2024	250,000.00	12/05/2022 4.53%	245,672.50 245,846.40	98.20 4.61%	245,505.16 2,625.00	1.81% (341.24)	Aaa / AA+ AAA	1.70 1.61
3130A2UW4	FHLB Note 2.875% Due 9/13/2024	250,000.00	12/05/2022 4.53%	243,012.50 243,293.30	97.12 4.65%	242,803.22 2,156.25	1.79% (490.08)	Aaa / AA+ AAA	1.70 1.62
3130APQ81	FHLB Callable Note Mnthly 12/8/2021 1% Due 11/8/2024	100,000.00	08/01/2022 3.11%	95,422.00 96,261.39	93.50 4.71%	93,496.03 147.22	0.68% (2,765.36)	Aaa / AA+ NR	1.86 1.80
3133ENEJ5	FFCB Note 0.875% Due 11/18/2024	560,000.00	Various 0.92%	559,210.40 559,502.34	93.64 4.43%	524,402.86 585.28	3.83% (35,099.48)	Aaa / AA+ AAA	1.88 1.83
3133EN3M0	FFCB Note 4.625% Due 12/5/2024	250,000.00	12/05/2022 4.54%	250,400.00 250,385.75	100.15 4.54%	250,370.78 835.07	1.83% (14.97)	Aaa / AA+ AAA	1.93 1.82
3135G06G3	FNMA Note 0.5% Due 11/7/2025	280,000.00	11/19/2021 1.12%	273,271.60 275,156.11	90.01 4.26%	252,029.97 210.00	1.84% (23,126.14)	Aaa / AA+ AAA	2.85 2.77
Total Agency		4,215,000.00	3.42%	4,174,493.22 4,179,487.91	4.47%	4,106,063.56 14,258.14	30.06% (73,424.35)	Aaa / AAA AAA	1.09 1.04

Account #10709

Exhibit G **Holdings Report**

As of December 31, 2022



A3 / A-

А

0.59%

(21.29)

Maturity

Duration

0.00

0.00

0.00

0.00

1.07

0.94

1.57

1.31

4.65

4.16

2.83

2.49

0.54

0.53

0.61

0.59

0.58

0.56

0.34

0.33

1.03

0.98

CUSIP	Security Description	Par Value/Units	Purchase Date Book Yield	Cost Value Book Value	Mkt Price Mkt YTM	Market Value Accrued Int.	% of Port. Gain/Loss	Moody/S&P Fitch
CASH								
90USBAN\$0	US Bank General Cash	42,570.36	Various 0.00%	42,570.36 42,570.36	1.00 0.00%	42,570.36 0.00	0.31% 0.00	NR / NR NR
Total Cash		42,570.36	N/A	42,570.36 42,570.36	0.00%	42,570.36 0.00	0.31% 0.00	NR / NR NR
СМО								
3137BWWD2	FHLMC K725 A2 3.002% Due 1/25/2024	39,042.75	03/22/2022 2.42%	39,353.87 39,218.27	97.91 5.03%	38,227.34 97.67	0.28% (990.93)	NR / AAA AAA
3137FARE0	FHLMC K727 A2 2.946% Due 7/25/2024	86,337.37	03/24/2022 2.26%	87,129.92 86,862.85	97.09 5.06%	83,821.02 211.96	0.61% (3,041.83)	NR / AAA NR
3137FBBX3	FHLMC K068 A2 3.244% Due 8/25/2027	100,000.00	08/29/2022 3.62%	98,257.81 98,377.12	95.10 4.42%	95,099.29 270.33	0.70% (3,277.83)	Aaa / NR NR
Total CMO		225,380.12	2.88%	224,741.60 224,458.24	4.78%	217,147.65 579.96	1.59% (7,310.59)	Aaa / AAA AAA
COMMERCIAL	PAPER							
62479MUH4	MUFG Bank Ltd/NY Discount CP 5.08% Due 7/17/2023	280,000.00	11/18/2022 5.30%	270,596.36 270,596.36	96.64 5.30%	270,596.36 1,619.95	1.99% 0.00	P-1 / A-1 NR
89233HVB7	Toyota Motor Credit Discount CP 5.17% Due 8/11/2023	280,000.00	11/18/2022 5.40%	269,424.48 269,424.48	96.22 5.40%	269,424.48 1,648.66	1.98% 0.00	P-1/A-1+ F-1
Total Commer	cial Paper	560,000.00	5.35%	540,020.84 540,020.84	5.35%	540,020.84 3,268.61	3.96% 0.00	P-1 / A-1 F-1
CORPORATE								
037833AK6	Apple Inc Note 2.4% Due 5/3/2023	100,000.00	03/21/2022 1.83%	100,626.00 100,188.11	99.20 4.78%	99,199.16 386.67	0.73% (988.95)	Aaa / AA+ NR

11/28/2022

4.88%

80,000.00

American Honda Finance Note

3.55% Due 1/12/2024

02665WCT6

78,856.80

78,946.46

98.66

4.90%

78,925.17

1,333.22

Exhibit G Holdings Report

Account #10709



CUSIP	Security Description	Par Value/Units	Purchase Date Book Yield	Cost Value Book Value	Mkt Price Mkt YTM	Market Value Accrued Int.	% of Port. Gain/Loss	Moody/S&P Fitch	Maturity Duration
CORPORATE									
06367WHH9	Bank of Montreal Note 3.3% Due 2/5/2024	175,000.00	11/22/2022 5.13%	171,328.50 171,639.36	98.15 5.05%	171,770.59 2,342.08	1.27% 131.23	A2 / A- AA-	1.10 1.04
89114QCB2	Toronto Dominion Bank Note 3.25% Due 3/11/2024	175,000.00	11/22/2022 5.09%	170,999.50 171,313.10	97.87 5.11%	171,272.91 1,737.85	1.26% (40.19)	A1 / A AA-	1.19 1.14
808513BN4	Charles Schwab Corp Callable Note Cont 2/18/2024 0.75% Due 3/18/2024	150,000.00	12/02/2021 0.97%	149,250.00 149,602.04	95.07 4.99%	142,602.00 321.88	1.04% (7,000.04)	A2 / A A	1.21 1.18
023135BW5	Amazon.com Inc Note 0.45% Due 5/12/2024	140,000.00	12/03/2021 0.95%	138,321.40 139,059.45	94.22 4.88%	131,914.71 85.75	0.96% (7,144.74)	A1 / AA AA-	1.36 1.33
79466LAG9	Salesforce.com Inc Callable Note Cont 7/15/2022 0.625% Due 7/15/2024	140,000.00	12/03/2021 1.03%	138,528.60 139,132.01	93.84 4.83%	131,377.25 403.47	0.96% (7,754.76)	A2 / A+ NR	1.54 1.49
78016EZH3	Royal Bank of Canada Note 3.97% Due 7/26/2024	170,000.00	11/21/2022 5.15%	166,807.40 167,011.18	98.50 4.98%	167,442.96 2,868.33	1.24% 431.78	A1 / A AA-	1.57 1.47
24422EVU0	John Deere Capital Corp Note 0.625% Due 9/10/2024	140,000.00	12/03/2021 1.00%	138,570.60 139,123.64	93.36 4.76%	130,702.67 269.79	0.96% (8,420.97)	A2 / A A	1.70 1.64
24422EWM7	John Deere Capital Corp Note 4.55% Due 10/11/2024	40,000.00	11/29/2022 4.70%	39,891.60 39,896.54	100.03 4.53%	40,013.64 404.44	0.29% 117.10	A2 / A A	1.78 1.67
14913Q3B3	Caterpillar Finl Service Note 2.15% Due 11/8/2024	180,000.00	Various 1.91%	182,106.60 180,741.18	95.45 4.74%	171,816.03 569.75	1.26% (8,925.15)	A2 / A A	1.86 1.78
46647PAH9	JP Morgan Chase & Co Callable Note 2X 3/1/2024 3.22% Due 3/1/2025	40,000.00	11/28/2022 5.72%	38,921.60 38,963.58	97.18 5.73%	38,873.73 429.33	0.29% (89.85)	A1 / A- AA-	2.17 1.11
69371RR73	Paccar Financial Corp Note 2.85% Due 4/7/2025	175,000.00	Various 3.88%	170,913.50 171,101.45	95.96 4.75%	167,927.01 1,163.75	1.23% (3,174.44)	A1 / A+ NR	2.27 2.14
023135CE4	Amazon.com Inc Note 3% Due 4/13/2025	20,000.00	04/11/2022 3.06%	19,968.20 19,975.83	96.57 4.60%	19,313.36 130.00	0.14% (662.47)	A1 / AA AA-	2.28 2.16
437076CM2	Home Depot Callable Note Cont 3/15/2025 2.7% Due 4/15/2025	70,000.00	03/24/2022 2.76%	69,877.50 69,908.18	95.87 4.62%	67,105.90 399.00	0.49% (2,802.28)	A2 / A A	2.29 2.17
61747YEQ4	Morgan Stanley Callable Note S/A 4/17/2024 3.62% Due 4/17/2025	80,000.00	11/28/2022 5.53%	78,017.60 78,090.60	97.61 5.34%	78,091.36 595.29	0.57% 0.76	A1 / A- A+	2.30 2.14

Exhibit G Holdings Report

Account #10709



CUSIP	Security Description	Par Value/Units	Purchase Date Book Yield	Cost Value Book Value	Mkt Price Mkt YTM	Market Value Accrued Int.	% of Port. Gain/Loss	Moody/S&P Fitch	Maturity Duration
CORPORATE									
713448CT3	Pepsico Inc. Callable Note Cont 1/30/2025 2.75% Due 4/30/2025	170,000.00	12/15/2022 4.49%	163,448.20 163,546.89	95.65 4.74%	162,599.73 792.15	1.19% (947.16)	A1 / A+ NR	2.33 2.21
438516CB0	Honeywell Intl Callable Note Cont 5/1/2025 1.35% Due 6/1/2025	100,000.00	03/21/2022 2.60%	96,200.00 97,125.56	92.53 4.65%	92,526.69 112.50	0.68% (4,598.87)	A2 / A A	2.42 2.33
06406RBF3	Bank of NY Mellon Corp Callable Note Cont 6/13/2024 3.43% Due 6/13/2025	95,000.00	06/08/2022 3.43%	95,000.00 95,000.00	97.81 4.79%	92,915.64 162.93	0.68% (2,084.36)	A1 / A AA-	2.45 2.31
02665WDL2	American Honda Finance Note 1.2% Due 7/8/2025	100,000.00	03/23/2022 3.02%	94,355.00 95,680.47	91.51 4.82%	91,514.60 576.67	0.67% (4,165.87)	A3 / A- A	2.52 2.41
89788MAA0	Truist Financial Corp Callable Note Cont 07/03/2025 1.2% Due 8/5/2025	100,000.00	03/21/2022 3.00%	94,267.00 95,589.64	91.52 4.71%	91,520.82 486.67	0.67% (4,068.82)	A3 / A- A	2.60 2.49
037833BY5	Apple Inc Callable Note Cont 11/23/2025 3.25% Due 2/23/2026	75,000.00	12/15/2022 4.29%	72,711.75 72,737.35	96.14 4.58%	72,103.99 866.67	0.53% (633.36)	Aaa / AA+ NR	3.15 2.91
46647PBK1	JP Morgan Chase & Co Callable Note Cont 4/22/2025 2.083% Due 4/22/2026	135,000.00	11/19/2021 1.48%	137,704.05 136,827.30	92.78 5.44%	125,256.92 538.98	0.92% (11,570.38)	A1 / A- AA-	3.31 2.20
91324PEC2	United Health Group Inc Callable Note Cont 4/15/2026 1.15% Due 5/15/2026	140,000.00	11/19/2021 1.46%	138,125.40 138,588.89	89.43 4.57%	125,206.47 205.72	0.91% (13,382.42)	A3 / A+ A	3.37 3.23
06051GJD2	Bank of America Corp Callable Note Cont 6/19/2025 1.319% Due 6/19/2026	140,000.00	11/19/2021 2.41%	138,769.40 139,067.28	90.23 5.45%	126,328.09 61.55	0.92% (12,739.19)	A2 / A- AA-	3.47 3.29
61747YET8	Morgan Stanley Callable Note Cont 7/17/2025 4.679% Due 7/17/2026	100,000.00	07/25/2022 4.29%	101,074.00 100,917.75	98.37 5.37%	98,365.03 2,092.55	0.73% (2,552.72)	A1 / A- A+	3.55 2.32
74340XBK6	Prologis LP Callable Note Cont 7/1/2026 3.25% Due 10/1/2026	85,000.00	03/24/2022 2.98%	85,900.15 85,738.75	94.00 5.02%	79,902.45 690.63	0.59% (5,836.30)	A3 / A NR	3.75 3.44
756109AS3	Realty Income Corp Callable Note Cont 10/15/2026 3% Due 1/15/2027	110,000.00	09/20/2022 4.73%	102,639.90 103,111.58	92.60 5.05%	101,861.69 1,521.67	0.75% (1,249.89)	A3 / A- NR	4.04 3.68

Exhibit G Holdings Report

Account #10709



CUSIP	Security Description	Par Value/Units	Purchase Date Book Yield	Cost Value Book Value	Mkt Price Mkt YTM	Market Value Accrued Int.	% of Port. Gain/Loss	Moody/S&P Fitch	Maturity Duration
CORPORATE									
89236TJZ9	Toyota Motor Credit Corp Note 3.05% Due 3/22/2027	65,000.00	03/17/2022 3.05%	64,994.15 64,995.06	93.40 4.79%	60,707.98 545.19	0.45% (4,287.08)	A1 / A+ A+	4.22 3.86
665859AW4	Northern Trust Company Callable Note Cont 4/10/2027 4% Due 5/10/2027	35,000.00	05/05/2022 4.04%	34,943.30 34,950.63	97.78 4.57%	34,221.49 198.33	0.25% (729.14)	A2 / A+ A+	4.36 3.93
Total Corporate		3,325,000.00	3.14%	3,273,117.70 3,278,569.86	4.92%	3,163,380.04 22,292.81	23.24% (115,189.82)	A1 / A A+	2.23 2.02
US TREASURY									
9128284L1	US Treasury Note 2.75% Due 4/30/2023	200,000.00	11/30/2022 4.54%	198,539.06 198,840.99	99.44 4.44%	198,882.80 941.99	1.46% 41.81	Aaa / AA+ AAA	0.33 0.33
91282CCU3	US Treasury Note 0.125% Due 8/31/2023	280,000.00	03/18/2022 1.75%	273,546.88 277,042.32	96.98 4.81%	271,545.40 118.92	1.98% (5,496.92)	Aaa / AA+ AAA	0.67 0.65
9128285D8	US Treasury Note 2.875% Due 9/30/2023	275,000.00	12/09/2022 4.67%	271,165.04 271,427.71	98.76 4.58%	271,583.95 2,020.00	2.00% 156.24	Aaa / AA+ AAA	0.75 0.72
912828WE6	US Treasury Note 2.75% Due 11/15/2023	275,000.00	12/09/2022 4.75%	270,080.08 270,371.20	98.30 4.76%	270,316.47 981.87	1.98% (54.73)	Aaa / AA+ AAA	0.87 0.85
91282CBA8	US Treasury Note 0.125% Due 12/15/2023	210,000.00	12/02/2021 0.63%	207,875.39 209,003.55	95.79 4.68%	201,165.30 12.26	1.47% (7,838.25)	Aaa / AA+ AAA	0.96 0.93
91282CBM2	US Treasury Note 0.125% Due 2/15/2024	225,000.00	12/02/2021 0.67%	222,328.12 223,637.47	95.03 4.71%	213,820.20 106.23	1.56% (9,817.27)	Aaa / AA+ AAA	1.13 1.10
91282CBR1	US Treasury Note 0.25% Due 3/15/2024	280,000.00	11/19/2021 0.67%	277,320.31 278,606.18	94.84 4.71%	265,551.44 208.84	1.94% (13,054.74)	Aaa / AA+ AAA	1.21 1.17
9128286R6	US Treasury Note 2.25% Due 4/30/2024	280,000.00	12/01/2022 4.62%	271,020.31 271,543.40	96.86 4.71%	271,206.32 1,079.01	1.99% (337.08)	Aaa / AA+ AAA	1.33 1.28
91282CCT6	US Treasury Note 0.375% Due 8/15/2024	280,000.00	12/17/2021 0.84%	276,620.31 277,935.22	93.46 4.60%	261,679.60 396.60	1.91% (16,255.62)	Aaa / AA+ AAA	1.62 1.58
9128283D0	US Treasury Note 2.25% Due 10/31/2024	280,000.00	03/18/2022 2.12%	280,929.69 280,651.27	96.10 4.49%	269,073.56 1,079.01	1.97% (11,577.71)	Aaa / AA+ AAA	1.84 1.76
912828YY0	US Treasury Note 1.75% Due 12/31/2024	280,000.00	03/18/2022 2.15%	277,014.06 277,854.59	94.98 4.40%	265,934.48 13.54	1.94% (11,920.11)	Aaa / AA+ AAA	2.00 1.93
912828ZT0	US Treasury Note 0.25% Due 5/31/2025	280,000.00	03/18/2022 2.17%	263,495.31 267,540.16	90.86 4.28%	254,395.40 61.54	1.86% (13,144.76)	Aaa / AA+ AAA	2.42 2.36

Exhibit G Holdings Report

Account #10709



CUSIP	Security Description	Par Value/Units	Purchase Date Book Yield	Cost Value Book Value	Mkt Price Mkt YTM	Market Value Accrued Int.	% of Port. Gain/Loss	Moody/S&P Fitch	Maturity Duration
US TREASURY	,								
91282CAB7	US Treasury Note 0.25% Due 7/31/2025	280,000.00	11/19/2021 1.04%	272,004.69 274,408.63	90.31 4.25%	252,864.08 292.93	1.85% (21,544.55)	Aaa / AA+ AAA	2.58 2.52
91282CAT8	US Treasury Note 0.25% Due 10/31/2025	280,000.00	11/19/2021 1.09%	270,910.94 273,469.01	89.51 4.22%	250,621.84 119.89	1.83% (22,847.17)	Aaa / AA+ AAA	2.84 2.76
91282CCW9	US Treasury Note 0.75% Due 8/31/2026	280,000.00	03/18/2022 2.18%	263,178.13 266,140.60	88.66 4.12%	248,259.48 713.54	1.82% (17,881.12)	Aaa / AA+ AAA	3.67 3.53
912828U24	US Treasury Note 2% Due 11/15/2026	280,000.00	03/18/2022 2.17%	277,900.00 278,253.29	92.58 4.09%	259,229.60 727.07	1.90% (19,023.69)	Aaa / AA+ AAA	3.88 3.66
91282CDQ1	US Treasury Note 1.25% Due 12/31/2026	280,000.00	03/18/2022 2.16%	268,471.88 270,360.22	89.68 4.07%	251,092.24 9.67	1.83% (19,267.98)	Aaa / AA+ AAA	4.00 3.83
912828ZE3	US Treasury Note 0.625% Due 3/31/2027	210,000.00	03/30/2022 2.52%	191,436.33 194,242.23	86.91 4.01%	182,511.42 335.34	1.33% (11,730.81)	Aaa / AA+ AAA	4.25 4.10
9128282R0	US Treasury Note 2.25% Due 8/15/2027	150,000.00	08/29/2022 3.30%	142,875.00 143,359.19	92.65 4.01%	138,978.45 1,274.80	1.02% (4,380.74)	Aaa / AA+ AAA	4.62 4.28
Total US Treas	sury	4,905,000.00	2.28%	4,776,711.53 4,804,687.23	4.43%	4,598,712.03 10,493.05	33.62% (205,975.20)	Aaa / AA+ AAA	2.08 2.00
TOTAL PORTF	OLIO	14,307,950.48	3.05%	14,029,314.32 14,071,823.42	4.63%	13,656,335.81 51,461.05	100.00% (415,487.61)	Aa1 / AA+ AAA	1.87 1.62
TOTAL MARKI	OTAL MARKET VALUE PLUS ACCRUED					13,707,796.86			

Exhibit G Transaction Ledger

Account #10709



Transaction Type	Settlement Date	CUSIP	Quantity	Security Description	Price	Acq/Disp Yield	Amount	Interest Pur/Sold	Total Amount	Gain/Loss
ACQUISITIONS										
Purchase	12/01/2022	24422EWM7	40,000.00	John Deere Capital Corp Note 4.55% Due 10/11/2024	99.729	4.70%	39,891.60	252.78	40,144.38	0.00
Purchase	12/01/2022	313384CM9	250,000.00	FHLB Discount Note 4.365% Due 3/1/2023	98.909	4.47%	247,271.88	0.00	247,271.88	0.00
Purchase	12/01/2022	313384FE4	250,000.00	FHLB Discount Note 4.5% Due 5/5/2023	98.063	4.65%	245,156.25	0.00	245,156.25	0.00
Purchase	12/01/2022	313384GW3	250,000.00	FHLB Discount Note 4.67% Due 6/14/2023	97.470	4.85%	243,676.04	0.00	243,676.04	0.00
Purchase	12/01/2022	90USBAN\$0	675.00	US Bank General Cash	1.000		675.00	0.00	675.00	0.00
Purchase	12/01/2022	9128284L1	200,000.00	US Treasury Note 2.75% Due 4/30/2023	99.270	4.54%	198,539.06	470.99	199,010.05	0.00
Purchase	12/02/2022	9128286R6	280,000.00	US Treasury Note 2.25% Due 4/30/2024	96.793	4.62%	271,020.31	556.91	271,577.22	0.00
Purchase	12/05/2022	362585AC5	100,000.00	GM Financial Securitized ART 2022-2 A3 3.1% Due 2/16/2027	96.656	5.00%	96,656.25	163.61	96,819.86	0.00
Purchase	12/05/2022	92348KAA1	125,000.00	Verizon Master Trust 2021-1 A 0.5% Due 5/20/2027	93.477	4.24%	116,845.70	26.04	116,871.74	0.00
Purchase	12/06/2022	3130A2UW4	250,000.00	FHLB Note 2.875% Due 9/13/2024	97.205	4.53%	243,012.50	1,657.12	244,669.62	0.00
Purchase	12/06/2022	3130ATUQ8	250,000.00	FHLB Note 4.75% Due 3/8/2024	99.978	4.77%	249,944.25	1,055.56	250,999.81	0.00
Purchase	12/06/2022	3130ATVC8	250,000.00	FHLB Note 4.875% Due 6/14/2024	100.224	4.71%	250,560.25	981.77	251,542.02	0.00
Purchase	12/06/2022	3133EN3M0	250,000.00	FFCB Note 4.625% Due 12/5/2024	100.160	4.54%	250,400.00	32.12	250,432.12	0.00
Purchase	12/06/2022	3133ENL40	250,000.00	FFCB Note 3.5% Due 9/13/2024	98.269	4.53%	245,672.50	2,017.36	247,689.86	0.00
Purchase	12/08/2022	05522RDD7	150,000.00	Bank of America Credit Card Tr 2021-A1 A1 0.44% Due 9/15/2026	93.875	5.19%	140,812.50	42.17	140,854.67	0.00
Purchase	12/12/2022	9128285D8	275,000.00	US Treasury Note 2.875% Due 9/30/2023	98.605	4.67%	271,165.04	1,585.59	272,750.63	0.00

Exhibit G Transaction Ledger

Account #10709



Transaction Type	Settlement Date	CUSIP	Quantity	Security Description	Price	Acq/Disp Yield	Amount	Interest Pur/Sold	Total Amount	Gain/Loss
ACQUISITIONS										
Purchase	12/12/2022	912828WE6	275,000.00	US Treasury Note 2.75% Due 11/15/2023	98.211	4.75%	270,080.08	564.05	270,644.13	0.00
Purchase	12/13/2022	90USBAN\$0	1,629.25	US Bank General Cash	1.000		1,629.25	0.00	1,629.25	0.00
Purchase	12/15/2022	90USBAN\$0	131.25	US Bank General Cash	1.000		131.25	0.00	131.25	0.00
Purchase	12/15/2022	90USBAN\$0	55.00	US Bank General Cash	1.000		55.00	0.00	55.00	0.00
Purchase	12/15/2022	90USBAN\$0	109.08	US Bank General Cash	1.000		109.08	0.00	109.08	0.00
Purchase	12/15/2022	90USBAN\$0	18.33	US Bank General Cash	1.000		18.33	0.00	18.33	0.00
Purchase	12/15/2022	90USBAN\$0	73.25	US Bank General Cash	1.000		73.25	0.00	73.25	0.00
Purchase	12/15/2022	90USBAN\$0	184.17	US Bank General Cash	1.000		184.17	0.00	184.17	0.00
Purchase	12/16/2022	89238JAC9	100,000.00	Toyota Auto Receivables Trust 2021-D A3 0.71% Due 4/15/2026	94.176	5.48%	94,175.78	1.97	94,177.75	0.00
Purchase	12/16/2022	90USBAN\$0	25.50	US Bank General Cash	1.000		25.50	0.00	25.50	0.00
Purchase	12/16/2022	90USBAN\$0	322.91	US Bank General Cash	1.000		322.91	0.00	322.91	0.00
Purchase	12/19/2022	037833BY5	75,000.00	Apple Inc Callable Note Cont 11/23/2025 3.25% Due 2/23/2026	96.949	4.29%	72,711.75	785.42	73,497.17	0.00
Purchase	12/19/2022	713448CT3	170,000.00	Pepsico Inc. Callable Note Cont 1/30/2025 2.75% Due 4/30/2025	96.146	4.49%	163,448.20	636.32	164,084.52	0.00
Purchase	12/19/2022	90USBAN\$0	923.30	US Bank General Cash	1.000		923.30	0.00	923.30	0.00
Purchase	12/19/2022	90USBAN\$0	34.17	US Bank General Cash	1.000		34.17	0.00	34.17	0.00
Purchase	12/20/2022	90USBAN\$0	52.08	US Bank General Cash	1.000		52.08	0.00	52.08	0.00
Purchase	12/20/2022	90USBAN\$0	114.00	US Bank General Cash	1.000		114.00	0.00	114.00	0.00
Purchase	12/20/2022	90USBAN\$0	93.00	US Bank General Cash	1.000		93.00	0.00	93.00	0.00
Purchase	12/22/2022	313384AD1	900,000.00	FHLB Discount Note 3.93% Due 1/4/2023	99.858	3.99%	898,722.75	0.00	898,722.75	0.00

Exhibit G Transaction Ledger

Account #10709



Transaction Type	Settlement Date	CUSIP	Quantity	Security Description	Acq/Dis Price Yield		Interest Pur/Sold	Total Amount	Gain/Loss
ACQUISITIONS									
Purchase	12/27/2022	90USBAN\$0	91.67	US Bank General Cash	1.000	91.67	0.00	91.67	0.00
Purchase	12/27/2022	90USBAN\$0	153.75	US Bank General Cash	1.000	153.75	0.00	153.75	0.00
Purchase	12/27/2022	90USBAN\$0	343.05	US Bank General Cash	1.000	343.05	0.00	343.05	0.00
Purchase	12/27/2022	90USBAN\$0	270.33	US Bank General Cash	1.000	270.33	0.00	270.33	0.00
Purchase	12/28/2022	90USBAN\$0	1,436.88	US Bank General Cash	1.000	1,436.88	0.00	1,436.88	0.00
Purchase	12/31/2022	90USBAN\$0	4,200.00	US Bank General Cash	1.000	4,200.00	0.00	4,200.00	0.00
Subtotal			4,700,935.97			4,620,698.66	10,829.78	4,631,528.44	0.00
TOTAL ACQUIS	ITIONS		4,700,935.97			4,620,698.66	10,829.78	4,631,528.44	0.00
DISPOSITIONS									
Sale	12/01/2022	90USBAN\$0	975,258.60	US Bank General Cash	1.000	975,258.60	0.00	975,258.60	0.00
Sale	12/02/2022	90USBAN\$0	271,577.22	US Bank General Cash	1.000	271,577.22	0.00	271,577.22	0.00
Sale	12/05/2022	90USBAN\$0	213,691.60	US Bank General Cash	1.000	213,691.60	0.00	213,691.60	0.00
Sale	12/06/2022	90USBAN\$0	1,245,333.43	US Bank General Cash	1.000	1,245,333.43	0.00	1,245,333.43	0.00
Sale	12/08/2022	90USBAN\$0	140,854.67	US Bank General Cash	1.000	140,854.67	0.00	140,854.67	0.00
Sale	12/12/2022	90USBAN\$0	543,394.76	US Bank General Cash	1.000	543,394.76	0.00	543,394.76	0.00
Sale	12/16/2022	90USBAN\$0	94,177.75	US Bank General Cash	1.000	94,177.75	0.00	94,177.75	0.00
Sale	12/19/2022	90USBAN\$0	237,581.69	US Bank General Cash	1.000	237,581.69	0.00	237,581.69	0.00
Sale	12/22/2022	90USBAN\$0	898,722.75	US Bank General Cash	1.000	898,722.75	0.00	898,722.75	0.00
Subtotal			4,620,592.47			4,620,592.47	0.00	4,620,592.47	0.00
Paydown	12/15/2022	02589BAA8	0.00	American Express Credit Accoun 22-1 A 2.21% Due 3/15/2027	100.000	0.00	184.17	184.17	0.00
Paydown	12/15/2022	05522RDD7	0.00	Bank of America Credit Card Tr 2021-A1 A1 0.44% Due 9/15/2026	100.000	0.00	55.00	55.00	0.00

Exhibit G Transaction Ledger

Account #10709



Transaction Type	Settlement Date	CUSIP	Quantity	Security Description	Price	Acq/Disp Amount Yield	Interest Pur/Sold	Total Amount	Gain/Loss
DISPOSITIONS									
Paydown	12/15/2022	47800AAC4	0.00	John Deere Owner Trust 2022-B A3 3.74% Due 2/16/2027	100.000	0.00	109.08	109.08	0.00
Paydown	12/15/2022	58769KAD6	0.00	Mercedes-Benz Auto Lease Trust 2021- B A3 0.4% Due 11/15/2024	100.000	0.00	18.33	18.33	0.00
Paydown	12/15/2022	89238FAD5	0.00	Toyota Auto Receivables OT 2022-B A3 2.93% Due 9/15/2026	100.000	0.00	73.25	73.25	0.00
Paydown	12/16/2022	362554AC1	0.00	GM Financial Securitized Term 2021-4 A3 0.68% Due 9/16/2026	100.000	0.00	25.50	25.50	0.00
Paydown	12/16/2022	362585AC5	0.00	GM Financial Securitized ART 2022-2 A3 3.1% Due 2/16/2027	100.000	0.00	322.91	322.91	0.00
Paydown	12/19/2022	43815EAC8	0.00	Honda Auto Receivables 2021-3 A3 0.41% Due 11/18/2025	100.000	0.00	34.17	34.17	0.00
Paydown	12/20/2022	36266FAC3	0.00	GM Financial Auto Lease Trust 2022-2 A3 3.42% Due 6/20/2025	100.000	0.00	114.00	114.00	0.00
Paydown	12/20/2022	92348KAA1	0.00	Verizon Master Trust 2021-1 A 0.5% Due 5/20/2027	100.000	0.00	52.08	52.08	0.00
Paydown	12/20/2022	92348KAV5	0.00	Verizon Master Trust 2022-5 A1A 3.72% Due 7/20/2027	100.000	0.00	93.00	93.00	0.00
Paydown	12/27/2022	05601XAC3	0.00	BMW Vehicle Lease Trust 2022-1 A3 1.1% Due 3/25/2025	100.000	0.00	91.67	91.67	0.00
Paydown	12/27/2022	3137BWWD2	55.94	FHLMC K725 A2 3.002% Due 1/25/2024	100.000	55.94	97.81	153.75	0.00
Paydown	12/27/2022	3137FARE0	130.77	FHLMC K727 A2 2.946% Due 7/25/2024	100.000	130.77	212.28	343.05	0.00
Paydown	12/27/2022	3137FBBX3	0.00	FHLMC K068 A2 3.244% Due 8/25/2027	100.000	0.00	270.33	270.33	0.00
Subtotal			186.71			186.71	1,753.58	1,940.29	0.00
Security Withdrawal	12/07/2022	90USBAN\$0	886.35	US Bank General Cash	1.000	886.35	0.00	886.35	0.00

Exhibit G Transaction Ledger

As of December 31, 2022



Transaction Type	Settlement Date	CUSIP	Quantity	Security Description	Price	Acq/Disp Yield	Amount	Interest Pur/Sold	Total Amount	Gain/Loss
DISPOSITIONS										
Security Withdrawal	12/27/2022	90USBAN\$0	74.99	US Bank General Cash	1.000		74.99	0.00	74.99	0.00
Subtotal			961.34				961.34	0.00	961.34	0.00
TOTAL DISPOS	ITIONS		4,621,740.52				4,621,740.52	1,753.58	4,623,494.10	0.00
OTHER TRANS	ACTIONS									
Interest	12/01/2022	438516CB0	100,000.00	Honeywell Intl Callable Note Cont 5/1/2025 1.35% Due 6/1/2025	0.000		675.00	0.00	675.00	0.00
Interest	12/13/2022	06406RBF3	95,000.00	Bank of NY Mellon Corp Callable Note Cont 6/13/2024 3.43% Due 6/13/2025	0.000		1,629.25	0.00	1,629.25	0.00
Interest	12/15/2022	91282CBA8	210,000.00	US Treasury Note 0.125% Due 12/15/2023	0.000		131.25	0.00	131.25	0.00
Interest	12/19/2022	06051GJD2	140,000.00	Bank of America Corp Callable Note Cont 6/19/2025 1.319% Due 6/19/2026	0.000		923.30	0.00	923.30	0.00
Interest	12/28/2022	3130ASDS5	95,000.00	FHLB Note 2.75% Due 6/28/2024	0.000		1,436.88	0.00	1,436.88	0.00
Interest	12/31/2022	912828YY0	280,000.00	US Treasury Note 1.75% Due 12/31/2024	0.000		2,450.00	0.00	2,450.00	0.00
Interest	12/31/2022	91282CDQ1	280,000.00	US Treasury Note 1.25% Due 12/31/2026	0.000		1,750.00	0.00	1,750.00	0.00
Subtotal			1,200,000.00				8,995.68	0.00	8,995.68	0.00
TOTAL OTHER	TRANSACTIONS		1,200,000.00				8,995.68	0.00	8,995.68	0.00

Exhibit G Income Earned

Account #10709



CUSIP	Security Description	Trade Date Settle Date Units	Book Value: Begin Book Value: Acq Book Value: Disp Book Value: End	Prior Accrued Inc. Received Ending Accrued Total Interest	Accr. Of Discount Amort. Of Premium Net Accret/Amort Income Earned	Total Income
FIXED INCOME						
023135BW5	Amazon.com Inc Note 0.45% Due 05/12/2024	12/03/2021 12/07/2021 140,000.00	139,000.79 0.00 0.00 139,059.45	33.25 0.00 85.75 52.50	58.66 0.00 58.66 111.16	111.16
023135CE4	Amazon.com Inc Note 3% Due 04/13/2025	04/11/2022 04/13/2022 20,000.00	19,974.93 0.00 0.00 19,975.83	80.00 0.00 130.00 50.00	0.90 0.00 0.90 50.90	50.90
02589BAA8	American Express Credit Accoun 22-1 A 2.21% Due 03/15/2027	03/21/2022 03/23/2022 100,000.00	98,974.72 0.00 0.00 99,012.78	98.22 184.17 98.22 184.17	38.06 0.00 38.06 222.23	222.23
02665WCT6	American Honda Finance Note 3.55% Due 01/12/2024	11/28/2022 11/30/2022 80,000.00	78,859.60 0.00 0.00 78,946.46	1,096.56 0.00 1,333.22 236.66	86.86 0.00 86.86 323.52	323.52
02665WDL2	American Honda Finance Note 1.2% Due 07/08/2025	03/23/2022 03/25/2022 100,000.00	95,534.76 0.00 0.00 95,680.47	476.67 0.00 576.67 100.00	145.71 0.00 145.71 245.71	245.71
037833AK6	Apple Inc Note 2.4% Due 05/03/2023	03/21/2022 03/23/2022 100,000.00	100,235.91 0.00 0.00 100,188.11	186.67 0.00 386.67 200.00	0.00 47.80 (47.80) 152.20	152.20
037833BY5	Apple Inc Callable Note Cont 11/23/2025 3.25% Due 02/23/2026	12/15/2022 12/19/2022 75,000.00	0.00 72,711.75 0.00 72,737.35	0.00 (785.42) 866.67 81.25	25.60 0.00 25.60 106.85	106.85
05522RDD7	Bank of America Credit Card Tr 2021-A1 A1 0.44% Due 09/15/2026	12/06/2022 12/08/2022 150,000.00	0.00 140,812.50 0.00 141,258.86	0.00 12.83 29.33 42.16	446.36 0.00 446.36 488.52	488.52
05601XAC3	BMW Vehicle Lease Trust 2022-1 A3 1.1% Due 03/25/2025	03/29/2022 03/31/2022 100,000.00	98,386.21 0.00 0.00 98,490.43	18.33 91.67 18.33 91.67	104.22 0.00 104.22 195.89	195.89

Account #10709

Exhibit G Income Earned



CUSIP	Security Description	Trade Date Settle Date Units	Book Value: Begin Book Value: Acq Book Value: Disp Book Value: End	Prior Accrued Inc. Received Ending Accrued Total Interest	Accr. Of Discount Amort. Of Premium Net Accret/Amort Income Earned	Total Income
06051GJD2	Bank of America Corp	11/19/2021	139,044.42	830.97	22.86	176.74
	Callable Note Cont 6/19/2025	11/23/2021	0.00	923.30	0.00	
	1.319% Due 06/19/2026	140,000.00	0.00	61.55	22.86	
			139,067.28	153.88	176.74	
06367WHH9	Bank of Montreal	11/22/2022	171,378.91	1,860.83	260.45	741.70
	Note	11/25/2022	0.00	0.00	0.00	
	3.3% Due 02/05/2024	175,000.00	0.00	2,342.08	260.45	
			171,639.36	481.25	741.70	
06406RBF3	Bank of NY Mellon Corp	06/08/2022	95,000.00	1,520.63	0.00	271.55
	Callable Note Cont 6/13/2024	06/13/2022	0.00	1,629.25	0.00	
	3.43% Due 06/13/2025	95,000.00	0.00	162.93	0.00	
			95,000.00	271.55	271.55	
14913Q3B3	Caterpillar Finl Service	Various	180,775.12	247.25	80.94	288.56
	Note	Various	0.00	0.00	114.88	
	2.15% Due 11/08/2024	180,000.00	0.00	569.75	(33.94)	
			180,741.18	322.50	288.56	
24422EVU0	John Deere Capital Corp	12/03/2021	139,079.68	196.88	43.96	116.87
	Note	12/07/2021	0.00	0.00	0.00	
	0.625% Due 09/10/2024	140,000.00	0.00	269.79	43.96	
			139,123.64	72.91	116.87	
24422EWM7	John Deere Capital Corp	11/29/2022	0.00	0.00	4.94	156.60
	Note	12/01/2022	39,891.60	(252.78)	0.00	
	4.55% Due 10/11/2024	40,000.00	0.00	404.44	4.94	
			39,896.54	151.66	156.60	
3130A2UW4	FHLB	12/05/2022	0.00	0.00	280.80	779.93
	Note	12/06/2022	243,012.50	(1,657.12)	0.00	
	2.875% Due 09/13/2024	250,000.00	0.00	2,156.25	280.80	
			243,293.30	499.13	779.93	
3130APQ81	FHLB	08/01/2022	96,090.20	63.89	171.19	254.52
0100/11 401	Callable Note Mnthly 12/8/2021	08/02/2022	0.00	0.00	0.00	20.002
	1% Due 11/08/2024	100,000.00	0.00	147.22	171.19	
			96,261.39	83.33	254.52	
3130ASDS5	FHLB	06/09/2022	94,830.80	1,240.94	9.12	226.83
	Note	06/10/2022	0.00	1,436.88	0.00	220.05
	2.75% Due 06/28/2024	95,000.00	0.00	21.77	9.12	
			94,839.92	217.71	226.83	

Account #10709

Exhibit G Income Earned



CUSIP	Security Description	Trade Date Settle Date Units	Book Value: Begin Book Value: Acq Book Value: Disp Book Value: End	Prior Accrued Inc. Received Ending Accrued Total Interest	Accr. Of Discount Amort. Of Premium Net Accret/Amort Income Earned	Total Income
3130ATUQ8	FHLB	12/05/2022	0.00	0.00	3.16	827.81
	Note	12/06/2022	249,944.25	(1,055.56)	0.00	
	4.75% Due 03/08/2024	250,000.00	0.00	1,880.21	3.16	
			249,947.41	824.65	827.81	
3130ATVC8	FHLB	12/05/2022	0.00	0.00	0.00	820.16
	Note	12/06/2022	250,560.25	(981.77)	26.20	
	4.875% Due 06/14/2024	250,000.00	0.00	1,828.13	(26.20)	
			250,534.05	846.36	820.16	
3133EN3M0	FFCB	12/05/2022	0.00	0.00	0.00	788.70
	Note	12/06/2022	250,400.00	(32.12)	14.25	
	4.625% Due 12/05/2024	250,000.00	0.00	835.07	(14.25)	
			250,385.75	802.95	788.70	
3133ENEJ5	FFCB	Various	559,479.90	176.94	22.44	430.78
	Note	Various	0.00	0.00	0.00	
	0.875% Due 11/18/2024	560,000.00	0.00	585.28	22.44	
			559,502.34	408.34	430.78	
3133ENL40	FFCB	12/05/2022	0.00	0.00	173.90	781.54
	Note	12/06/2022	245,672.50	(2,017.36)	0.00	
	3.5% Due 09/13/2024	250,000.00	0.00	2,625.00	173.90	
			245,846.40	607.64	781.54	
3135G06G3	FNMA	11/19/2021	275,011.86	93.33	144.25	260.92
	Note	11/22/2021	0.00	0.00	0.00	
	0.5% Due 11/07/2025	280,000.00	0.00	210.00	144.25	
			275,156.11	116.67	260.92	
3137BWWD2	FHLMC	03/22/2022	39,289.39	97.81	0.00	82.49
	K725 A2	03/25/2022	0.00	97.81	15.18	
	3.002% Due 01/25/2024	39,042.75	55.94	97.67	(15.18)	
			39,218.27	97.67	82.49	
3137EAEY1	FHLMC	12/03/2021	278,775.30	43.75	119.02	148.19
	Note	12/06/2021	0.00	0.00	0.00	
	0.125% Due 10/16/2023	280,000.00	0.00	72.92	119.02	
			278,894.32	29.17	148.19	
3137FARE0	FHLMC	03/24/2022	87,024.25	212.28	0.00	181.33
	K727 A2	03/29/2022	0.00	212.28	30.63	
	2.946% Due 07/25/2024	86,337.37	130.77	211.96	(30.63)	
		·	86,862.85	211.96	181.33	

Account #10709

Exhibit G Income Earned



CUSIP	Security Description	Trade Date Settle Date Units	Book Value: Begin Book Value: Acq Book Value: Disp Book Value: End	Prior Accrued Inc. Received Ending Accrued Total Interest	Accr. Of Discount Amort. Of Premium Net Accret/Amort Income Earned	Total Income
3137FBBX3	FHLMC	08/29/2022	98,347.05	270.33	30.07	300.40
	K068 A2	08/31/2022	0.00	270.33	0.00	
	3.244% Due 08/25/2027	100,000.00	0.00	270.33	30.07	
			98,377.12	270.33	300.40	
362554AC1	GM Financial Securitized Term	03/22/2022	43,492.65	12.75	55.89	81.39
	2021-4 A3	03/24/2022	0.00	25.50	0.00	
	0.68% Due 09/16/2026	45,000.00	0.00	12.75	55.89	
			43,548.54	25.50	81.39	
362585AC5	GM Financial Securitized ART	Various	24,995.75	32.29	88.99	377.46
	2022-2 A3	Various	96,656.25	159.30	0.00	
	3.1% Due 02/16/2027	125,000.00	0.00	161.46	88.99	
			121,740.99	288.47	377.46	
36266FAC3	GM Financial Auto Lease Trust	05/03/2022	39,996.89	41.80	0.16	114.16
	2022-2 A3	05/11/2022	0.00	114.00	0.00	
	3.42% Due 06/20/2025	40,000.00	0.00	41.80	0.16	
			39,997.05	114.00	114.16	
437076CM2	Home Depot	03/24/2022	69,904.77	241.50	3.41	160.91
	Callable Note Cont 3/15/2025	03/28/2022	0.00	0.00	0.00	
	2.7% Due 04/15/2025	70,000.00	0.00	399.00	3.41	
			69,908.18	157.50	160.91	
43815EAC8	Honda Auto Receivables	Various	97,247.84	14.80	118.82	152.99
	2021-3 A3	Various	0.00	34.17	0.00	
	0.41% Due 11/18/2025	100,000.00	0.00	14.80	118.82	
			97,366.66	34.17	152.99	
438516CB0	Honeywell Intl	03/21/2022	97,024.53	675.00	101.03	213.53
	Callable Note Cont 5/1/2025	03/23/2022	0.00	675.00	0.00	
	1.35% Due 06/01/2025	100,000.00	0.00	112.50	101.03	
			97,125.56	112.50	213.53	
46647PAH9	JP Morgan Chase & Co	11/28/2022	38,922.91	322.00	40.67	148.00
	Callable Note 2X 3/1/2024	11/30/2022	0.00	0.00	0.00	
	3.22% Due 03/01/2025	40,000.00	0.00	429.33	40.67	
			38,963.58	107.33	148.00	
46647PBK1	JP Morgan Chase & Co	11/19/2021	136,894.57	304.64	0.00	167.07
	Callable Note Cont 4/22/2025	11/23/2021	0.00	0.00	67.27	
	2.083% Due 04/22/2026	135,000.00	0.00	538.98	(67.27)	
		-	136,827.30	234.34	167.07	

Account #10709

Exhibit G Income Earned



CUSIP	Security Description	Trade Date Settle Date Units	Book Value: Begin Book Value: Acq Book Value: Disp Book Value: End	Prior Accrued Inc. Received Ending Accrued Total Interest	Accr. Of Discount Amort. Of Premium Net Accret/Amort Income Earned	Total Income
47800AAC4	John Deere Owner Trust 2022-B A3	07/12/2022 07/20/2022	34,997.00 0.00	58.18 109.08	0.08 0.00	109.16
	3.74% Due 02/16/2027	35,000.00	0.00 34,997.08	58.18 109.08	0.08 109.16	
58769KAD6	Mercedes-Benz Auto Lease Trust 2021-B A3 0.4% Due 11/15/2024	03/22/2022 03/24/2022 55,000.00	54,141.76 0.00 0.00	9.78 18.33 9.78	64.89 0.00 64.89	83.22
			54,206.65	18.33	83.22	
61747YEQ4	Morgan Stanley Callable Note S/A 4/17/2024 3.62% Due 04/17/2025	11/28/2022 11/30/2022 80,000.00	78,019.88 0.00 0.00 78,090.60	353.96 0.00 595.29 241.33	70.72 0.00 70.72 312.05	312.05
61747YET8	Morgan Stanley Callable Note Cont 7/17/2025 4.679% Due 07/17/2026	07/25/2022 07/27/2022 100,000.00	100,948.40 0.00 0.00 100,917.75	1,702.64 0.00 2,092.55 389.91	0.00 30.65 (30.65) 359.26	359.26
665859AW4	Northern Trust Company Callable Note Cont 4/10/2027 4% Due 05/10/2027	05/05/2022 05/10/2022 35,000.00	34,949.67 0.00 0.00 34,950.63	81.67 0.00 198.33 116.66	0.96 0.00 0.96 117.62	117.62
69371RR73	Paccar Financial Corp Note 2.85% Due 04/07/2025	Various Various 175,000.00	170,955.30 0.00 0.00 171,101.45	748.13 0.00 1,163.75 415.62	146.15 0.00 146.15 561.77	561.77
713448CT3	Pepsico Inc. Callable Note Cont 1/30/2025 2.75% Due 04/30/2025	12/15/2022 12/19/2022 170,000.00	0.00 163,448.20 0.00 163,546.89	0.00 (636.32) 792.15 155.83	98.69 0.00 98.69 254.52	254.52
74340XBK6	Prologis LP Callable Note Cont 7/1/2026 3.25% Due 10/01/2026	03/24/2022 03/28/2022 85,000.00	85,756.68 0.00 0.00 85,738.75	460.42 0.00 690.63 230.21	0.00 17.93 (17.93) 212.28	212.28
756109AS3	Realty Income Corp Callable Note Cont 10/15/2026 3% Due 01/15/2027	09/20/2022 09/22/2022 110,000.00	102,966.81 0.00 0.00 103,111.58	1,246.67 0.00 1,521.67 275.00	144.77 0.00 144.77 419.77	419.77

Account #10709

Exhibit G Income Earned



CUSIP	Security Description	Trade Date Settle Date Units	Book Value: Begin Book Value: Acq Book Value: Disp Book Value: End	Prior Accrued Inc. Received Ending Accrued Total Interest	Accr. Of Discount Amort. Of Premium Net Accret/Amort Income Earned	Total Income
78016EZH3	Royal Bank of Canada	11/21/2022	166,849.20	2,305.91	161.98	724.40
	Note	11/23/2022	0.00	0.00	0.00	
	3.97% Due 07/26/2024	170,000.00	0.00	2,868.33	161.98	
			167,011.18	562.42	724.40	
79466LAG9	Salesforce.com Inc	12/03/2021	139,084.05	330.56	47.96	120.87
	Callable Note Cont 7/15/2022	12/07/2021	0.00	0.00	0.00	
	0.625% Due 07/15/2024	140,000.00	0.00	403.47	47.96	
			139,132.01	72.91	120.87	
808513BN4	Charles Schwab Corp	12/02/2021	149,574.13	228.13	27.91	121.66
	Callable Note Cont 2/18/2024	12/06/2021	0.00	0.00	0.00	
	0.75% Due 03/18/2024	150,000.00	0.00	321.88	27.91	
			149,602.04	93.75	121.66	
89114QCB2	Toronto Dominion Bank	11/22/2022	171,050.35	1,263.89	262.75	736.71
	Note	11/25/2022	0.00	0.00	0.00	
	3.25% Due 03/11/2024	175,000.00	0.00	1,737.85	262.75	
			171,313.10	473.96	736.71	
89236TJZ9	Toyota Motor Credit Corp	03/17/2022	64,994.96	379.98	0.10	165.31
	Note	03/22/2022	0.00	0.00	0.00	
	3.05% Due 03/22/2027	65,000.00	0.00	545.19	0.10	
			64,995.06	165.21	165.31	
89238FAD5	Toyota Auto Receivables OT	04/07/2022	29,999.44	39.07	0.01	73.26
	2022-B A3	04/13/2022	0.00	73.25	0.00	
	2.93% Due 09/15/2026	30,000.00	0.00	39.07	0.01	
			29,999.45	73.25	73.26	
89238JAC9	Toyota Auto Receivables Trust	12/14/2022	0.00	0.00	117.66	147.25
	2021-D A3	12/16/2022	94,175.78	(1.97)	0.00	
	0.71% Due 04/15/2026	100,000.00	0.00	31.56	117.66	
			94,293.44	29.59	147.25	
89788MAA0	Truist Financial Corp	03/21/2022	95,445.27	386.67	144.37	244.37
	Callable Note Cont 07/03/2025	03/23/2022	0.00	0.00	0.00	
	1.2% Due 08/05/2025	100,000.00	0.00	486.67	144.37	
			95,589.64	100.00	244.37	
9128282R0	US Treasury	08/29/2022	143,237.15	990.49	122.04	406.35
	Note	08/31/2022	0.00	0.00	0.00	100133
	2.25% Due 08/15/2027	150,000.00	0.00	1,274.80	122.04	
			143,359.19	284.31	406.35	

Account #10709

Exhibit G Income Earned



CUSIP	Security Description	Trade Date Settle Date Units	Book Value: Begin Book Value: Acq Book Value: Disp Book Value: End	Prior Accrued Inc. Received Ending Accrued Total Interest	Accr. Of Discount Amort. Of Premium Net Accret/Amort Income Earned	Total Income
9128283D0	US Treasury	03/18/2022	280,681.45	539.50	0.00	509.33
	Note	03/21/2022	0.00	0.00	30.18	
	2.25% Due 10/31/2024	280,000.00	0.00	1,079.01	(30.18)	
			280,651.27	539.51	509.33	
9128284L1	US Treasury	11/30/2022	0.00	0.00	301.93	772.93
	Note	12/01/2022	198,539.06	(470.99)	0.00	
	2.75% Due 04/30/2023	200,000.00	0.00	941.99	301.93	
			198,840.99	471.00	772.93	
9128285D8	US Treasury	12/09/2022	0.00	0.00	262.67	697.08
	Note	12/12/2022	271,165.04	(1,585.59)	0.00	
	2.875% Due 09/30/2023	275,000.00	0.00	2,020.00	262.67	
			271,427.71	434.41	697.08	
9128286R6	US Treasury	12/01/2022	0.00	0.00	523.09	1,045.19
	Note	12/02/2022	271,020.31	(556.91)	0.00	
	2.25% Due 04/30/2024	280,000.00	0.00	1,079.01	523.09	
			271,543.40	522.10	1,045.19	
912828U24	US Treasury	03/18/2022	278,215.00	247.51	38.29	517.85
	Note	03/21/2022	0.00	0.00	0.00	
	2% Due 11/15/2026	280,000.00	0.00	727.07	38.29	
			278,253.29	479.56	517.85	
912828WE6	US Treasury	12/09/2022	0.00	0.00	291.12	708.94
	Note	12/12/2022	270,080.08	(564.05)	0.00	
	2.75% Due 11/15/2023	275,000.00	0.00	981.87	291.12	
			270,371.20	417.82	708.94	
912828YY0	US Treasury	03/18/2022	277,763.48	2,050.54	91.11	504.11
	Note	03/21/2022	0.00	2,450.00	0.00	
	1.75% Due 12/31/2024	280,000.00	0.00	13.54	91.11	
			277,854.59	413.00	504.11	
912828ZE3	US Treasury	03/30/2022	193,927.07	223.56	315.16	426.94
	Note	03/31/2022	0.00	0.00	0.00	
	0.625% Due 03/31/2027	210,000.00	0.00	335.34	315.16	
			194,242.23	111.78	426.94	
912828ZT0	US Treasury	03/18/2022	267,101.73	1.92	438.43	498.05
	Note	03/21/2022	0.00	0.00	0.00	
	0.25% Due 05/31/2025	280,000.00	0.00	61.54	438.43	
			267,540.16	59.62	498.05	

Account #10709

Exhibit G Income Earned



CUSIP	Security Description	Trade Date Settle Date Units	Book Value: Begin Book Value: Acq Book Value: Disp Book Value: End	Prior Accrued Inc. Received Ending Accrued Total Interest	Accr. Of Discount Amort. Of Premium Net Accret/Amort Income Earned	Total Income
91282CAB7	US Treasury	11/19/2021	274,224.62	233.97	184.01	242.97
	Note	11/22/2021	0.00	0.00	0.00	
	0.25% Due 07/31/2025	280,000.00	0.00	292.93	184.01	
			274,408.63	58.96	242.97	
91282CAT8	US Treasury	11/19/2021	273,273.21	59.94	195.80	255.75
	Note	11/22/2021	0.00	0.00	0.00	
	0.25% Due 10/31/2025	280,000.00	0.00	119.89	195.80	
			273,469.01	59.95	255.75	
91282CBA8	US Treasury	12/02/2021	208,914.79	121.21	88.76	111.06
	Note	12/03/2021	0.00	131.25	0.00	
	0.125% Due 12/15/2023	210,000.00	0.00	12.26	88.76	
			209,003.55	22.30	111.06	
91282CBM2	US Treasury	12/02/2021	223,534.45	82.54	103.02	126.71
	Note	12/03/2021	0.00	0.00	0.00	
	0.125% Due 02/15/2024	225,000.00	0.00	106.23	103.02	
			223,637.47	23.69	126.71	
91282CBR1	US Treasury	11/19/2021	278,507.76	148.90	98.42	158.36
	Note	11/22/2021	0.00	0.00	0.00	
	0.25% Due 03/15/2024	280,000.00	0.00	208.84	98.42	
			278,606.18	59.94	158.36	
91282CCT6	US Treasury	12/17/2021	277,827.09	308.15	108.13	196.58
	Note	12/20/2021	0.00	0.00	0.00	
	0.375% Due 08/15/2024	280,000.00	0.00	396.60	108.13	
			277,935.22	88.45	196.58	
91282CCU3	US Treasury	03/18/2022	276,663.44	88.95	378.88	408.85
	Note	03/21/2022	0.00	0.00	0.00	
	0.125% Due 08/31/2023	280,000.00	0.00	118.92	378.88	
			277,042.32	29.97	408.85	
91282CCW9	US Treasury	03/18/2022	265,819.50	533.70	321.10	500.94
	Note	03/21/2022	0.00	0.00	0.00	
	0.75% Due 08/31/2026	280,000.00	0.00	713.54	321.10	
			266,140.60	179.84	500.94	
91282CDQ1	US Treasury	03/18/2022	270,155.54	1,464.67	204.68	499.68
511020DQ1	Note	03/21/2022	0.00	1,750.00	0.00	155.00
	1.25% Due 12/31/2026	280,000.00	0.00	9.67	204.68	
			270,360.22	295.00	499.68	

Exhibit G Income Earned

Account #10709



CUSIP	Security Description	Trade Date Settle Date Units	Book Value: Begin Book Value: Acq Book Value: Disp Book Value: End	Prior Accrued Inc. Received Ending Accrued Total Interest	Accr. Of Discount Amort. Of Premium Net Accret/Amort Income Earned	Total Income
91324PEC2	United Health Group Inc	11/19/2021	138,553.32	71.56	35.57	169.73
	Callable Note Cont 4/15/2026	11/23/2021	0.00	0.00	0.00	
	1.15% Due 05/15/2026	140,000.00	0.00	205.72	35.57	
			138,588.89	134.16	169.73	
92348KAA1	Verizon Master Trust	12/01/2022	0.00	0.00	272.48	317.62
	2021-1 A	12/05/2022	116,845.70	26.04	0.00	
	0.5% Due 05/20/2027	125,000.00	0.00	19.10	272.48	
			117,118.18	45.14	317.62	
92348KAV5	Verizon Master Trust	08/02/2022	29,998.83	34.10	0.04	93.04
	2022-5 A1A	08/11/2022	0.00	93.00	0.00	
	3.72% Due 07/20/2027	30,000.00	0.00	34.10	0.04	
			29,998.87	93.00	93.04	
			8,871,705.04 2,974,935.77 186.71	27,287.18 (80.52) 44,296.15	8,346.17 394.97 7,951.20	
Total Fixed Incor	ne	12,055,380.12	11,854,405.30	16,928.45	24,879.65	24,879.65
CASH & EQUIVA	LENT					
313384AD1	FHLB	12/21/2022	0.00	0.00	0.00	982.50
	Discount Note	12/22/2022	898,722.75	0.00	0.00	
	3.93% Due 01/04/2023	900,000.00	0.00	982.50	0.00	
			898,722.75	982.50	982.50	
313384CM9	FHLB	11/30/2022	0.00	0.00	0.00	939.69
	Discount Note	12/01/2022	247,271.88	0.00	0.00	
	4.365% Due 03/01/2023	250,000.00	0.00	939.69	0.00	
			247,271.88	939.69	939.69	
313384FE4	FHLB	11/30/2022	0.00	0.00	0.00	968.75
	Discount Note	12/01/2022	245,156.25	0.00	0.00	
	4.5% Due 05/05/2023	250,000.00	0.00	968.75	0.00	
			245,156.25	968.75	968.75	
		11/30/2022	0.00	0.00	0.00	1,005.35
313384GW3	FHLB	11/30/2022				
313384GW3	FHLB Discount Note	12/01/2022	243,676.04	0.00	0.00	
313384GW3				0.00 1,005.35	0.00 0.00	

Account #10709

Exhibit G Income Earned

As of December 31, 2022



Total Income

1,224.84

1,246.55

0.00

6,367.68

31,247.33

Book Value: Begin Accr. Of Discount **Prior Accrued** Trade Date Book Value: Acq Inc. Received Amort. Of Premium CUSIP Settle Date Security Description **Book Value: Disp Ending Accrued** Net Accret/Amort Units **Book Value: End Total Interest Income Earned** MUFG Bank Ltd/NY 11/18/2022 270,596.36 395.11 0.00 62479MUH4 Discount CP 11/21/2022 0.00 0.00 0.00 5.08% Due 07/17/2023 280,000.00 0.00 1,619.95 0.00 270,596.36 1,224.84 1,224.84 89233HVB7 Toyota Motor Credit 11/18/2022 269,424.48 402.11 0.00 Discount CP 0.00 11/21/2022 0.00 0.00 5.17% Due 08/11/2023 280,000.00 0.00 0.00 1,648.66 1,246.55 1,246.55 269,424.48 US Bank 90USBAN\$0 Various 4,653,188.20 0.00 0.00 General Cash 0.00 0.00 Various 10,935.97 42,570.36 4,621,553.81 0.00 0.00 42,570.36 0.00 0.00 5,193,209.04 797.22 0.00 1,645,762.89 0.00 0.00 4,621,553.81 7,164.90 0.00 6,367.68 **Total Cash & Equivalent** 2,252,570.36 2,217,418.12 6,367.68 28,084.40 14,064,914.08 8,346.17 4,620,698.66 (80.52) 394.97 4,621,740.52 51,461.05 7,951.20 TOTAL PORTFOLIO 14,307,950.48 14,071,823.42 23,296.13 31,247.33

Chandler Asset Management - CONFIDENTIAL

Exhibit G Cash Flow Report

As of December 31, 2022



Payment Date	Transaction Type	CUSIP	Quantity	Security Description	Principal Amount	Income	Total Amount
01/04/2023	Maturity	313384AD1	900,000.00	FHLB Discount Note 3.93% Due 1/4/2023	898,722.75	1,277.25	900,000.00
01/08/2023	Interest	02665WDL2	100,000.00	American Honda Finance Note 1.2% Due 7/8/2025	0.00	600.00	600.00
01/12/2023	Interest	02665WCT6	80,000.00	American Honda Finance Note 3.55% Due 1/12/2024	0.00	1,420.00	1,420.00
01/15/2023	Interest	79466LAG9	140,000.00	Salesforce.com Inc Callable Note Cont 7/15/2022 0.625% Due 7/15/2024	0.00	437.50	437.50
01/15/2023	Interest	756109AS3	110,000.00	Realty Income Corp Callable Note Cont 10/15/2026 3% Due 1/15/2027	0.00	1,650.00	1,650.00
01/15/2023	Paydown	89238JAC9	100,000.00	Toyota Auto Receivables Trust 2021-D A3 0.71% Due 4/15/2026	0.00	59.17	59.17
01/15/2023	Paydown	89238FAD5	30,000.00	Toyota Auto Receivables OT 2022-B A3 2.93% Due 9/15/2026	0.00	73.25	73.25
01/15/2023	Paydown	02589BAA8	100,000.00	American Express Credit Accoun 22-1 A 2.21% Due 3/15/2027	0.00	184.17	184.17
01/15/2023	Paydown	58769KAD6	55,000.00	Mercedes-Benz Auto Lease Trust 2021-B A3 0.4% Due 11/15/2024	4,228.45	18.33	4,246.78
01/15/2023	Paydown	05522RDD7	150,000.00	Bank of America Credit Card Tr 2021-A1 A1 0.44% Due 9/15/2026	0.00	55.00	55.00
01/15/2023	Paydown	47800AAC4	35,000.00	John Deere Owner Trust 2022-B A3 3.74% Due 2/16/2027	0.00	109.08	109.08
01/16/2023	Paydown	362554AC1	45,000.00	GM Financial Securitized Term 2021-4 A3 0.68% Due 9/16/2026	0.00	25.50	25.50
01/16/2023	Paydown	362585AC5	125,000.00	GM Financial Securitized ART 2022-2 A3 3.1% Due 2/16/2027	0.00	322.91	322.91
01/17/2023	Interest	61747YET8	100,000.00	Morgan Stanley Callable Note Cont 7/17/2025 4.679% Due 7/17/2026	0.00	2,300.51	2,300.51
01/18/2023	Paydown	43815EAC8	100,000.00	Honda Auto Receivables 2021-3 A3 0.41% Due 11/18/2025	0.00	34.17	34.17
01/20/2023	Paydown	92348KAA1	125,000.00	Verizon Master Trust 2021-1 A 0.5% Due 5/20/2027	0.00	52.08	52.08
01/20/2023	Paydown	92348KAV5	30,000.00	Verizon Master Trust 2022-5 A1A 3.72% Due 7/20/2027	0.00	93.00	93.00

Exhibit G Cash Flow Report

As of December 31, 2022



Payment Date	Transaction Type	CUSIP	Quantity	Security Description	Principal Amount	Income	Total Amount
01/20/2023	Paydown	36266FAC3	40,000.00	GM Financial Auto Lease Trust 2022-2 A3 3.42% Due 6/20/2025	0.00	114.00	114.00
01/21/2023	Paydown	3137FARE0	0.00	FHLMC K727 A2 2.946% Due 7/25/2024	130.77	212.28	343.05
01/21/2023	Paydown	3137BWWD2	0.00	FHLMC K725 A2 3.002% Due 1/25/2024	55.94	97.81	153.75
01/21/2023	Paydown	3137FBBX3	0.00	FHLMC K068 A2 3.244% Due 8/25/2027	0.00	270.33	270.33
01/25/2023	Paydown	05601XAC3	100,000.00	BMW Vehicle Lease Trust 2022-1 A3 1.1% Due 3/25/2025	0.00	91.67	91.67
01/25/2023	Paydown	3137BWWD2	39,042.75	FHLMC K725 A2 3.002% Due 1/25/2024	0.00	97.67	97.67
01/25/2023	Paydown	3137FARE0	86,337.37	FHLMC K727 A2 2.946% Due 7/25/2024	0.00	211.96	211.96
01/25/2023	Paydown	3137FBBX3	100,000.00	FHLMC K068 A2 3.244% Due 8/25/2027	0.00	270.33	270.33
01/26/2023	Interest	78016EZH3	170,000.00	Royal Bank of Canada Note 3.97% Due 7/26/2024	0.00	3,337.01	3,337.01
01/31/2023	Interest	91282CAB7	280,000.00	US Treasury Note 0.25% Due 7/31/2025	0.00	350.00	350.00
JAN 2023					903,137.91	13,764.98	916,902.89
02/05/2023	Interest	89788MAA0	100,000.00	Truist Financial Corp Callable Note Cont 07/03/2025 1.2% Due 8/5/2025	0.00	600.00	600.00
02/05/2023	Interest	06367WHH9	175,000.00	Bank of Montreal Note 3.3% Due 2/5/2024	0.00	2,887.50	2,887.50
02/15/2023	Interest	9128282R0	150,000.00	US Treasury Note 2.25% Due 8/15/2027	0.00	1,687.50	1,687.50
02/15/2023	Interest	91282CBM2	225,000.00	US Treasury Note 0.125% Due 2/15/2024	0.00	140.63	140.63
02/15/2023	Interest	91282CCT6	280,000.00	US Treasury Note 0.375% Due 8/15/2024	0.00	525.00	525.00
02/15/2023	Paydown	02589BAA8	100,000.00	American Express Credit Accoun 22-1 A 2.21% Due 3/15/2027	0.00	184.17	184.17

Exhibit G Cash Flow Report

As of December 31, 2022



Payment Date	Transaction Type	CUSIP	Quantity	Security Description	Principal Amount	Income	Total Amount
02/15/2023	Paydown	05522RDD7	150,000.00	Bank of America Credit Card Tr 2021-A1 A1 0.44% Due 9/15/2026	0.00	55.00	55.00
02/15/2023	Paydown	47800AAC4	35,000.00	John Deere Owner Trust 2022-B A3 3.74% Due 2/16/2027	0.00	109.08	109.08
02/15/2023	Paydown	58769KAD6	55,000.00	Mercedes-Benz Auto Lease Trust 2021-B A3 0.4% Due 11/15/2024	4,228.83	16.92	4,245.75
02/15/2023	Paydown	89238JAC9	100,000.00	Toyota Auto Receivables Trust 2021-D A3 0.71% Due 4/15/2026	0.00	59.17	59.17
02/15/2023	Paydown	89238FAD5	30,000.00	Toyota Auto Receivables OT 2022-B A3 2.93% Due 9/15/2026	0.00	73.25	73.25
02/16/2023	Paydown	362585AC5	125,000.00	GM Financial Securitized ART 2022-2 A3 3.1% Due 2/16/2027	0.00	322.91	322.91
02/16/2023	Paydown	362554AC1	45,000.00	GM Financial Securitized Term 2021-4 A3 0.68% Due 9/16/2026	0.00	25.50	25.50
02/18/2023	Paydown	43815EAC8	100,000.00	Honda Auto Receivables 2021-3 A3 0.41% Due 11/18/2025	0.00	34.17	34.17
02/20/2023	Paydown	36266FAC3	40,000.00	GM Financial Auto Lease Trust 2022-2 A3 3.42% Due 6/20/2025	0.00	114.00	114.00
02/20/2023	Paydown	92348KAA1	125,000.00	Verizon Master Trust 2021-1 A 0.5% Due 5/20/2027	0.00	52.08	52.08
02/20/2023	Paydown	92348KAV5	30,000.00	Verizon Master Trust 2022-5 A1A 3.72% Due 7/20/2027	0.00	93.00	93.00
02/23/2023	Interest	037833BY5	75,000.00	Apple Inc Callable Note Cont 11/23/2025 3.25% Due 2/23/2026	0.00	1,218.75	1,218.75
02/25/2023	Paydown	05601XAC3	100,000.00	BMW Vehicle Lease Trust 2022-1 A3 1.1% Due 3/25/2025	0.00	91.67	91.67
02/25/2023	Paydown	3137BWWD2	39,042.75	FHLMC K725 A2 3.002% Due 1/25/2024	0.00	97.67	97.67
02/25/2023	Paydown	3137FARE0	86,337.37	FHLMC K727 A2 2.946% Due 7/25/2024	4,662.95	211.96	4,874.91
02/25/2023	Paydown	3137FBBX3	100,000.00	FHLMC K068 A2 3.244% Due 8/25/2027	0.00	270.33	270.33
02/28/2023	Interest	91282CCW9	280,000.00	US Treasury Note 0.75% Due 8/31/2026	0.00	1,050.00	1,050.00

Exhibit G Cash Flow Report

As of December 31, 2022



Payment Date	Transaction Type	CUSIP	Quantity	Security Description	Principal Amount	Income	Total Amount
02/28/2023	Interest	91282CCU3	280,000.00	US Treasury Note 0.125% Due 8/31/2023	0.00	175.00	175.00
FEB 2023					8,891.78	10,095.26	18,987.04
03/01/2023	Interest	46647PAH9	40,000.00	JP Morgan Chase & Co Callable Note 2X 3/1/2024 3.22% Due 3/1/2025	0.00	644.00	644.00
03/01/2023	Maturity	313384CM9	250,000.00	FHLB Discount Note 4.365% Due 3/1/2023	247,271.88	2,728.12	250,000.00
03/08/2023	Interest	3130ATUQ8	250,000.00	FHLB Note 4.75% Due 3/8/2024	0.00	4,090.28	4,090.28
03/10/2023	Interest	24422EVU0	140,000.00	John Deere Capital Corp Note 0.625% Due 9/10/2024	0.00	437.50	437.50
03/11/2023	Interest	89114QCB2	175,000.00	Toronto Dominion Bank Note 3.25% Due 3/11/2024	0.00	2,843.75	2,843.75
03/13/2023	Interest	3130A2UW4	250,000.00	FHLB Note 2.875% Due 9/13/2024	0.00	3,593.75	3,593.75
03/13/2023	Interest	3133ENL40	250,000.00	FFCB Note 3.5% Due 9/13/2024	0.00	4,375.00	4,375.00
03/15/2023	Interest	91282CBR1	280,000.00	US Treasury Note 0.25% Due 3/15/2024	0.00	350.00	350.00
03/15/2023	Paydown	02589BAA8	100,000.00	American Express Credit Accoun 22-1 A 2.21% Due 3/15/2027	0.00	184.17	184.17
03/15/2023	Paydown	58769KAD6	55,000.00	Mercedes-Benz Auto Lease Trust 2021-B A3 0.4% Due 11/15/2024	4,229.22	15.51	4,244.73
03/15/2023	Paydown	05522RDD7	150,000.00	Bank of America Credit Card Tr 2021-A1 A1 0.44% Due 9/15/2026	0.00	55.00	55.00
03/15/2023	Paydown	47800AAC4	35,000.00	John Deere Owner Trust 2022-B A3 3.74% Due 2/16/2027	0.00	109.08	109.08
03/15/2023	Paydown	89238JAC9	100,000.00	Toyota Auto Receivables Trust 2021-D A3 0.71% Due 4/15/2026	0.00	59.17	59.17
03/15/2023	Paydown	89238FAD5	30,000.00	Toyota Auto Receivables OT 2022-B A3 2.93% Due 9/15/2026	0.00	73.25	73.25
03/16/2023	Paydown	362585AC5	125,000.00	GM Financial Securitized ART 2022-2 A3 3.1% Due 2/16/2027	0.00	322.91	322.91

Exhibit G Cash Flow Report

As of December 31, 2022



Payment Date	Transaction Type	CUSIP	Quantity	Security Description	Principal Amount	Income	Total Amount
03/16/2023	Paydown	362554AC1	45,000.00	GM Financial Securitized Term 2021-4 A3 0.68% Due 9/16/2026	0.00	25.50	25.50
03/18/2023	Interest	808513BN4	150,000.00	Charles Schwab Corp Callable Note Cont 2/18/2024 0.75% Due 3/18/2024	0.00	562.50	562.50
03/18/2023	Paydown	43815EAC8	100,000.00	Honda Auto Receivables 2021-3 A3 0.41% Due 11/18/2025	4,752.38	34.17	4,786.55
03/20/2023	Paydown	92348KAA1	125,000.00	Verizon Master Trust 2021-1 A 0.5% Due 5/20/2027	0.00	52.08	52.08
03/20/2023	Paydown	36266FAC3	40,000.00	GM Financial Auto Lease Trust 2022-2 A3 3.42% Due 6/20/2025	0.00	114.00	114.00
03/20/2023	Paydown	92348KAV5	30,000.00	Verizon Master Trust 2022-5 A1A 3.72% Due 7/20/2027	0.00	93.00	93.00
03/22/2023	Interest	89236TJZ9	65,000.00	Toyota Motor Credit Corp Note 3.05% Due 3/22/2027	0.00	991.25	991.25
03/25/2023	Paydown	05601XAC3	100,000.00	BMW Vehicle Lease Trust 2022-1 A3 1.1% Due 3/25/2025	0.00	91.67	91.67
03/25/2023	Paydown	3137BWWD2	39,042.75	FHLMC K725 A2 3.002% Due 1/25/2024	0.00	97.67	97.67
03/25/2023	Paydown	3137FBBX3	100,000.00	FHLMC K068 A2 3.244% Due 8/25/2027	0.00	270.33	270.33
03/25/2023	Paydown	3137FARE0	86,337.37	FHLMC K727 A2 2.946% Due 7/25/2024	4,678.39	200.51	4,878.90
03/31/2023	Interest	9128285D8	275,000.00	US Treasury Note 2.875% Due 9/30/2023	0.00	3,953.13	3,953.13
03/31/2023	Interest	912828ZE3	210,000.00	US Treasury Note 0.625% Due 3/31/2027	0.00	656.25	656.25
MAR 2023					260,931.87	27,023.55	287,955.42
04/01/2023	Interest	74340XBK6	85,000.00	Prologis LP Callable Note Cont 7/1/2026 3.25% Due 10/1/2026	0.00	1,381.25	1,381.25
04/07/2023	Interest	69371RR73	175,000.00	Paccar Financial Corp Note 2.85% Due 4/7/2025	0.00	2,493.75	2,493.75
04/11/2023	Interest	24422EWM7	40,000.00	John Deere Capital Corp Note 4.55% Due 10/11/2024	0.00	910.00	910.00

Exhibit G Cash Flow Report

As of December 31, 2022



Payment Date	Transaction Type	CUSIP	Quantity	Security Description	Principal Amount	Income	Total Amount
04/13/2023	Interest	023135CE4	20,000.00	Amazon.com Inc Note 3% Due 4/13/2025	0.00	300.00	300.00
04/15/2023	Interest	437076CM2	70,000.00	Home Depot Callable Note Cont 3/15/2025 2.7% Due 4/15/2025	0.00	945.00	945.00
04/15/2023	Paydown	47800AAC4	35,000.00	John Deere Owner Trust 2022-B A3 3.74% Due 2/16/2027	0.00	109.08	109.08
04/15/2023	Paydown	89238JAC9	100,000.00	Toyota Auto Receivables Trust 2021-D A3 0.71% Due 4/15/2026	0.00	59.17	59.17
04/15/2023	Paydown	05522RDD7	150,000.00	Bank of America Credit Card Tr 2021-A1 A1 0.44% Due 9/15/2026	0.00	55.00	55.00
04/15/2023	Paydown	02589BAA8	100,000.00	American Express Credit Accoun 22-1 A 2.21% Due 3/15/2027	0.00	184.17	184.17
04/15/2023	Paydown	58769KAD6	55,000.00	Mercedes-Benz Auto Lease Trust 2021-B A3 0.4% Due 11/15/2024	4,229.61	14.10	4,243.71
04/15/2023	Paydown	89238FAD5	30,000.00	Toyota Auto Receivables OT 2022-B A3 2.93% Due 9/15/2026	0.00	73.25	73.25
04/16/2023	Interest	3137EAEY1	280,000.00	FHLMC Note 0.125% Due 10/16/2023	0.00	175.00	175.00
04/16/2023	Paydown	362554AC1	45,000.00	GM Financial Securitized Term 2021-4 A3 0.68% Due 9/16/2026	0.00	25.50	25.50
04/16/2023	Paydown	362585AC5	125,000.00	GM Financial Securitized ART 2022-2 A3 3.1% Due 2/16/2027	0.00	322.91	322.91
04/17/2023	Interest	61747YEQ4	80,000.00	Morgan Stanley Callable Note S/A 4/17/2024 3.62% Due 4/17/2025	0.00	1,448.00	1,448.00
04/18/2023	Paydown	43815EAC8	100,000.00	Honda Auto Receivables 2021-3 A3 0.41% Due 11/18/2025	4,753.34	32.54	4,785.88
04/20/2023	Paydown	92348KAA1	125,000.00	Verizon Master Trust 2021-1 A 0.5% Due 5/20/2027	0.00	52.08	52.08
04/20/2023	Paydown	36266FAC3	40,000.00	GM Financial Auto Lease Trust 2022-2 A3 3.42% Due 6/20/2025	0.00	114.00	114.00
04/20/2023	Paydown	92348KAV5	30,000.00	Verizon Master Trust 2022-5 A1A 3.72% Due 7/20/2027	0.00	93.00	93.00
04/22/2023	Interest	46647PBK1	135,000.00	JP Morgan Chase & Co Callable Note Cont 4/22/2025 2.083% Due 4/22/2026	0.00	1,406.03	1,406.03

Exhibit G Cash Flow Report

As of December 31, 2022



Payment Date	Transaction Type	CUSIP	Quantity	Security Description	Principal Amount	Income	Total Amount
04/25/2023	Paydown	05601XAC3	100,000.00	BMW Vehicle Lease Trust 2022-1 A3 1.1% Due 3/25/2025	0.00	91.67	91.67
04/25/2023	Paydown	3137BWWD2	39,042.75	FHLMC K725 A2 3.002% Due 1/25/2024	0.00	97.67	97.67
04/25/2023	Paydown	3137FBBX3	100,000.00	FHLMC K068 A2 3.244% Due 8/25/2027	0.00	270.33	270.33
04/25/2023	Paydown	3137FARE0	86,337.37	FHLMC K727 A2 2.946% Due 7/25/2024	4,693.87	189.03	4,882.90
04/30/2023	Interest	9128283D0	280,000.00	US Treasury Note 2.25% Due 10/31/2024	0.00	3,150.00	3,150.00
04/30/2023	Interest	9128286R6	280,000.00	US Treasury Note 2.25% Due 4/30/2024	0.00	3,150.00	3,150.00
04/30/2023	Interest	713448CT3	170,000.00	Pepsico Inc. Callable Note Cont 1/30/2025 2.75% Due 4/30/2025	0.00	2,337.50	2,337.50
04/30/2023	Interest	91282CAT8	280,000.00	US Treasury Note 0.25% Due 10/31/2025	0.00	350.00	350.00
04/30/2023	Maturity	9128284L1	200,000.00	US Treasury Note 2.75% Due 4/30/2023	200,000.00	2,750.00	202,750.00
APR 2023					213,676.82	22,580.03	236,256.85
05/03/2023	Maturity	037833AK6	100,000.00	Apple Inc Note 2.4% Due 5/3/2023	100,000.00	1,200.00	101,200.00
05/05/2023	Maturity	313384FE4	250,000.00	FHLB Discount Note 4.5% Due 5/5/2023	245,156.25	4,843.75	250,000.00
05/07/2023	Interest	3135G06G3	280,000.00	FNMA Note 0.5% Due 11/7/2025	0.00	700.00	700.00
05/08/2023	Interest	14913Q3B3	180,000.00	Caterpillar Finl Service Note 2.15% Due 11/8/2024	0.00	1,935.00	1,935.00
05/08/2023	Interest	3130APQ81	100,000.00	FHLB Callable Note Mnthly 12/8/2021 1% Due 11/8/2024	0.00	500.00	500.00
05/10/2023	Interest	665859AW4	35,000.00	Northern Trust Company Callable Note Cont 4/10/2027 4% Due 5/10/2027	0.00	700.00	700.00
05/12/2023	Interest	023135BW5	140,000.00	Amazon.com Inc Note 0.45% Due 5/12/2024	0.00	315.00	315.00

Exhibit G Cash Flow Report

As of December 31, 2022



Payment Date	Transaction Type	CUSIP	Quantity	Security Description	Principal Amount	Income	Total Amount
05/15/2023	Interest	912828WE6	275,000.00	US Treasury Note 2.75% Due 11/15/2023	0.00	3,781.25	3,781.25
05/15/2023	Interest	91324PEC2	140,000.00	United Health Group Inc Callable Note Cont 4/15/2026 1.15% Due 5/15/2026	0.00	805.00	805.00
05/15/2023	Interest	912828U24	280,000.00	US Treasury Note 2% Due 11/15/2026	0.00	2,800.00	2,800.00
05/15/2023	Paydown	02589BAA8	100,000.00	American Express Credit Accoun 22-1 A 2.21% Due 3/15/2027	0.00	184.17	184.17
05/15/2023	Paydown	58769KAD6	55,000.00	Mercedes-Benz Auto Lease Trust 2021-B A3 0.4% Due 11/15/2024	4,230.00	12.69	4,242.69
05/15/2023	Paydown	89238FAD5	30,000.00	Toyota Auto Receivables OT 2022-B A3 2.93% Due 9/15/2026	0.00	73.25	73.25
05/15/2023	Paydown	05522RDD7	150,000.00	Bank of America Credit Card Tr 2021-A1 A1 0.44% Due 9/15/2026	0.00	55.00	55.00
05/15/2023	Paydown	47800AAC4	35,000.00	John Deere Owner Trust 2022-B A3 3.74% Due 2/16/2027	0.00	109.08	109.08
05/15/2023	Paydown	89238JAC9	100,000.00	Toyota Auto Receivables Trust 2021-D A3 0.71% Due 4/15/2026	4,517.28	59.17	4,576.45
05/16/2023	Paydown	362585AC5	125,000.00	GM Financial Securitized ART 2022-2 A3 3.1% Due 2/16/2027	0.00	322.91	322.91
05/16/2023	Paydown	362554AC1	45,000.00	GM Financial Securitized Term 2021-4 A3 0.68% Due 9/16/2026	0.00	25.50	25.50
05/18/2023	Interest	3133ENEJ5	560,000.00	FFCB Note 0.875% Due 11/18/2024	0.00	2,450.00	2,450.00
05/18/2023	Paydown	43815EAC8	100,000.00	Honda Auto Receivables 2021-3 A3 0.41% Due 11/18/2025	4,754.29	30.92	4,785.21
05/20/2023	Paydown	92348KAA1	125,000.00	Verizon Master Trust 2021-1 A 0.5% Due 5/20/2027	0.00	52.08	52.08
05/20/2023	Paydown	36266FAC3	40,000.00	GM Financial Auto Lease Trust 2022-2 A3 3.42% Due 6/20/2025	0.00	114.00	114.00
05/20/2023	Paydown	92348KAV5	30,000.00	Verizon Master Trust 2022-5 A1A 3.72% Due 7/20/2027	0.00	93.00	93.00

Exhibit G Cash Flow Report

As of December 31, 2022



Payment Date	Transaction Type	CUSIP	Quantity	Security Description	Principal Amount	Income	Total Amount
05/25/2023	Paydown	3137BWWD2	39,042.75	FHLMC K725 A2 3.002% Due 1/25/2024	0.00	97.67	97.67
05/25/2023	Paydown	3137FARE0	86,337.37	FHLMC K727 A2 2.946% Due 7/25/2024	4,709.42	177.50	4,886.92
05/25/2023	Paydown	3137FBBX3	100,000.00	FHLMC K068 A2 3.244% Due 8/25/2027	0.00	270.33	270.33
05/25/2023	Paydown	05601XAC3	100,000.00	BMW Vehicle Lease Trust 2022-1 A3 1.1% Due 3/25/2025	8,893.41	91.67	8,985.08
05/31/2023	Interest	912828ZT0	280,000.00	US Treasury Note 0.25% Due 5/31/2025	0.00	350.00	350.00
MAY 2023					372,260.65	22,148.94	394,409.59
06/01/2023	Interest	438516CB0	100,000.00	Honeywell Intl Callable Note Cont 5/1/2025 1.35% Due 6/1/2025	0.00	675.00	675.00
06/05/2023	Interest	3133EN3M0	250,000.00	FFCB Note 4.625% Due 12/5/2024	0.00	5,781.25	5,781.25
06/13/2023	Interest	06406RBF3	95,000.00	Bank of NY Mellon Corp Callable Note Cont 6/13/2024 3.43% Due 6/13/2025	0.00	1,629.25	1,629.25
06/14/2023	Interest	3130ATVC8	250,000.00	FHLB Note 4.875% Due 6/14/2024	0.00	7,346.35	7,346.35
06/14/2023	Maturity	313384GW3	250,000.00	FHLB Discount Note 4.67% Due 6/14/2023	243,676.04	6,323.96	250,000.00
06/15/2023	Interest	91282CBA8	210,000.00	US Treasury Note 0.125% Due 12/15/2023	0.00	131.25	131.25
06/15/2023	Paydown	89238FAD5	30,000.00	Toyota Auto Receivables OT 2022-B A3 2.93% Due 9/15/2026	0.00	73.25	73.25
06/15/2023	Paydown	02589BAA8	100,000.00	American Express Credit Accoun 22-1 A 2.21% Due 3/15/2027	0.00	184.17	184.17
06/15/2023	Paydown	05522RDD7	150,000.00	Bank of America Credit Card Tr 2021-A1 A1 0.44% Due 9/15/2026	0.00	55.00	55.00
06/15/2023	Paydown	47800AAC4	35,000.00	John Deere Owner Trust 2022-B A3 3.74% Due 2/16/2027	0.00	109.08	109.08
06/15/2023	Paydown	58769KAD6	55,000.00	Mercedes-Benz Auto Lease Trust 2021-B A3 0.4% Due 11/15/2024	4,230.39	11.28	4,241.67

Exhibit G Cash Flow Report

As of December 31, 2022



Payment Date	Transaction Type	CUSIP	Quantity	Security Description	Principal Amount	Income	Total Amount
06/15/2023	Paydown	89238JAC9	100,000.00	Toyota Auto Receivables Trust 2021-D A3 0.71% Due 4/15/2026	4,519.96	56.49	4,576.45
06/16/2023	Paydown	362554AC1	45,000.00	GM Financial Securitized Term 2021-4 A3 0.68% Due 9/16/2026	0.00	25.50	25.50
06/16/2023	Paydown	362585AC5	125,000.00	GM Financial Securitized ART 2022-2 A3 3.1% Due 2/16/2027	0.00	322.91	322.91
06/18/2023	Paydown	43815EAC8	100,000.00	Honda Auto Receivables 2021-3 A3 0.41% Due 11/18/2025	4,755.24	29.29	4,784.53
06/19/2023	Interest	06051GJD2	140,000.00	Bank of America Corp Callable Note Cont 6/19/2025 1.319% Due 6/19/2026	0.00	923.30	923.30
06/20/2023	Paydown	36266FAC3	40,000.00	GM Financial Auto Lease Trust 2022-2 A3 3.42% Due 6/20/2025	0.00	114.00	114.00
06/20/2023	Paydown	92348KAA1	125,000.00	Verizon Master Trust 2021-1 A 0.5% Due 5/20/2027	0.00	52.08	52.08
06/20/2023	Paydown	92348KAV5	30,000.00	Verizon Master Trust 2022-5 A1A 3.72% Due 7/20/2027	0.00	93.00	93.00
06/25/2023	Paydown	3137FBBX3	100,000.00	FHLMC K068 A2 3.244% Due 8/25/2027	0.00	270.33	270.33
06/25/2023	Paydown	05601XAC3	100,000.00	BMW Vehicle Lease Trust 2022-1 A3 1.1% Due 3/25/2025	8,932.40	83.51	9,015.91
06/25/2023	Paydown	3137BWWD2	39,042.75	FHLMC K725 A2 3.002% Due 1/25/2024	0.00	97.67	97.67
06/25/2023	Paydown	3137FARE0	86,337.37	FHLMC K727 A2 2.946% Due 7/25/2024	4,725.01	165.94	4,890.95
06/28/2023	Interest	3130ASDS5	95,000.00	FHLB Note 2.75% Due 6/28/2024	0.00	1,306.25	1,306.25
06/30/2023	Interest	912828YY0	280,000.00	US Treasury Note 1.75% Due 12/31/2024	0.00	2,450.00	2,450.00
06/30/2023	Interest	91282CDQ1	280,000.00	US Treasury Note 1.25% Due 12/31/2026	0.00	1,750.00	1,750.00
JUN 2023					270,839.04	30,060.11	300,899.15
07/08/2023	Interest	02665WDL2	100,000.00	American Honda Finance Note 1.2% Due 7/8/2025	0.00	600.00	600.00

Exhibit G Cash Flow Report

As of December 31, 2022



Payment Date	Transaction Type	CUSIP	Quantity	Security Description	Principal Amount	Income	Total Amount
07/12/2023	Interest	02665WCT6	80,000.00	American Honda Finance Note 3.55% Due 1/12/2024	0.00	1,420.00	1,420.00
07/15/2023	Interest	79466LAG9	140,000.00	Salesforce.com Inc Callable Note Cont 7/15/2022 0.625% Due 7/15/2024	0.00	437.50	437.50
07/15/2023	Interest	756109AS3	110,000.00	Realty Income Corp Callable Note Cont 10/15/2026 3% Due 1/15/2027	0.00	1,650.00	1,650.00
07/15/2023	Paydown	89238JAC9	100,000.00	Toyota Auto Receivables Trust 2021-D A3 0.71% Due 4/15/2026	4,522.63	53.82	4,576.45
07/15/2023	Paydown	05522RDD7	150,000.00	Bank of America Credit Card Tr 2021-A1 A1 0.44% Due 9/15/2026	0.00	55.00	55.00
07/15/2023	Paydown	47800AAC4	35,000.00	John Deere Owner Trust 2022-B A3 3.74% Due 2/16/2027	0.00	109.08	109.08
07/15/2023	Paydown	89238FAD5	30,000.00	Toyota Auto Receivables OT 2022-B A3 2.93% Due 9/15/2026	0.00	73.25	73.25
07/15/2023	Paydown	02589BAA8	100,000.00	American Express Credit Accoun 22-1 A 2.21% Due 3/15/2027	0.00	184.17	184.17
07/15/2023	Paydown	58769KAD6	55,000.00	Mercedes-Benz Auto Lease Trust 2021-B A3 0.4% Due 11/15/2024	4,230.77	9.87	4,240.64
07/16/2023	Paydown	362585AC5	125,000.00	GM Financial Securitized ART 2022-2 A3 3.1% Due 2/16/2027	0.00	322.91	322.91
07/16/2023	Paydown	362554AC1	45,000.00	GM Financial Securitized Term 2021-4 A3 0.68% Due 9/16/2026	2,137.86	25.50	2,163.36
07/17/2023	Interest	61747YET8	100,000.00	Morgan Stanley Callable Note Cont 7/17/2025 4.679% Due 7/17/2026	0.00	2,339.50	2,339.50
07/17/2023	Maturity	62479MUH4	280,000.00	MUFG Bank Ltd/NY Discount CP 5.08% Due 7/17/2023	270,596.36	9,403.64	280,000.00
07/18/2023	Paydown	43815EAC8	100,000.00	Honda Auto Receivables 2021-3 A3 0.41% Due 11/18/2025	4,756.19	27.67	4,783.86
07/20/2023	Paydown	92348KAA1	125,000.00	Verizon Master Trust 2021-1 A 0.5% Due 5/20/2027	0.00	52.08	52.08
07/20/2023	Paydown	36266FAC3	40,000.00	GM Financial Auto Lease Trust 2022-2 A3 3.42% Due 6/20/2025	0.00	114.00	114.00
07/20/2023	Paydown	92348KAV5	30,000.00	Verizon Master Trust 2022-5 A1A 3.72% Due 7/20/2027	0.00	93.00	93.00

Exhibit G Cash Flow Report

As of December 31, 2022



Payment Date	Transaction Type	CUSIP	Quantity	Security Description	Principal Amount	Income	Total Amount
07/25/2023	Paydown	3137BWWD2	39,042.75	FHLMC K725 A2 3.002% Due 1/25/2024	0.00	97.67	97.67
07/25/2023	Paydown	3137FBBX3	100,000.00	FHLMC K068 A2 3.244% Due 8/25/2027	0.00	270.33	270.33
07/25/2023	Paydown	05601XAC3	100,000.00	BMW Vehicle Lease Trust 2022-1 A3 1.1% Due 3/25/2025	8,971.54	75.33	9,046.87
07/25/2023	Paydown	3137FARE0	86,337.37	FHLMC K727 A2 2.946% Due 7/25/2024	4,740.65	154.34	4,894.99
07/26/2023	Interest	78016EZH3	170,000.00	Royal Bank of Canada Note 3.97% Due 7/26/2024	0.00	3,374.50	3,374.50
07/31/2023	Interest	91282CAB7	280,000.00	US Treasury Note 0.25% Due 7/31/2025	0.00	350.00	350.00
JUL 2023					299,956.00	21,293.16	321,249.16
08/05/2023	Interest	89788MAA0	100,000.00	Truist Financial Corp Callable Note Cont 07/03/2025 1.2% Due 8/5/2025	0.00	600.00	600.00
08/05/2023	Interest	06367WHH9	175,000.00	Bank of Montreal Note 3.3% Due 2/5/2024	0.00	2,887.50	2,887.50
08/11/2023	Maturity	89233HVB7	280,000.00	Toyota Motor Credit Discount CP 5.17% Due 8/11/2023	269,424.48	10,575.52	280,000.00
08/15/2023	Interest	9128282R0	150,000.00	US Treasury Note 2.25% Due 8/15/2027	0.00	1,687.50	1,687.50
08/15/2023	Interest	91282CBM2	225,000.00	US Treasury Note 0.125% Due 2/15/2024	0.00	140.63	140.63
08/15/2023	Interest	91282CCT6	280,000.00	US Treasury Note 0.375% Due 8/15/2024	0.00	525.00	525.00
08/15/2023	Paydown	05522RDD7	150,000.00	Bank of America Credit Card Tr 2021-A1 A1 0.44% Due 9/15/2026	0.00	55.00	55.00
08/15/2023	Paydown	47800AAC4	35,000.00	John Deere Owner Trust 2022-B A3 3.74% Due 2/16/2027	0.00	109.08	109.08
08/15/2023	Paydown	89238JAC9	100,000.00	Toyota Auto Receivables Trust 2021-D A3 0.71% Due 4/15/2026	4,525.31	51.14	4,576.45
08/15/2023	Paydown	02589BAA8	100,000.00	American Express Credit Accoun 22-1 A 2.21% Due 3/15/2027	0.00	184.17	184.17

Exhibit G Cash Flow Report

As of December 31, 2022



Payment Date	Transaction Type	CUSIP	Quantity	Security Description	Principal Amount	Income	Total Amount
08/15/2023	Paydown	58769KAD6	55,000.00	Mercedes-Benz Auto Lease Trust 2021-B A3 0.4% Due 11/15/2024	4,231.16	8.46	4,239.62
08/15/2023	Paydown	89238FAD5	30,000.00	Toyota Auto Receivables OT 2022-B A3 2.93% Due 9/15/2026	0.00	73.25	73.25
08/16/2023	Paydown	362554AC1	45,000.00	GM Financial Securitized Term 2021-4 A3 0.68% Due 9/16/2026	2,138.36	24.29	2,162.65
08/16/2023	Paydown	362585AC5	125,000.00	GM Financial Securitized ART 2022-2 A3 3.1% Due 2/16/2027	0.00	322.91	322.91
08/18/2023	Paydown	43815EAC8	100,000.00	Honda Auto Receivables 2021-3 A3 0.41% Due 11/18/2025	4,757.14	26.05	4,783.19
08/20/2023	Paydown	92348KAA1	125,000.00	Verizon Master Trust 2021-1 A 0.5% Due 5/20/2027	0.00	52.08	52.08
08/20/2023	Paydown	92348KAV5	30,000.00	Verizon Master Trust 2022-5 A1A 3.72% Due 7/20/2027	0.00	93.00	93.00
08/20/2023	Paydown	36266FAC3	40,000.00	GM Financial Auto Lease Trust 2022-2 A3 3.42% Due 6/20/2025	0.00	114.00	114.00
08/23/2023	Interest	037833BY5	75,000.00	Apple Inc Callable Note Cont 11/23/2025 3.25% Due 2/23/2026	0.00	1,218.75	1,218.75
08/25/2023	Paydown	3137FARE0	86,337.37	FHLMC K727 A2 2.946% Due 7/25/2024	4,756.35	142.70	4,899.05
08/25/2023	Paydown	05601XAC3	100,000.00	BMW Vehicle Lease Trust 2022-1 A3 1.1% Due 3/25/2025	9,010.87	67.10	9,077.97
08/25/2023	Paydown	3137FBBX3	100,000.00	FHLMC K068 A2 3.244% Due 8/25/2027	0.00	270.33	270.33
08/25/2023	Paydown	3137BWWD2	39,042.75	FHLMC K725 A2 3.002% Due 1/25/2024	0.00	97.67	97.67
08/31/2023	Interest	91282CCW9	280,000.00	US Treasury Note 0.75% Due 8/31/2026	0.00	1,050.00	1,050.00
08/31/2023	Maturity	91282CCU3	280,000.00	US Treasury Note 0.125% Due 8/31/2023	280,000.00	175.00	280,175.00
AUG 2023					578,843.67	20,551.13	599,394.80
09/01/2023	Interest	46647PAH9	40,000.00	JP Morgan Chase & Co Callable Note 2X 3/1/2024 3.22% Due 3/1/2025	0.00	644.00	644.00

Exhibit G Cash Flow Report

As of December 31, 2022



Payment Date	Transaction Type	CUSIP	Quantity	Security Description	Principal Amount	Income	Total Amount
09/08/2023	Interest	3130ATUQ8	250,000.00	FHLB Note 4.75% Due 3/8/2024	0.00	5,937.50	5,937.50
09/10/2023	Interest	24422EVU0	140,000.00	John Deere Capital Corp Note 0.625% Due 9/10/2024	0.00	437.50	437.50
09/11/2023	Interest	89114QCB2	175,000.00	Toronto Dominion Bank Note 3.25% Due 3/11/2024	0.00	2,843.75	2,843.75
09/13/2023	Interest	3130A2UW4	250,000.00	FHLB Note 2.875% Due 9/13/2024	0.00	3,593.75	3,593.75
09/13/2023	Interest	3133ENL40	250,000.00	FFCB Note 3.5% Due 9/13/2024	0.00	4,375.00	4,375.00
09/15/2023	Interest	91282CBR1	280,000.00	US Treasury Note 0.25% Due 3/15/2024	0.00	350.00	350.00
09/15/2023	Paydown	05522RDD7	150,000.00	Bank of America Credit Card Tr 2021-A1 A1 0.44% Due 9/15/2026	0.00	55.00	55.00
09/15/2023	Paydown	47800AAC4	35,000.00	John Deere Owner Trust 2022-B A3 3.74% Due 2/16/2027	0.00	109.08	109.08
09/15/2023	Paydown	89238JAC9	100,000.00	Toyota Auto Receivables Trust 2021-D A3 0.71% Due 4/15/2026	4,527.98	48.47	4,576.45
09/15/2023	Paydown	02589BAA8	100,000.00	American Express Credit Accoun 22-1 A 2.21% Due 3/15/2027	0.00	184.17	184.17
09/15/2023	Paydown	58769KAD6	55,000.00	Mercedes-Benz Auto Lease Trust 2021-B A3 0.4% Due 11/15/2024	4,231.55	7.05	4,238.60
09/15/2023	Paydown	89238FAD5	30,000.00	Toyota Auto Receivables OT 2022-B A3 2.93% Due 9/15/2026	0.00	73.25	73.25
09/16/2023	Paydown	362554AC1	45,000.00	GM Financial Securitized Term 2021-4 A3 0.68% Due 9/16/2026	2,138.86	23.08	2,161.94
09/16/2023	Paydown	362585AC5	125,000.00	GM Financial Securitized ART 2022-2 A3 3.1% Due 2/16/2027	0.00	322.91	322.91
09/18/2023	Interest	808513BN4	150,000.00	Charles Schwab Corp Callable Note Cont 2/18/2024 0.75% Due 3/18/2024	0.00	562.50	562.50
09/18/2023	Paydown	43815EAC8	100,000.00	Honda Auto Receivables 2021-3 A3 0.41% Due 11/18/2025	4,758.10	24.42	4,782.52
09/20/2023	Paydown	92348KAA1	125,000.00	Verizon Master Trust 2021-1 A 0.5% Due 5/20/2027	0.00	52.08	52.08

Exhibit G Cash Flow Report

As of December 31, 2022



Payment Date	Transaction Type	CUSIP	Quantity	Security Description	Principal Amount	Income	Total Amount
09/20/2023	Paydown	36266FAC3	40,000.00	GM Financial Auto Lease Trust 2022-2 A3 3.42% Due 6/20/2025	0.00	114.00	114.00
09/20/2023	Paydown	92348KAV5	30,000.00	Verizon Master Trust 2022-5 A1A 3.72% Due 7/20/2027	0.00	93.00	93.00
09/22/2023	Interest	89236TJZ9	65,000.00	Toyota Motor Credit Corp Note 3.05% Due 3/22/2027	0.00	991.25	991.25
09/25/2023	Paydown	3137FARE0	86,337.37	FHLMC K727 A2 2.946% Due 7/25/2024	4,772.09	131.03	4,903.12
09/25/2023	Paydown	3137FBBX3	100,000.00	FHLMC K068 A2 3.244% Due 8/25/2027	0.00	270.33	270.33
09/25/2023	Paydown	05601XAC3	100,000.00	BMW Vehicle Lease Trust 2022-1 A3 1.1% Due 3/25/2025	9,050.37	58.84	9,109.21
09/25/2023	Paydown	3137BWWD2	39,042.75	FHLMC K725 A2 3.002% Due 1/25/2024	0.00	97.67	97.67
09/30/2023	Interest	912828ZE3	210,000.00	US Treasury Note 0.625% Due 3/31/2027	0.00	656.25	656.25
09/30/2023	Maturity	9128285D8	275,000.00	US Treasury Note 2.875% Due 9/30/2023	275,000.00	3,953.13	278,953.13
SEP 2023					304,478.95	26,009.01	330,487.96
10/01/2023	Interest	74340XBK6	85,000.00	Prologis LP Callable Note Cont 7/1/2026 3.25% Due 10/1/2026	0.00	1,381.25	1,381.25
10/07/2023	Interest	69371RR73	175,000.00	Paccar Financial Corp Note 2.85% Due 4/7/2025	0.00	2,493.75	2,493.75
10/11/2023	Interest	24422EWM7	40,000.00	John Deere Capital Corp Note 4.55% Due 10/11/2024	0.00	910.00	910.00
10/13/2023	Interest	023135CE4	20,000.00	Amazon.com Inc Note 3% Due 4/13/2025	0.00	300.00	300.00
10/15/2023	Interest	437076CM2	70,000.00	Home Depot Callable Note Cont 3/15/2025 2.7% Due 4/15/2025	0.00	945.00	945.00
10/15/2023	Paydown	47800AAC4	35,000.00	John Deere Owner Trust 2022-B A3 3.74% Due 2/16/2027	0.00	109.08	109.08
10/15/2023	Paydown	58769KAD6	55,000.00	Mercedes-Benz Auto Lease Trust 2021-B A3 0.4% Due 11/15/2024	4,231.94	5.64	4,237.58

Exhibit G Cash Flow Report

As of December 31, 2022



Payment Date	Transaction Type	CUSIP	Quantity	Security Description	Principal Amount	Income	Total Amount
10/15/2023	Paydown	89238JAC9	100,000.00	Toyota Auto Receivables Trust 2021-D A3 0.71% Due 4/15/2026	4,530.66	45.79	4,576.45
10/15/2023	Paydown	02589BAA8	100,000.00	American Express Credit Accoun 22-1 A 2.21% Due 3/15/2027	0.00	184.17	184.17
10/15/2023	Paydown	05522RDD7	150,000.00	Bank of America Credit Card Tr 2021-A1 A1 0.44% Due 9/15/2026	0.00	55.00	55.00
10/15/2023	Paydown	89238FAD5	30,000.00	Toyota Auto Receivables OT 2022-B A3 2.93% Due 9/15/2026	0.00	73.25	73.25
10/16/2023	Maturity	3137EAEY1	280,000.00	FHLMC Note 0.125% Due 10/16/2023	280,000.00	175.00	280,175.00
10/16/2023	Paydown	362554AC1	45,000.00	GM Financial Securitized Term 2021-4 A3 0.68% Due 9/16/2026	2,139.36	21.86	2,161.22
10/16/2023	Paydown	362585AC5	125,000.00	GM Financial Securitized ART 2022-2 A3 3.1% Due 2/16/2027	0.00	322.91	322.91
10/17/2023	Interest	61747YEQ4	80,000.00	Morgan Stanley Callable Note S/A 4/17/2024 3.62% Due 4/17/2025	0.00	1,448.00	1,448.00
10/18/2023	Paydown	43815EAC8	100,000.00	Honda Auto Receivables 2021-3 A3 0.41% Due 11/18/2025	4,759.05	22.79	4,781.84
10/20/2023	Paydown	92348KAA1	125,000.00	Verizon Master Trust 2021-1 A 0.5% Due 5/20/2027	0.00	52.08	52.08
10/20/2023	Paydown	92348KAV5	30,000.00	Verizon Master Trust 2022-5 A1A 3.72% Due 7/20/2027	0.00	93.00	93.00
10/20/2023	Paydown	36266FAC3	40,000.00	GM Financial Auto Lease Trust 2022-2 A3 3.42% Due 6/20/2025	0.00	114.00	114.00
10/22/2023	Interest	46647PBK1	135,000.00	JP Morgan Chase & Co Callable Note Cont 4/22/2025 2.083% Due 4/22/2026	0.00	1,406.03	1,406.03
10/25/2023	Paydown	3137BWWD2	39,042.75	FHLMC K725 A2 3.002% Due 1/25/2024	9,710.72	97.67	9,808.39
10/25/2023	Paydown	3137FARE0	86,337.37	FHLMC K727 A2 2.946% Due 7/25/2024	4,787.90	119.31	4,907.21
10/25/2023	Paydown	3137FBBX3	100,000.00	FHLMC K068 A2 3.244% Due 8/25/2027	0.00	270.33	270.33
10/25/2023	Paydown	05601XAC3	100,000.00	BMW Vehicle Lease Trust 2022-1 A3 1.1% Due 3/25/2025	9,090.04	50.55	9,140.59

Exhibit G Cash Flow Report

As of December 31, 2022



Payment Date	Transaction Type	CUSIP	Quantity	Security Description	Principal Amount	Income	Total Amount
10/30/2023	Interest	713448CT3	170,000.00	Pepsico Inc. Callable Note Cont 1/30/2025 2.75% Due 4/30/2025	0.00	2,337.50	2,337.50
10/31/2023	Interest	91282CAT8	280,000.00	US Treasury Note 0.25% Due 10/31/2025	0.00	350.00	350.00
10/31/2023	Interest	9128283D0	280,000.00	US Treasury Note 2.25% Due 10/31/2024	0.00	3,150.00	3,150.00
10/31/2023	Interest	9128286R6	280,000.00	US Treasury Note 2.25% Due 4/30/2024	0.00	3,150.00	3,150.00
OCT 2023					319,249.67	19,683.96	338,933.63
11/07/2023	Interest	3135G06G3	280,000.00	FNMA Note 0.5% Due 11/7/2025	0.00	700.00	700.00
11/08/2023	Interest	14913Q3B3	180,000.00	Caterpillar Finl Service Note 2.15% Due 11/8/2024	0.00	1,935.00	1,935.00
11/08/2023	Interest	3130APQ81	100,000.00	FHLB Callable Note Mnthly 12/8/2021 1% Due 11/8/2024	0.00	500.00	500.00
11/10/2023	Interest	665859AW4	35,000.00	Northern Trust Company Callable Note Cont 4/10/2027 4% Due 5/10/2027	0.00	700.00	700.00
11/12/2023	Interest	023135BW5	140,000.00	Amazon.com Inc Note 0.45% Due 5/12/2024	0.00	315.00	315.00
11/15/2023	Interest	91324PEC2	140,000.00	United Health Group Inc Callable Note Cont 4/15/2026 1.15% Due 5/15/2026	0.00	805.00	805.00
11/15/2023	Interest	912828U24	280,000.00	US Treasury Note 2% Due 11/15/2026	0.00	2,800.00	2,800.00
11/15/2023	Maturity	912828WE6	275,000.00	US Treasury Note 2.75% Due 11/15/2023	275,000.00	3,781.25	278,781.25
11/15/2023	Paydown	58769KAD6	55,000.00	Mercedes-Benz Auto Lease Trust 2021-B A3 0.4% Due 11/15/2024	4,232.32	4.23	4,236.55
11/15/2023	Paydown	89238FAD5	30,000.00	Toyota Auto Receivables OT 2022-B A3 2.93% Due 9/15/2026	1,400.24	73.25	1,473.49
11/15/2023	Paydown	02589BAA8	100,000.00	American Express Credit Accoun 22-1 A 2.21% Due 3/15/2027	0.00	184.17	184.17

Exhibit G Cash Flow Report

As of December 31, 2022



Payment Date	Transaction Type	CUSIP	Quantity	Security Description	Principal Amount	Income	Total Amount
11/15/2023	Paydown	05522RDD7	150,000.00	Bank of America Credit Card Tr 2021-A1 A1 0.44% Due 9/15/2026	0.00	55.00	55.00
11/15/2023	Paydown	47800AAC4	35,000.00	John Deere Owner Trust 2022-B A3 3.74% Due 2/16/2027	0.00	109.08	109.08
11/15/2023	Paydown	89238JAC9	100,000.00	Toyota Auto Receivables Trust 2021-D A3 0.71% Due 4/15/2026	4,533.34	43.11	4,576.45
11/16/2023	Paydown	362554AC1	45,000.00	GM Financial Securitized Term 2021-4 A3 0.68% Due 9/16/2026	2,139.86	20.65	2,160.51
11/16/2023	Paydown	362585AC5	125,000.00	GM Financial Securitized ART 2022-2 A3 3.1% Due 2/16/2027	0.00	322.91	322.91
11/18/2023	Interest	3133ENEJ5	560,000.00	FFCB Note 0.875% Due 11/18/2024	0.00	2,450.00	2,450.00
11/18/2023	Paydown	43815EAC8	100,000.00	Honda Auto Receivables 2021-3 A3 0.41% Due 11/18/2025	4,759.99	21.17	4,781.16
11/20/2023	Paydown	92348KAA1	125,000.00	Verizon Master Trust 2021-1 A 0.5% Due 5/20/2027	0.00	52.08	52.08
11/20/2023	Paydown	36266FAC3	40,000.00	GM Financial Auto Lease Trust 2022-2 A3 3.42% Due 6/20/2025	0.00	114.00	114.00
11/20/2023	Paydown	92348KAV5	30,000.00	Verizon Master Trust 2022-5 A1A 3.72% Due 7/20/2027	0.00	93.00	93.00
11/25/2023	Paydown	3137FBBX3	100,000.00	FHLMC K068 A2 3.244% Due 8/25/2027	0.00	270.33	270.33
11/25/2023	Paydown	05601XAC3	100,000.00	BMW Vehicle Lease Trust 2022-1 A3 1.1% Due 3/25/2025	9,129.89	42.21	9,172.10
11/25/2023	Paydown	3137BWWD2	39,042.75	FHLMC K725 A2 3.002% Due 1/25/2024	9,743.96	73.38	9,817.34
11/25/2023	Paydown	3137FARE0	86,337.37	FHLMC K727 A2 2.946% Due 7/25/2024	4,803.74	107.56	4,911.30
11/30/2023	Interest	912828ZT0	280,000.00	US Treasury Note 0.25% Due 5/31/2025	0.00	350.00	350.00
NOV 2023					315,743.34	15,922.38	331,665.72
12/01/2023	Interest	438516CB0	100,000.00	Honeywell Intl Callable Note Cont 5/1/2025 1.35% Due 6/1/2025	0.00	675.00	675.00

Exhibit G Cash Flow Report

As of December 31, 2022



Payment Date	Transaction Type	CUSIP	Quantity	Security Description	Principal Amount	Income	Total Amount
12/05/2023	Interest	3133EN3M0	250,000.00	FFCB Note 4.625% Due 12/5/2024	0.00	5,781.25	5,781.25
12/13/2023	Interest	06406RBF3	95,000.00	Bank of NY Mellon Corp Callable Note Cont 6/13/2024 3.43% Due 6/13/2025	0.00	1,629.25	1,629.25
12/14/2023	Interest	3130ATVC8	250,000.00	FHLB Note 4.875% Due 6/14/2024	0.00	6,093.75	6,093.75
12/15/2023	Maturity	91282CBA8	210,000.00	US Treasury Note 0.125% Due 12/15/2023	210,000.00	131.25	210,131.25
12/15/2023	Paydown	05522RDD7	150,000.00	Bank of America Credit Card Tr 2021-A1 A1 0.44% Due 9/15/2026	0.00	55.00	55.00
12/15/2023	Paydown	47800AAC4	35,000.00	John Deere Owner Trust 2022-B A3 3.74% Due 2/16/2027	0.00	109.08	109.08
12/15/2023	Paydown	89238JAC9	100,000.00	Toyota Auto Receivables Trust 2021-D A3 0.71% Due 4/15/2026	4,536.03	40.42	4,576.45
12/15/2023	Paydown	02589BAA8	100,000.00	American Express Credit Accoun 22-1 A 2.21% Due 3/15/2027	0.00	184.17	184.17
12/15/2023	Paydown	89238FAD5	30,000.00	Toyota Auto Receivables OT 2022-B A3 2.93% Due 9/15/2026	1,403.04	69.83	1,472.87
12/15/2023	Paydown	58769KAD6	55,000.00	Mercedes-Benz Auto Lease Trust 2021-B A3 0.4% Due 11/15/2024	4,232.71	2.82	4,235.53
12/16/2023	Paydown	362585AC5	125,000.00	GM Financial Securitized ART 2022-2 A3 3.1% Due 2/16/2027	5,667.42	322.91	5,990.33
12/16/2023	Paydown	362554AC1	45,000.00	GM Financial Securitized Term 2021-4 A3 0.68% Due 9/16/2026	2,140.36	19.44	2,159.80
12/18/2023	Paydown	43815EAC8	100,000.00	Honda Auto Receivables 2021-3 A3 0.41% Due 11/18/2025	4,760.95	19.54	4,780.49
12/19/2023	Interest	06051GJD2	140,000.00	Bank of America Corp Callable Note Cont 6/19/2025 1.319% Due 6/19/2026	0.00	923.30	923.30
12/20/2023	Paydown	92348KAV5	30,000.00	Verizon Master Trust 2022-5 A1A 3.72% Due 7/20/2027	0.00	93.00	93.00
12/20/2023	Paydown	36266FAC3	40,000.00	GM Financial Auto Lease Trust 2022-2 A3 3.42% Due 6/20/2025	0.00	114.00	114.00


Exhibit G Cash Flow Report

As of December 31, 2022



Payment Date	Transaction Type	CUSIP	Quantity	Security Description	Principal Amount	Income	Total Amount
12/20/2023	Paydown	92348KAA1	125,000.00	Verizon Master Trust 2021-1 A 0.5% Due 5/20/2027	0.00	52.08	52.08
12/25/2023	Paydown	05601XAC3	100,000.00	BMW Vehicle Lease Trust 2022-1 A3 1.1% Due 3/25/2025	9,169.91	33.84	9,203.75
12/25/2023	Paydown	3137BWWD2	39,042.75	FHLMC K725 A2 3.002% Due 1/25/2024	9,777.31	49.00	9,826.31
12/25/2023	Paydown	3137FBBX3	100,000.00	FHLMC K068 A2 3.244% Due 8/25/2027	0.00	270.33	270.33
12/25/2023	Paydown	3137FARE0	86,337.37	FHLMC K727 A2 2.946% Due 7/25/2024	4,819.65	95.76	4,915.41
12/28/2023	Interest	3130ASDS5	95,000.00	FHLB Note 2.75% Due 6/28/2024	0.00	1,306.25	1,306.25
12/31/2023	Interest	912828YY0	280,000.00	US Treasury Note 1.75% Due 12/31/2024	0.00	2,450.00	2,450.00
12/31/2023	Interest	91282CDQ1	280,000.00	US Treasury Note 1.25% Due 12/31/2026	0.00	1,750.00	1,750.00
DEC 2023					256,507.38	22,271.27	278,778.65
TOTAL					4,104,517.08	251,403.78	4,355,920.86

Exhibit G Important Disclosures





Chandler Asset Management, Inc. ("Chandler") is an SEC registered investment adviser. For additional information about our firm, please see our current disclosures (Form ADV). To obtain a copy of our current disclosures, you may contact your client service representative by calling the number on the front of this statement or you may visit our website at www.chandlerasset.com.

Information contained in this monthly statement is confidential and is provided for informational purposes only and should not be construed as specific investment or legal advice. The information contained herein was obtained from sources believed to be reliable as of the date of this statement, but may become outdated or superseded at any time without notice.

Custody: Your qualified custodian bank maintains control of all assets reflected in this statement and we urge you to compare this statement to the one you receive from your qualified custodian. Chandler does not have any authority to withdraw or deposit funds from/to the custodian account.

Valuation: Prices are provided by IDC, an independent pricing source. In the event IDC does not provide a price or if the price provided is not reflective of fair market value, Chandler will obtain pricing from an alternative approved third party pricing source in accordance with our written valuation policy and procedures. Our valuation procedures are also disclosed in Item 5 of our Form ADV Part 2A.

Performance: Performance results are presented gross-of-advisory fees and represent the client's Total Return. The deduction of advisory fees lowers performance results. These results include the reinvestment of dividends and other earnings. Past performance may not be indicative of future results. Therefore, clients should not assume that future performance of any specific investment or investment strategy will be profitable or equal to past performance levels. All investment strategies have the potential for profit or loss. Economic factors, market conditions or changes in investment strategies, contributions or withdrawals may materially alter the performance and results of your portfolio.

Source ice Data Indices, LLC ("ICE"), used with permission. ICE PERMITS USE OF THE ICE INDICES AND RELATED DATA ON AN "AS IS" BASIS; ICE, ITS AFFILIATES AND THEIR RESPECTIVE THIRD PARTY SUPPLIERS DISCLAIM ANY AND ALL WARRANTIES AND REPRESENTATIONS, EXPRESS AND/OR IMPLIED, INCLUDING ANY WARRANTIES OF MERCHANTABILITY OR FITNESS FOR A PARTICULAR PURPOSE OR USE, INCLUDING THE INDICES, INDEX DATA AND ANY DATA INCLUDED IN, RELATED TO, OR DERIVED THEREFROM. NEITHER ICE DATA, ITS AFFILIATES OR THEIR RESPECTIVE THIRD PARTY PROVIDERS GUARANTEE THE QUALITY, ADEQUACY, ACCURACY, TIMELINESS OR COMPLETENESS OF THE INDICES OR THE INDEX DATA OR ANY COMPONENT THEREOF, AND THE INDICES AND INDEX DATA AND ALL COMPONENTS THEREOF ARE PROVIDED ON AN "AS IS" BASIS AND LICENSEE'S USE IS AT LICENSEE'S OWN RISK. ICE DATA, ITS AFFILIATES AND THEIR RESPECTIVE THIRD PARTY DO NOT SPONSOR, ENDORSE, OR RECOMMEND CHANDLER, OR ANY OF ITS PRODUCTS OR SERVICES.

Index returns assume reinvestment of all distributions. Historical performance results for investment indexes generally do not reflect the deduction of transaction and/or custodial charges or the deduction of an investment management fee, the incurrence of which would have the effect of decreasing historical performance results. It is not possible to invest directly in an index.

Ratings: Ratings information have been provided by Moody's, S&P and Fitch through data feeds we believe to be reliable as of the date of this statement, however we cannot guarantee its accuracy.

Security level ratings for U.S. Agency issued mortgage-backed securities ("MBS") reflect the issuer rating because the securities themselves are not rated. The issuing U.S. Agency guarantees the full and timely payment of both principal and interest and carries a AA+/Aaa/AAA by S&P, Moody's and Fitch respectively.

Exhibit G **Benchmark Index & Disclosures**



Santa Clara Valley Open Space Authority		Benchmark Index & Disclosures				
Account #10709						
Benchmark Index	Disclosure					
ICE BofA 1-3 Yr US Treasury Index	The ICE BofA 1-3 Year US Treasury Index tracks the performance of US dollar-denominated sovereign debt publicly issued by the US government in its domestic market. Qualifying securities must have at least one year remaining term to final maturity and less than three years remaining term to final maturity, a fixed coupon schedule, and a minimum amount outstanding of \$1 billion. Qualifying securities must have at least a minimum amount outstanding of \$1 billion. Qualifying securities must have at least a minimum amount outstanding of \$1 billion. Qualifying securities must have at least 18 months to final maturity at the time of issuance.					
Index agency debt issue S&P and Fitch). Q final maturity, at		5 Year US Treasury & Agency Index tracks the performance of US dollar denominated US Trued in the US domestic market. Qualifying securities must have an investment grade rating Qualifying securities must have at least one year remaining term to final maturity and less to t least 18 months to maturity at time of issuance, a fixed coupon schedule, and a minimum nd \$250 million for agencies.	(based on an average of Moody's, than five years remaining term to			